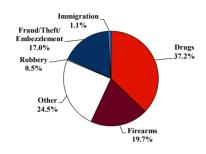
District at a Glance

Northern District of Mississippi

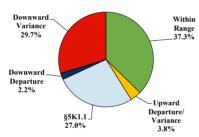
Fiscal Year 2019



Type of Crime

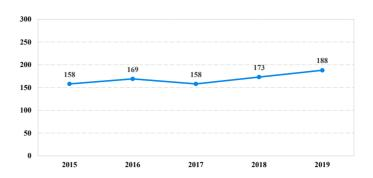


Sentence Imposed Relative to the Guideline Range



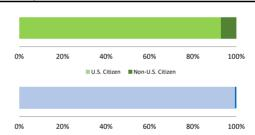
SENTENCING INFORMATION BY TYPE OF CRIME

Number of Federal Offenders Over Time



Race and Gender 100 95 90 80 70 60 50 46 40 30 20 11 11 10 0 White Black Hispanic Other

Citizenship, Guilty Pleas, and Trials



	TOTAL 188		Drug Trafficking 68	Firearms 37	Fraud/Theft /Embezzle 32	■ Plea ■ Iriai		Money	
_		Immigration 2				Robbery 1	Child Porn 6	Laundering 4	All Other 38
Mean Sentence (months)	38		52	36	16		75	64	26
Median Sentence (months)	24		36	30	18		73	50	19
IMPRISONMENT									
Total Receiving Imprisonment	160	2	60	33	24	1	6	2	32
Prison Only	153	2	59	33	23	1	6	2	27
Up to 12 Months	21	0	5	4	5	0	0	0	7
13 to 60 Months	95	2	32	23	18	0	3	0	17
61 to 120 Months	27	0	15	5	0	1	3	1	2
Over 120 Months	10	0	7	1	0	0	0	1	1
Prison and Alternatives	7	0	1	0	1	0	0	0	5
PROBATION									
Total Receiving Probation	28	0	8	4	8	0	0	2	6
Probation Only	26	0	8	3	7	0	0	2	6
Probation and Alternatives	2	0	0	1	1	0	0	0	0
FINE ONLY	0	0	0	0	0	0	0	0	0

Cases with indeterminable sentence terms are excluded from the calculation of the Mean Sentence or Median Sentence category. Sentences greater than 470 months and probation were included in the sentence average computations as 470 months and zero months, respectively. Cases in the Total Receiving Imprisonment, Total Receiving Probation, and Fine Only categories total 100 percent of all cases. Cases missing information required for a specific analysis were excluded from that analysis. Descriptions of variables used in this analysis are provided in Appendix A.