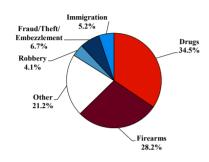
District at a Glance

Western District of Missouri

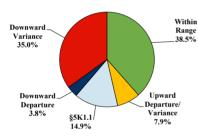
Fiscal Year 2019



Type of Crime

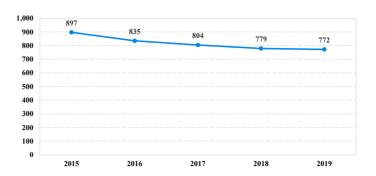


Sentence Imposed Relative to the Guideline Range



SENTENCING INFORMATION BY TYPE OF CRIME

Number of Federal Offenders Over Time



Citizenship, Guilty Pleas, and Trials



			Drug		Fraud/Theft	■ Plea ■ Trial		Money	
_	TOTAL	Immigration	Trafficking	Firearms	/Embezzle	Robbery	Child Porn	Laundering	All Other
	772	40	266	218	52	32	46	34	84
Mean Sentence (months)	85	16	104	66	15	123	113	118	109
Median Sentence (months)	60	12	90	54	12	96	94	96	43
IMPRISONMENT									
Total Receiving Imprisonment	715	40	244	212	33	32	45	34	75
Prison Only	712	40	243	211	32	32	45	34	75
Up to 12 Months	41	19	6	3	6	0	0	0	7
13 to 60 Months	285	20	60	124	25	10	6	10	30
61 to 120 Months	227	1	96	66	1	12	26	15	10
Over 120 Months	159	0	81	18	0	10	13	9	28
Prison and Alternatives	3	0	1	1	1	0	0	0	0
PROBATION									
Total Receiving Probation	57	0	22	6	19	0	1	0	9
Probation Only	42	0	18	4	13	0	1	0	6
Probation and Alternatives	15	0	4	2	6	0	0	0	3
FINE ONLY	0	0	0	0	0	0	0	0	0

Cases with indeterminable sentence terms are excluded from the calculation of the Mean Sentence or Median Sentence category. Sentences greater than 470 months and probation were included in the sentence average computations as 470 months and zero months, respectively. Cases in the Total Receiving Imprisonment, Total Receiving Probation, and Fine Only categories total 100 percent of all cases. Cases missing information required for a specific analysis were excluded from that analysis. Descriptions of variables used in this analysis are provided in Appendix A.