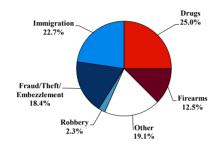
District at a Glance

Western District of Michigan

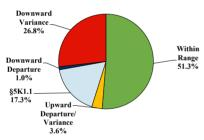
Fiscal Year 2019



Type of Crime

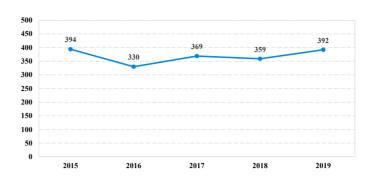


Sentence Imposed Relative to the Guideline Range

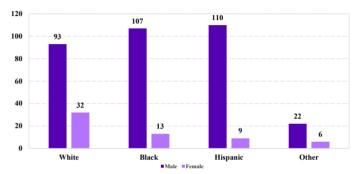


SENTENCING INFORMATION BY TYPE OF CRIME

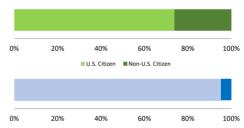
Number of Federal Offenders Over Time



Race and Gender



Citizenship, Guilty Pleas, and Trials



SENTENCING INFORMATION	ND1 1111	E OF CRIME	Drug		Fraud/Theft	■ Plea ■ Trial		Money	
_	TOTAL	Immigration		Firearms	/Embezzle	Robbery	Child Porn	Laundering	All Other
	392	89	97	49	72	9	8	1	67
Mean Sentence (months)	59	7	105	66	23	90	176		78
Median Sentence (months)	27	3	84	60	15	84	162		24
IMPRISONMENT									
Total Receiving Imprisonment	350	87	96	47	56	9	8	1	46
Prison Only	341	87	96	45	53	9	6	1	44
Up to 12 Months	88	69	0	2	12	0	0	1	4
13 to 60 Months	136	18	33	22	36	3	1	0	23
61 to 120 Months	70	0	39	18	3	3	1	0	6
Over 120 Months	47	0	24	3	2	3	4	0	11
Prison and Alternatives	9	0	0	2	3	0	2	0	2
PROBATION									
Total Receiving Probation	41	2	1	2	15	0	0	0	21
Probation Only	27	2	0	1	12	0	0	0	12
Probation and Alternatives	14	0	1	1	3	0	0	0	9
FINE ONLY	1	0	0	0	1	0	0	0	0

Cases with indeterminable sentence terms are excluded from the calculation of the Mean Sentence or Median Sentence category. Sentences greater than 470 months and probation were included in the sentence average computations as 470 months and zero months, respectively. Cases in the Total Receiving Imprisonment, Total Receiving Probation, and Fine Only categories total 100 percent of all cases. Cases missing information required for a specific analysis were excluded from that analysis. Descriptions of variables used in this analysis are provided in Appendix A.