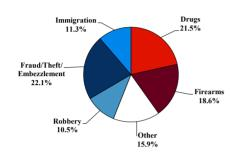
District at a Glance

Northern District of Illinois

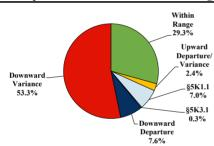
Fiscal Year 2019



Type of Crime

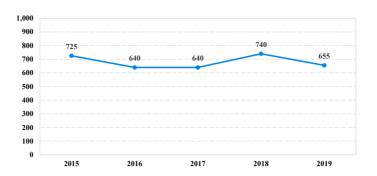


Sentence Imposed Relative to the Guideline Range



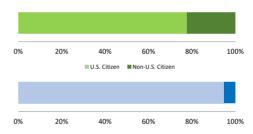
SENTENCING INFORMATION BY TYPE OF CRIME

Number of Federal Offenders Over Time



250 200 150 118 100 50 White Black Hispanic Other

Citizenship, Guilty Pleas, and Trials



		2 01 0111112	Drug		Fraud/Theft	■ Plea ■ Trial		Money	
_	TOTAL 655	Immigration 74	Trafficking 140	Firearms 122	/Embezzle 145	Robbery 69	Child Porn 10	Laundering 13	All Other 82
Mean Sentence (months)	52	18	73	45	23	74	132	79	76
Median Sentence (months)	36	12	60	39	12	60	144	60	18
IMPRISONMENT									
Total Receiving Imprisonment	595	74	138	120	117	68	10	11	57
Prison Only	579	74	137	118	107	66	10	11	56
Up to 12 Months	88	36	5	6	28	1	0	2	10
13 to 60 Months	316	35	72	82	69	32	2	3	21
61 to 120 Months	117	3	43	28	10	22	3	1	7
Over 120 Months	58	0	17	2	0	11	5	5	18
Prison and Alternatives	16	0	1	2	10	2	0	0	1
PROBATION									
Total Receiving Probation	60	0	2	2	28	1	0	2	25
Probation Only	50	0	2	2	23	1	0	2	20
Probation and Alternatives	10	0	0	0	5	0	0	0	5
FINE ONLY	0	0	0	0	0	0	0	0	0

Cases with indeterminable sentence terms are excluded from the calculation of the Mean Sentence or Median Sentence category. Sentences greater than 470 months and probation were included in the sentence average computations as 470 months and zero months, respectively. Cases in the Total Receiving Imprisonment, Total Receiving Probation, and Fine Only categories total 100 percent of all cases. Cases missing information required for a specific analysis were excluded from that analysis. Descriptions of variables used in this analysis are provided in Appendix A.