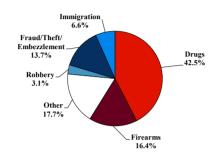
# District at a Glance

# **Central District of Illinois**

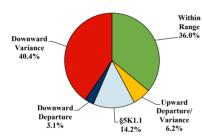
## Fiscal Year 2019



Type of Crime

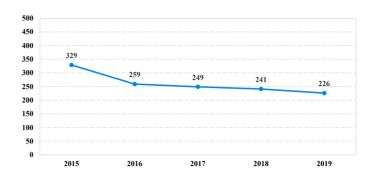


### Sentence Imposed Relative to the Guideline Range



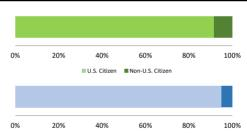
### SENTENCING INFORMATION BY TYPE OF CRIME

### **Number of Federal Offenders Over Time**



# Race and Gender 90 85 80 70 60 50 40 30 28 18 10 0 White Black Hispanic Other

### Citizenship, Guilty Pleas, and Trials



			Drug	Drug	Fraud/Theft	■ Plea ■ Trial		Money	
_	TOTAL	Immigration		Firearms	/Embezzle	Robbery	Child Porn	Laundering	All Other
	226	15	95	37	31	7	13	0	28
Mean Sentence (months)	90	10	117	81	41	98	107		100
Median Sentence (months)	70	6	108	71	18	108	120		18
IMPRISONMENT									
<b>Total Receiving Imprisonment</b>	216	15	95	37	26	7	13	0	23
Prison Only	210	15	95	37	21	7	13	0	22
Up to 12 Months	24	12	1	3	4	0	0	0	4
13 to 60 Months	66	3	21	14	13	2	3	0	10
61 to 120 Months	63	0	39	13	2	4	5	0	0
Over 120 Months	57	0	34	7	2	1	5	0	8
Prison and Alternatives	6	0	0	0	5	0	0	0	1
PROBATION									
<b>Total Receiving Probation</b>	9	0	0	0	5	0	0	0	4
Probation Only	4	0	0	0	2	0	0	0	2
Probation and Alternatives	5	0	0	0	3	0	0	0	2
FINE ONLY	1	0	0	0	0	0	0	0	1

Cases with indeterminable sentence terms are excluded from the calculation of the Mean Sentence or Median Sentence category. Sentences greater than 470 months and probation were included in the sentence average computations as 470 months and zero months, respectively. Cases in the Total Receiving Imprisonment, Total Receiving Probation, and Fine Only categories total 100 percent of all cases. Cases missing information required for a specific analysis were excluded from that analysis. Descriptions of variables used in this analysis are provided in Appendix A.