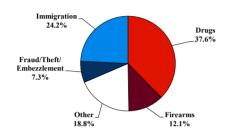
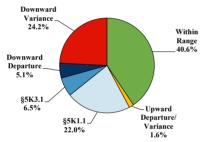
District at a Glance District of Idaho Fiscal Year 2019





Sentence Imposed Relative to the Guideline Range

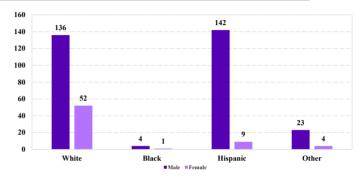


SENTENCING INFORMATION BY TYPE OF CRIME

Number of Federal Offenders Over Time



Race and Gender



Citizenship, Guilty Pleas, and Trials



SENTENCING INFORMATION	NDI III	E OF CRIVIE	Drug		Fraud/Theft	Plea Trial		Money	
	TOTAL 372	Immigration 90		Firearms 45	/Embezzle 27	Robbery 0	Child Porn 15	·	All Other 56
Mean Sentence (months)	49	5	77	38	23		120		54
Median Sentence (months)	27	3	54	32	18		84		21
IMPRISONMENT									
Total Receiving Imprisonment	344	90	133	40	21	0	15	0	45
Prison Only	337	90	129	40	20	0	15	0	43
Up to 12 Months	97	79	6	4	3	0	0	0	5
13 to 60 Months	151	11	63	29	16	0	3	0	29
61 to 120 Months	51	0	35	6	1	0	6	0	3
Over 120 Months	38	0	25	1	0	0	6	0	6
Prison and Alternatives	7	0	4	0	1	0	0	0	2
PROBATION									
Total Receiving Probation	27	0	6	5	5	0	0	0	11
Probation Only	14	0	2	1	4	0	0	0	7
Probation and Alternatives	13	0	4	4	1	0	0	0	4
FINE ONLY	1	0	0	0	1	0	0	0	0

Cases with indeterminable sentence terms are excluded from the calculation of the Mean Sentence or Median Sentence category. Sentences greater than 470 months and probation were included in the sentence average computations as 470 months and zero months, respectively. Cases in the Total Receiving Imprisonment, Total Receiving Probation, and Fine Only categories total 100 percent of all cases. Cases missing information required for a specific analysis were excluded from that analysis. Descriptions of variables used in this analysis are provided in Appendix A.

SOURCE: U.S. Sentencing Commission, 2015 - 2019 Datafiles, USSCFY15 - USSCFY19.