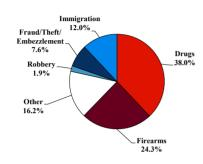
District at a Glance

Southern District of Georgia

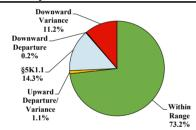
Fiscal Year 2019



Type of Crime

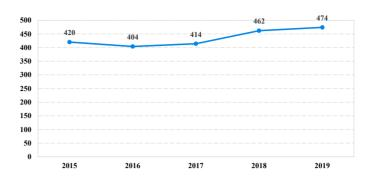


Sentence Imposed Relative to the Guideline Range

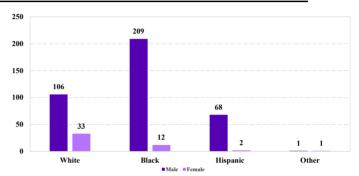


SENTENCING INFORMATION BY TYPE OF CRIME

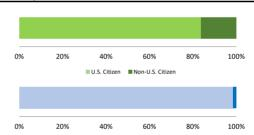
Number of Federal Offenders Over Time



Race and Gender



Citizenship, Guilty Pleas, and Trials



SENTENCING INFORMATION	N BY TYPE OF CRIME Drug				Fraud/Theft	■ Plea ■ Trial		Money	
_	TOTAL	Immigration		Firearms	/Embezzle	Robbery	Child Porn	•	All Other
	474	57	177	115	36	9	7	6	67
Mean Sentence (months)	56	6	85	63	25	126	83	43	14
Median Sentence (months)	37	4	72	48	17	124	92	39	1
IMPRISONMENT									
Total Receiving Imprisonment	431	57	172	114	30	9	7	6	36
Prison Only	430	57	172	114	29	9	7	6	36
Up to 12 Months	86	53	5	1	8	0	0	0	19
13 to 60 Months	179	4	61	72	19	3	2	5	13
61 to 120 Months	105	0	64	31	0	1	5	1	3
Over 120 Months	60	0	42	10	2	5	0	0	1
Prison and Alternatives	1	0	0	0	1	0	0	0	0
PROBATION									
Total Receiving Probation	37	0	5	1	6	0	0	0	25
Probation Only	28	0	3	1	4	0	0	0	20
Probation and Alternatives	9	0	2	0	2	0	0	0	5
FINE ONLY	6	0	0	0	0	0	0	0	6

Cases with indeterminable sentence terms are excluded from the calculation of the Mean Sentence or Median Sentence category. Sentences greater than 470 months and probation were included in the sentence average computations as 470 months and zero months, respectively. Cases in the Total Receiving Imprisonment, Total Receiving Probation, and Fine Only categories total 100 percent of all cases. Cases missing information required for a specific analysis were excluded from that analysis. Descriptions of variables used in this analysis are provided in Appendix A.