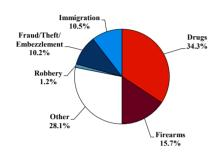
District at a Glance

Middle District of Georgia

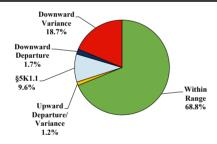
Fiscal Year 2019



Type of Crime

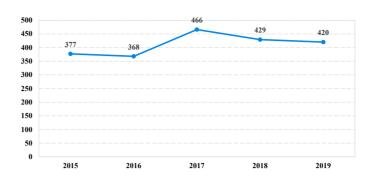


Sentence Imposed Relative to the Guideline Range

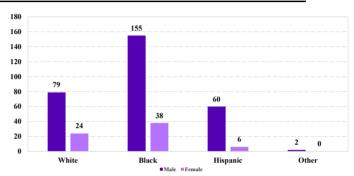


SENTENCING INFORMATION BY TYPE OF CRIME

Number of Federal Offenders Over Time



Race and Gender



Citizenship, Guilty Pleas, and Trials



SENTENCING INFORMATIO	\ D 1 1111	E OF CIGINE	Drug		Fraud/Theft	■ Plea ■ Trial		Money	
_	TOTAL 420	Immigration 44	Trafficking 141	Firearms 66	/Embezzle	Robbery 5	Child Porn 10	•	All Other
Mean Sentence (months)	52	5	100	59	15	51	102		14
Median Sentence (months)	30	3	86	49	2	48	84		0
IMPRISONMENT									
Total Receiving Imprisonment	317	44	134	63	24	5	10	0	37
Prison Only	315	44	134	62	23	5	10	0	37
Up to 12 Months	60	39	2	0	7	0	0	0	12
13 to 60 Months	132	5	47	41	14	3	3	0	19
61 to 120 Months	66	0	38	18	2	2	3	0	3
Over 120 Months	57	0	47	3	0	0	4	0	3
Prison and Alternatives	2	0	0	1	1	0	0	0	0
PROBATION									
Total Receiving Probation	69	0	7	3	19	0	0	0	40
Probation Only	61	0	5	1	18	0	0	0	37
Probation and Alternatives	8	0	2	2	1	0	0	0	3
FINE ONLY	34	0	0	0	0	0	0	0	34

Cases with indeterminable sentence terms are excluded from the calculation of the Mean Sentence or Median Sentence category. Sentences greater than 470 months and probation were included in the sentence average computations as 470 months and zero months, respectively. Cases in the Total Receiving Imprisonment, Total Receiving Probation, and Fine Only categories total 100 percent of all cases. Cases missing information required for a specific analysis were excluded from that analysis. Descriptions of variables used in this analysis are provided in Appendix A.