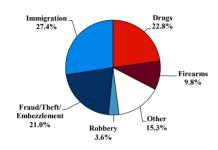
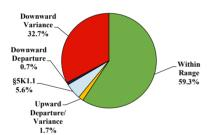
# **District at a Glance** Southern District of Florida Fiscal Year 2019



# **Type of Crime**



# Sentence Imposed Relative to the Guideline Range

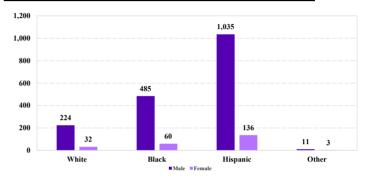


### SENTENCING INFORMATION BY TYPE OF CRIME

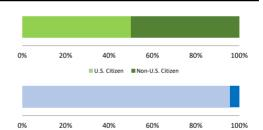
# Number of Federal Offenders Over Time



#### **Race and Gender**



# Citizenship, Guilty Pleas, and Trials



SERVER CITCH INFORMATION			Drug		Fraud/Theft	Plea Trial		Money	
	TOTAL 1,987	Immigration		Firearms 195	/Embezzle 418	Robbery 71	Child Porn 44	•	All Other 183
		545							
Mean Sentence (months)	47	7	80	59	35	117	92	43	64
Median Sentence (months)	24	2	62	41	24	84	78	27	18
IMPRISONMENT									
<b>Total Receiving Imprisonment</b>	1,856	532	446	181	364	71	43	69	150
Prison Only	1,796	530	439	169	342	69	43	66	138
Up to 12 Months	558	449	17	16	39	1	0	6	30
13 to 60 Months	761	76	196	95	240	23	12	47	72
61 to 120 Months	304	3	147	33	53	20	26	10	12
Over 120 Months	173	2	79	25	10	25	5	3	24
Prison and Alternatives	60	2	7	12	22	2	0	3	12
PROBATION									
<b>Total Receiving Probation</b>	131	13	6	14	54	0	1	10	33
Probation Only	60	4	6	4	31	0	0	2	13
Probation and Alternatives	71	9	0	10	23	0	1	8	20
FINE ONLY	0	0	0	0	0	0	0	0	0

Cases with indeterminable sentence terms are excluded from the calculation of the Mean Sentence or Median Sentence category. Sentences greater than 470 months and probation were included in the sentence average computations as 470 months and zero months, respectively. Cases in the Total Receiving Imprisonment, Total Receiving Probation, and Fine Only categories total 100 percent of all cases. Cases missing information required for a specific analysis were excluded from that analysis. Descriptions of variables used in this analysis are provided in Appendix A.

SOURCE: U.S. Sentencing Commission, 2015 - 2019 Datafiles, USSCFY15 - USSCFY19.