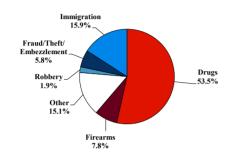
District at a Glance Western District of Arkansas

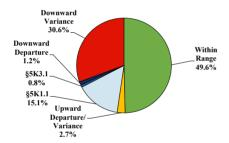
Fiscal Year 2019



Type of Crime

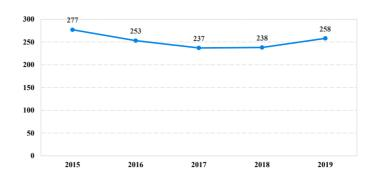


Sentence Imposed Relative to the Guideline Range

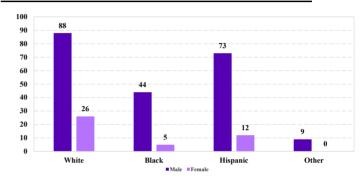


SENTENCING INFORMATION BY TYPE OF CRIME

Number of Federal Offenders Over Time



Race and Gender



Citizenship, Guilty Pleas, and Trials



SENTENCING INFORMATION	NDI III.	L OF CRIME	Drug		Fraud/Theft	Plea Trial		Money	
	TOTAL	Immigration	Trafficking	Firearms	/Embezzle	Robbery	Child Porn	Laundering	All Other
	258	41	138	20	15	5	10	0	29
Mean Sentence (months)	78	9	103	54	19	101	104		94
Median Sentence (months)	60	5	94	59	10	90	108		18
IMPRISONMENT									
Total Receiving Imprisonment	247	41	138	19	10	5	10	0	24
Prison Only	246	41	138	19	9	5	10	0	24
Up to 12 Months	41	33	0	0	4	0	0	0	4
13 to 60 Months	78	7	43	12	4	0	3	0	9
61 to 120 Months	79	1	58	7	1	4	5	0	3
Over 120 Months	48	0	37	0	0	1	2	0	8
Prison and Alternatives	1	0	0	0	1	0	0	0	0
PROBATION									
Total Receiving Probation	11	0	0	1	5	0	0	0	5
Probation Only	8	0	0	1	3	0	0	0	4
Probation and Alternatives	3	0	0	0	2	0	0	0	1
FINE ONLY	0	0	0	0	0	0	0	0	0

Cases with indeterminable sentence terms are excluded from the calculation of the Mean Sentence or Median Sentence category. Sentences greater than 470 months and probation were included in the sentence average computations as 470 months and zero months, respectively. Cases in the Total Receiving Imprisonment, Total Receiving Probation, and Fine Only categories total 100 percent of all cases. Cases missing information required for a specific analysis were excluded from that analysis. Descriptions of variables used in this analysis are provided in Appendix A.

SOURCE: U.S. Sentencing Commission, 2015 - 2019 Datafiles, USSCFY15 - USSCFY19.