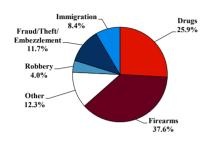
District at a Glance

Northern District of Alabama

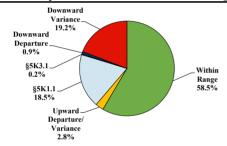
Fiscal Year 2019



Type of Crime

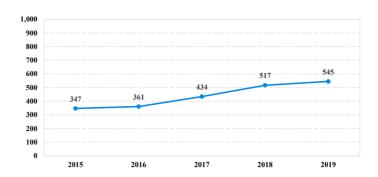


Sentence Imposed Relative to the Guideline Range



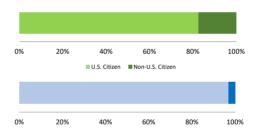
SENTENCING INFORMATION BY TYPE OF CRIME

Number of Federal Offenders Over Time



250 225 200 150 98 98

Citizenship, Guilty Pleas, and Trials



Hispanic

Other

		2 01 0111112	Drug		Fraud/Theft	■Plea ■Trial		Money	
_	TOTAL 545	Immigration 46	Trafficking 137	Firearms 205	/Embezzle	Robbery 22	Child Porn 3	Laundering 7	All Other
Mean Sentence (months)	59	7	101	53	15	87	206	59	49
Median Sentence (months)	37	6	77	42	12	76	97	30	0
IMPRISONMENT									
Total Receiving Imprisonment	478	46	133	194	44	22	3	7	29
Prison Only	447	45	122	183	39	21	3	7	27
Up to 12 Months	61	35	2	12	7	0	0	0	5
13 to 60 Months	224	10	40	116	32	8	1	6	11
61 to 120 Months	104	0	45	44	0	9	1	0	5
Over 120 Months	58	0	35	11	0	4	1	1	6
Prison and Alternatives	31	1	11	11	5	1	0	0	2
PROBATION									
Total Receiving Probation	54	0	4	11	19	0	0	0	20
Probation Only	38	0	1	5	15	0	0	0	17
Probation and Alternatives	16	0	3	6	4	0	0	0	3
FINE ONLY	13	0	0	0	1	0	0	0	12

Cases with indeterminable sentence terms are excluded from the calculation of the Mean Sentence or Median Sentence category. Sentences greater than 470 months and probation were included in the sentence average computations as 470 months and zero months, respectively. Cases in the Total Receiving Imprisonment, Total Receiving Probation, and Fine Only categories total 100 percent of all cases. Cases missing information required for a specific analysis were excluded from that analysis. Descriptions of variables used in this analysis are provided in Appendix A.