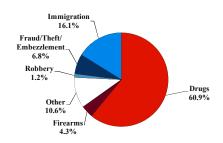
District at a Glance

District of Vermont

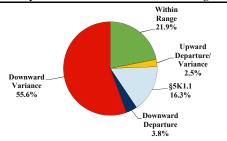
Fiscal Year 2018



Type of Crime

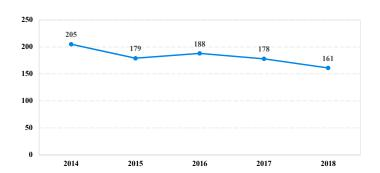


Sentence Imposed Relative to the Guideline Range

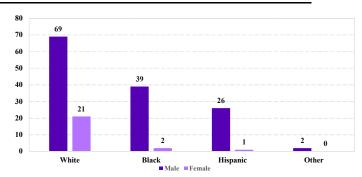


SENTENCING INFORMATION BY TYPE OF CRIME

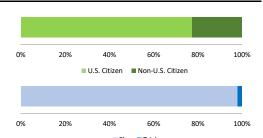
Number of Federal Offenders Over Time



Race and Gender



Citizenship, Guilty Pleas, and Trials



			Drug		Fraud/Theft	■ Plea ■ Trial		Money	
	TOTAL 161	Immigration 26	Trafficking 92	Firearms 7	/Embezzle	Robbery 2	Child Porn 2	Laundering 0	All Other 21
Mean Sentence (months)	40	4	43	23	8				88
Median Sentence (months)	20	0	30	13	3				12
IMPRISONMENT									
Total Receiving Imprisonment	150	25	92	6	9	2	2	0	14
Prison Only	144	25	88	6	8	2	2	0	13
Up to 12 Months	52	23	20	1	4	0	1	0	3
13 to 60 Months	55	2	43	4	4	0	0	0	2
61 to 120 Months	27	0	21	1	0	2	0	0	3
Over 120 Months	10	0	4	0	0	0	1	0	5
Prison and Alternatives	6	0	4	0	1	0	0	0	1
PROBATION									
Total Receiving Probation	11	1	0	1	2	0	0	0	7
Probation Only	10	1	0	1	1	0	0	0	7
Probation and Alternatives	1	0	0	0	1	0	0	0	0
FINE ONLY	0	0	0	0	0	0	0	0	0

Cases with indeterminable sentence terms are excluded from the calculation of the Mean Sentence or Median Sentence category. Sentences greater than 470 months and probation were included in the sentence average computations as 470 months and zero months, respectively. Cases in the Total Receiving Prison and Total Receiving Probation categories total 100 percent of all cases. Cases missing information required for a specific analysis were excluded from that analysis. Descriptions of variables used in this analysis are provided in Appendix A.