District at a Glance

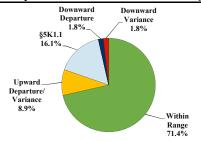
Virgin Islands Fiscal Year 2018



Type of Crime

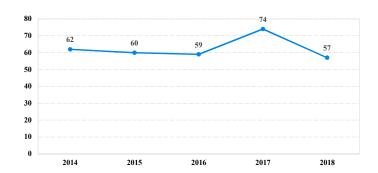
Immigration 8.8% Fraud/Theft/ Embezzlement 3.5% Robbery 17.5% Other 3.5% Firearms 24.6%

Sentence Imposed Relative to the Guideline Range

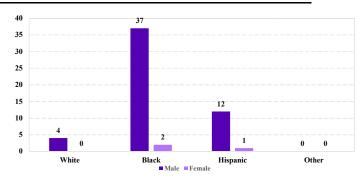


SENTENCING INFORMATION BY TYPE OF CRIME

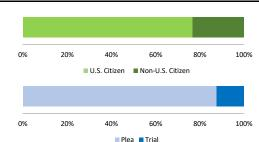
Number of Federal Offenders Over Time



Race and Gender



Citizenship, Guilty Pleas, and Trials



			Drug		Fraud/Theft	Plea Trial		Money	
_	TOTAL	Immigration		Firearms	/Embezzle	Robbery	Child Porn	Laundering	All Other
	57	5	24	14	2	10	0	0	2
Mean Sentence (months)	57	9	60	38		112			
Median Sentence (months)	37	12	42	23		119			
IMPRISONMENT									
Total Receiving Imprisonment	54	5	24	12	1	10	0	0	2
Prison Only	54	5	24	12	1	10	0	0	2
Up to 12 Months	7	3	2	0	1	0	0	0	1
13 to 60 Months	26	2	14	8	0	2	0	0	0
61 to 120 Months	12	0	4	4	0	3	0	0	1
Over 120 Months	9	0	4	0	0	5	0	0	0
Prison and Alternatives	0	0	0	0	0	0	0	0	0
PROBATION									
Total Receiving Probation	3	0	0	2	1	0	0	0	0
Probation Only	2	0	0	1	1	0	0	0	0
Probation and Alternatives	1	0	0	1	0	0	0	0	0
FINE ONLY	0	0	0	0	0	0	0	0	0

Cases with indeterminable sentence terms are excluded from the calculation of the Mean Sentence or Median Sentence category. Sentences greater than 470 months and probation were included in the sentence average computations as 470 months and zero months, respectively. Cases in the Total Receiving Prison and Total Receiving Probation categories total 100 percent of all cases. Cases missing information required for a specific analysis were excluded from that analysis. Descriptions of variables used in this analysis are provided in Appendix A.