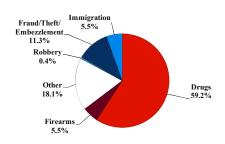
District at a Glance

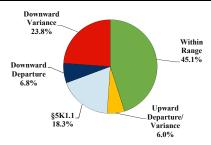
Western District of Virginia Fiscal Year 2018



Type of Crime

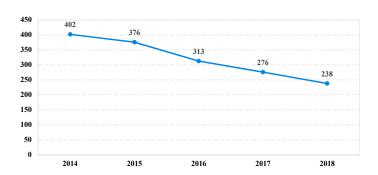


Sentence Imposed Relative to the Guideline Range

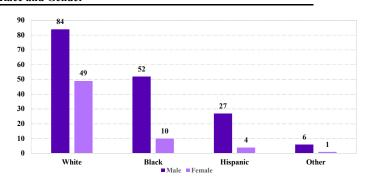


SENTENCING INFORMATION BY TYPE OF CRIME

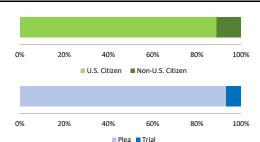
Number of Federal Offenders Over Time



Race and Gender



Citizenship, Guilty Pleas, and Trials



			Drug		Fraud/Theft	Tried Trial		Money	
_	TOTAL	Immigration		Firearms	/Embezzle	Robbery	Child Porn	Laundering	All Other
	238	13	140	13	27	1	4	3	37
Mean Sentence (months)	73	14	91	39	25		75	313	52
Median Sentence (months)	48	10	68	13	12		66	324	12
IMPRISONMENT									
Total Receiving Imprisonment	209	13	131	10	19	1	4	3	28
Prison Only	203	12	130	9	19	1	4	3	25
Up to 12 Months	27	7	7	1	6	0	0	0	6
13 to 60 Months	80	4	48	5	8	0	2	0	13
61 to 120 Months	52	1	39	3	5	1	2	0	1
Over 120 Months	44	0	36	0	0	0	0	3	5
Prison and Alternatives	6	1	1	1	0	0	0	0	3
PROBATION									
Total Receiving Probation	28	0	9	3	7	0	0	0	9
Probation Only	11	0	1	2	4	0	0	0	4
Probation and Alternatives	17	0	8	1	3	0	0	0	5
FINE ONLY	1	0	0	0	1	0	0	0	0

Cases with indeterminable sentence terms are excluded from the calculation of the Mean Sentence or Median Sentence category. Sentences greater than 470 months and probation were included in the sentence average computations as 470 months and zero months, respectively. Cases in the Total Receiving Prison and Total Receiving Probation categories total 100 percent of all cases. Cases missing information required for a specific analysis were excluded from that analysis. Descriptions of variables used in this analysis are provided in Appendix A.