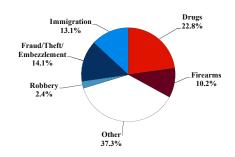
District at a Glance

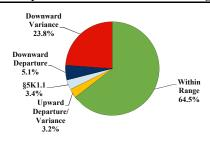
Eastern District of Virginia Fiscal Year 2018



Type of Crime

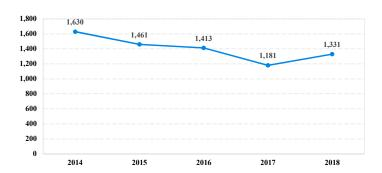


Sentence Imposed Relative to the Guideline Range

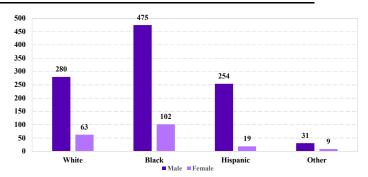


SENTENCING INFORMATION BY TYPE OF CRIME

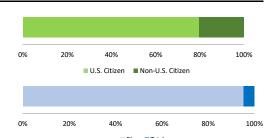
Number of Federal Offenders Over Time



Race and Gender



Citizenship, Guilty Pleas, and Trials



			Drug		Fraud/Theft	■ Plea ■ Trial		Money	
_	TOTAL	Immigration	Trafficking	Firearms	/Embezzle	Robbery	Child Porn	Laundering	All Other
	1,331	175	252	136	188	32	51	21	476
Mean Sentence (months)	57	5	124	67	28	172	82	100	35
Median Sentence (months)	15	2	120	47	13	161	74	71	0
IMPRISONMENT									
Total Receiving Imprisonment	934	170	250	120	127	32	50	20	165
Prison Only	912	170	249	117	117	32	49	19	159
Up to 12 Months	238	147	2	9	24	0	1	2	53
13 to 60 Months	278	22	51	62	63	5	17	5	53
61 to 120 Months	206	1	97	33	24	6	24	9	12
Over 120 Months	190	0	99	13	6	21	7	3	41
Prison and Alternatives	22	0	1	3	10	0	1	1	6
PROBATION									
Total Receiving Probation	269	5	2	15	56	0	1	1	189
Probation Only	212	4	1	3	46	0	0	1	157
Probation and Alternatives	57	1	1	12	10	0	1	0	32
FINE ONLY	128	0	0	1	5	0	0	0	122

Cases with indeterminable sentence terms are excluded from the calculation of the Mean Sentence or Median Sentence category. Sentences greater than 470 months and probation were included in the sentence average computations as 470 months and zero months, respectively. Cases in the Total Receiving Prison and Total Receiving Probation categories total 100 percent of all cases. Cases missing information required for a specific analysis were excluded from that analysis. Descriptions of variables used in this analysis are provided in Appendix A.