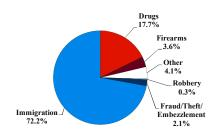
District at a Glance

Western District of Texas

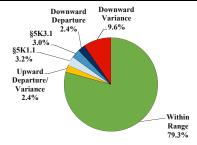
Fiscal Year 2018



Type of Crime

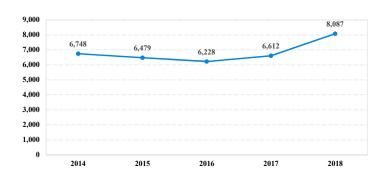


Sentence Imposed Relative to the Guideline Range

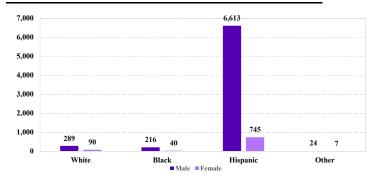


SENTENCING INFORMATION BY TYPE OF CRIME

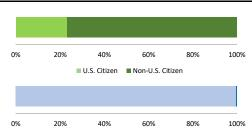
Number of Federal Offenders Over Time



Race and Gender



Citizenship, Guilty Pleas, and Trials



			Drug		Fraud/Theft	■ Plea ■ Irial		Money	
_	TOTAL	Immigration	Trafficking	Firearms	/Embezzle	Robbery	Child Porn	Laundering	All Other
	8,087	5,835	1,385	288	171	26	36	44	302
Mean Sentence (months)	19	8	56	36	15	99	114	55	37
Median Sentence (months)	6	5	35	30	6	74	80	37	6
IMPRISONMENT									
Total Receiving Imprisonment	7,095	5,092	1,301	269	117	26	36	40	214
Prison Only	6,947	5,043	1,238	260	110	26	34	39	197
Up to 12 Months	4,262	3,897	198	8	55	0	1	5	98
13 to 60 Months	2,134	1,124	634	219	47	9	11	24	66
61 to 120 Months	343	21	255	32	5	9	6	5	10
Over 120 Months	208	1	151	1	3	8	16	5	23
Prison and Alternatives	148	49	63	9	7	0	2	1	17
PROBATION									
Total Receiving Probation	990	742	84	19	53	0	0	4	88
Probation Only	905	717	42	16	49	0	0	2	79
Probation and Alternatives	85	25	42	3	4	0	0	2	9
FINE ONLY	2	1	0	0	1	0	0	0	0

Cases with indeterminable sentence terms are excluded from the calculation of the Mean Sentence or Median Sentence category. Sentences greater than 470 months and probation were included in the sentence average computations as 470 months and zero months, respectively. Cases in the Total Receiving Prison and Total Receiving Probation categories total 100 percent of all cases. Cases missing information required for a specific analysis were excluded from that analysis. Descriptions of variables used in this analysis are provided in Appendix A.