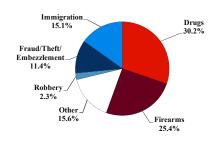
District at a Glance

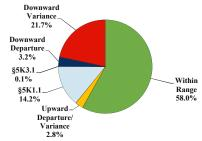
District of South Carolina Fiscal Year 2018



Type of Crime

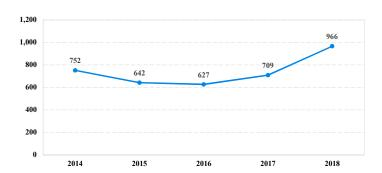


Sentence Imposed Relative to the Guideline Range

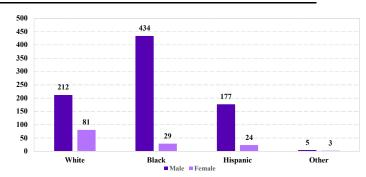


SENTENCING INFORMATION BY TYPE OF CRIME

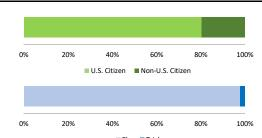
Number of Federal Offenders Over Time



Race and Gender



Citizenship, Guilty Pleas, and Trials



			Drug Trafficking 291	Firearms 245	Fraud/Theft /Embezzle 110	■ Plea ■ Trial		Money	
_	TOTAL 966	Immigration 146				Robbery 22	Child Porn 24	Laundering 14	All Other 114
Mean Sentence (months)	66	6	95	76	19	107	115	33	81
Median Sentence (months)	39	5	81	60	12	103	46	20	24
IMPRISONMENT									
Total Receiving Imprisonment	885	143	278	242	72	22	23	12	93
Prison Only	864	143	272	237	71	22	23	10	86
Up to 12 Months	197	127	24	8	20	1	2	2	13
13 to 60 Months	310	16	66	124	46	7	10	6	35
61 to 120 Months	212	0	109	73	3	7	4	1	15
Over 120 Months	145	0	73	32	2	7	7	1	23
Prison and Alternatives	21	0	6	5	1	0	0	2	7
PROBATION									
Total Receiving Probation	81	3	13	3	38	0	1	2	21
Probation Only	52	2	9	3	22	0	0	2	14
Probation and Alternatives	29	1	4	0	16	0	1	0	7
FINE ONLY	0	0	0	0	0	0	0	0	0

Cases with indeterminable sentence terms are excluded from the calculation of the Mean Sentence or Median Sentence category. Sentences greater than 470 months and probation were included in the sentence average computations as 470 months and zero months, respectively. Cases in the Total Receiving Prison and Total Receiving Probation categories total 100 percent of all cases. Cases missing information required for a specific analysis were excluded from that analysis. Descriptions of variables used in this analysis are provided in Appendix A.