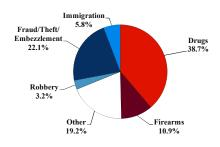
District at a Glance

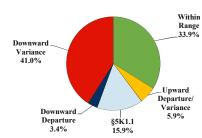
Western District of Pennsylvania Fiscal Year 2018



Type of Crime

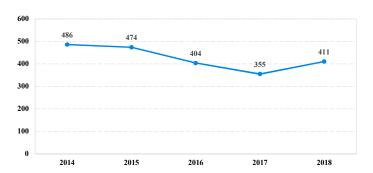


Sentence Imposed Relative to the Guideline Range

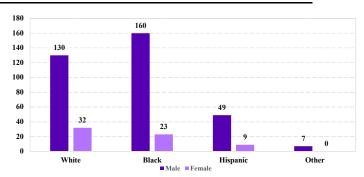


SENTENCING INFORMATION BY TYPE OF CRIME

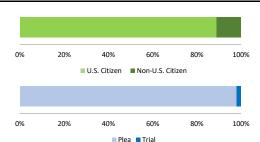
Number of Federal Offenders Over Time



Race and Gender



Citizenship, Guilty Pleas, and Trials



			Drug		Fraud/Theft	■ Plea ■ ITIal		Money	
_	TOTAL	Immigration	Trafficking	Firearms	/Embezzle	Robbery	Child Porn	Laundering	All Other
	411	24	159	45	91	13	16	12	51
Mean Sentence (months)	48	6	68	52	21	76	96	18	31
Median Sentence (months)	28	4	60	46	12	72	84	9	12
IMPRISONMENT									
Total Receiving Imprisonment	338	24	140	42	61	12	16	7	36
Prison Only	307	24	135	39	46	11	16	6	30
Up to 12 Months	37	20	2	2	4	1	0	1	7
13 to 60 Months	153	4	62	20	36	3	6	4	18
61 to 120 Months	86	0	50	15	6	6	6	1	2
Over 120 Months	31	0	21	2	0	1	4	0	3
Prison and Alternatives	31	0	5	3	15	1	0	1	6
PROBATION									
Total Receiving Probation	73	0	19	3	30	1	0	5	15
Probation Only	38	0	5	3	17	0	0	4	9
Probation and Alternatives	35	0	14	0	13	1	0	1	6
FINE ONLY	0	0	0	0	0	0	0	0	0

Cases with indeterminable sentence terms are excluded from the calculation of the Mean Sentence or Median Sentence category. Sentences greater than 470 months and probation were included in the sentence average computations as 470 months and zero months, respectively. Cases in the Total Receiving Prison and Total Receiving Probation categories total 100 percent of all cases. Cases missing information required for a specific analysis were excluded from that analysis. Descriptions of variables used in this analysis are provided in Appendix A.