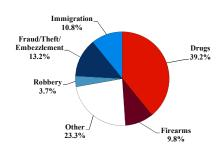
District at a Glance

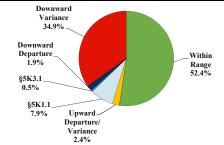
Western District of Oklahoma Fiscal Year 2018



Type of Crime

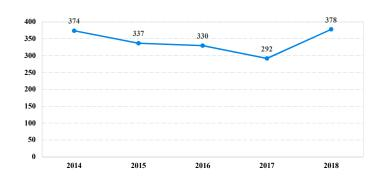


Sentence Imposed Relative to the Guideline Range

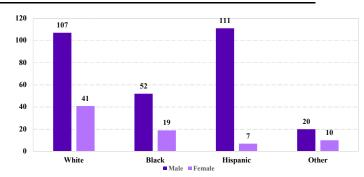


SENTENCING INFORMATION BY TYPE OF CRIME

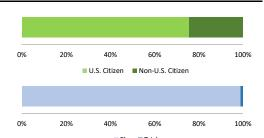
Number of Federal Offenders Over Time



Race and Gender



Citizenship, Guilty Pleas, and Trials



			Drug Trafficking 100	Firearms 37	Fraud/Theft /Embezzle 50	■ Plea ■ Trial		Money	
_	TOTAL 378	Immigration 41				Robbery 14	Child Porn 9	Laundering 14	All Other
Mean Sentence (months)	45	14	74	73	22	61	38	154	18
Median Sentence (months)	18	9	64	60	12	58	30	140	0
IMPRISONMENT									
Total Receiving Imprisonment	293	41	94	37	35	14	9	14	49
Prison Only	289	41	93	36	34	14	9	14	48
Up to 12 Months	73	27	10	3	8	1	0	0	24
13 to 60 Months	121	14	31	18	23	9	8	3	15
61 to 120 Months	57	0	37	9	1	3	0	2	5
Over 120 Months	38	0	15	6	2	1	1	9	4
Prison and Alternatives	4	0	1	1	1	0	0	0	1
PROBATION									
Total Receiving Probation	43	0	5	0	8	0	0	0	30
Probation Only	34	0	2	0	4	0	0	0	28
Probation and Alternatives	9	0	3	0	4	0	0	0	2
FINE ONLY	42	0	1	0	7	0	0	0	34

Cases with indeterminable sentence terms are excluded from the calculation of the Mean Sentence or Median Sentence category. Sentences greater than 470 months and probation were included in the sentence average computations as 470 months and zero months, respectively. Cases in the Total Receiving Prison and Total Receiving Probation categories total 100 percent of all cases. Cases missing information required for a specific analysis were excluded from that analysis. Descriptions of variables used in this analysis are provided in Appendix A.