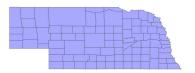
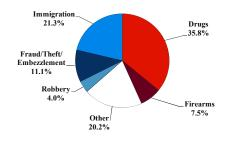
District at a Glance

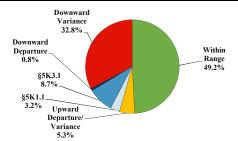
District of Nebraska Fiscal Year 2018



Type of Crime

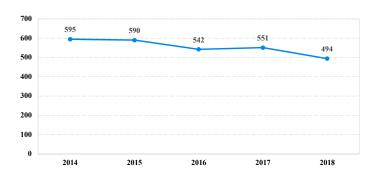


Sentence Imposed Relative to the Guideline Range

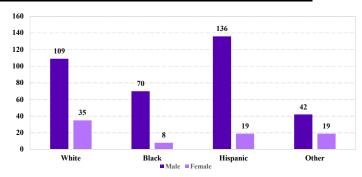


SENTENCING INFORMATION BY TYPE OF CRIME

Number of Federal Offenders Over Time



Race and Gender



Citizenship, Guilty Pleas, and Trials

0% 20% 40% 60% 80% 100% ■ U.S. Citizen ■ Non-U.S. Citizen

0%	20%	40%	60%	80%	100%
		Plea	Trial	-	-

		Immigration	Drug Trafficking	Firearms	Fraud/Theft /Embezzle	Plea Irial		Money	
	TOTAL					Robbery	Child Porn	Laundering	All Other
	494	105	174	37	55	20	21	14	68
Mean Sentence (months)	56	7	94	43	16	101	98	145	33
Median Sentence (months)	30	4	79	27	6	84	72	126	18
IMPRISONMENT									
Total Receiving Imprisonment	454	102	171	35	38	20	21	13	54
Prison Only	442	102	170	33	35	20	21	12	49
Up to 12 Months	122	81	8	4	20	0	0	1	8
13 to 60 Months	148	20	51	23	10	7	3	2	32
61 to 120 Months	113	1	74	5	5	7	14	2	5
Over 120 Months	59	0	37	1	0	6	4	7	4
Prison and Alternatives	12	0	1	2	3	0	0	1	5
PROBATION									
Total Receiving Probation	40	3	3	2	17	0	0	1	14
Probation Only	35	3	3	1	16	0	0	1	11
Probation and Alternatives	5	0	0	1	1	0	0	0	3
FINE ONLY	0	0	0	0	0	0	0	0	0

Cases with indeterminable sentence terms are excluded from the calculation of the Mean Sentence or Median Sentence category. Sentences greater than 470 months and probation were included in the sentence average computations as 470 months and zero months, respectively. Cases in the Total Receiving Prison and Total Receiving Probation categories total 100 percent of all cases. Cases missing information required for a specific analysis were excluded from that analysis. Descriptions of variables used in this analysis are provided in Appendix A.

SOURCE: U.S. Sentencing Commission, 2018 Datafile, USSCFY18.