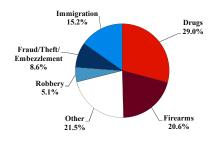
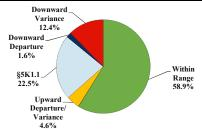
# **District at a Glance** Eastern District of North Carolina Fiscal Year 2018



## **Type of Crime**

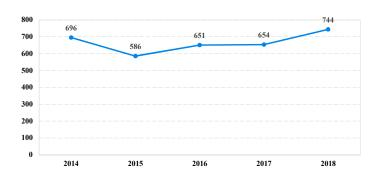


## Sentence Imposed Relative to the Guideline Range

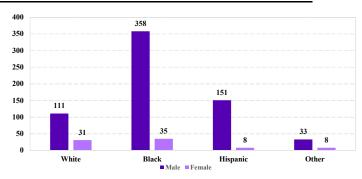


#### SENTENCING INFORMATION BY TYPE OF CRIME

#### Number of Federal Offenders Over Time



#### **Race and Gender**



#### Citizenship, Guilty Pleas, and Trials

0% 20% 40% 60% 80% 100% ■ U.S. Citizen ■ Non-U.S. Citizen

0%	20%	40%	60%	80%	100%

			Drug		Fraud/Theft	Plea Trial		Money	
	TOTAL	Immigration	Trafficking	Firearms	/Embezzle	Robbery	<b>Child Porn</b>	Laundering	All Other
	744	113	194	153	64	38	12	21	149
Mean Sentence (months)	60	13	87	85	14	119	152	81	31
Median Sentence (months)	30	8	72	63	2	112	130	33	1
IMPRISONMENT									
<b>Total Receiving Imprisonment</b>	639	113	190	150	35	38	12	18	83
Prison Only	636	113	189	150	35	38	12	18	81
Up to 12 Months	127	70	8	4	12	0	0	1	32
13 to 60 Months	247	42	74	68	20	5	1	10	27
61 to 120 Months	158	1	63	53	3	20	5	4	9
Over 120 Months	104	0	44	25	0	13	6	3	13
Prison and Alternatives	3	0	1	0	0	0	0	0	2
PROBATION									
<b>Total Receiving Probation</b>	99	0	4	3	24	0	0	3	65
Probation Only	85	0	4	2	20	0	0	2	57
Probation and Alternatives	14	0	0	1	4	0	0	1	8
FINE ONLY	6	0	0	0	5	0	0	0	1

Cases with indeterminable sentence terms are excluded from the calculation of the Mean Sentence or Median Sentence category. Sentences greater than 470 months and probation were included in the sentence average computations as 470 months and zero months, respectively. Cases in the Total Receiving Prison and Total Receiving Probation categories total 100 percent of all cases. Cases missing information required for a specific analysis were excluded from that analysis. Descriptions of variables used in this analysis are provided in Appendix A.

SOURCE: U.S. Sentencing Commission, 2018 Datafile, USSCFY18.