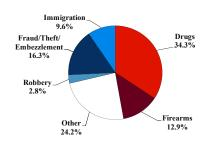
District at a Glance

District of Maine

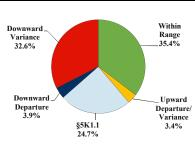
Fiscal Year 2018



Type of Crime



Sentence Imposed Relative to the Guideline Range

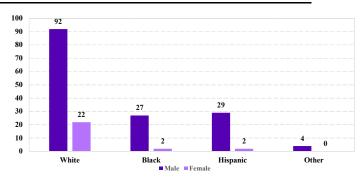


SENTENCING INFORMATION BY TYPE OF CRIME

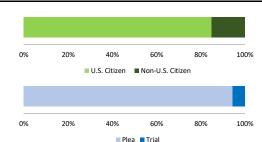
Number of Federal Offenders Over Time



Race and Gender



Citizenship, Guilty Pleas, and Trials



			Drug		Fraud/Theft			Money	
_	TOTAL 178	Immigration 17	Trafficking 60	Firearms 23	/Embezzle 29	Robbery 5	Child Porn 11	Laundering 1	All Other
Mean Sentence (months)	52	3	62	45	10	75	121		75
Median Sentence (months)	24	2	44	34	3	84	120		7
IMPRISONMENT									
Total Receiving Imprisonment	152	15	56	22	21	5	11	1	21
Prison Only	147	15	54	21	21	4	11	1	20
Up to 12 Months	40	14	4	3	12	0	0	0	7
13 to 60 Months	59	1	26	11	9	1	4	1	6
61 to 120 Months	33	0	18	7	0	3	4	0	1
Over 120 Months	15	0	6	0	0	0	3	0	6
Prison and Alternatives	5	0	2	1	0	1	0	0	1
PROBATION									
Total Receiving Probation	25	2	4	1	8	0	0	0	10
Probation Only	23	2	2	1	8	0	0	0	10
Probation and Alternatives	2	0	2	0	0	0	0	0	0
FINE ONLY	1	0	0	0	0	0	0	0	1

Cases with indeterminable sentence terms are excluded from the calculation of the Mean Sentence or Median Sentence category. Sentences greater than 470 months and probation were included in the sentence average computations as 470 months and zero months, respectively. Cases in the Total Receiving Prison and Total Receiving Probation categories total 100 percent of all cases. Cases missing information required for a specific analysis were excluded from that analysis. Descriptions of variables used in this analysis are provided in Appendix A.