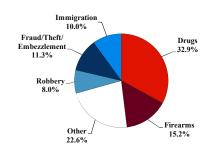
District at a Glance

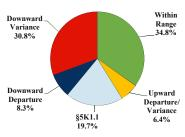
District of Maryland Fiscal Year 2018



Type of Crime

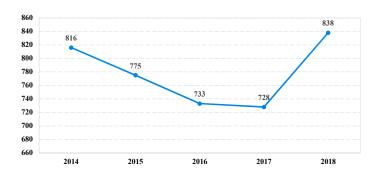


Sentence Imposed Relative to the Guideline Range

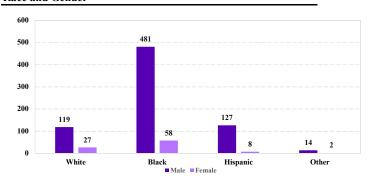


SENTENCING INFORMATION BY TYPE OF CRIME

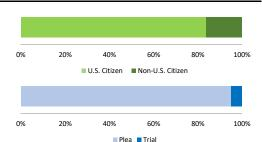
Number of Federal Offenders Over Time



Race and Gender



Citizenship, Guilty Pleas, and Trials



			Drug		Fraud/Theft	Tried Trial		Money	
_	TOTAL	Immigration	Trafficking	Firearms	/Embezzle	Robbery	Child Porn	Laundering	All Other
	838	84	271	127	95	67	10	7	177
Mean Sentence (months)	65	9	71	53	22	134	107	46	85
Median Sentence (months)	42	7	60	48	12	120	116	48	33
IMPRISONMENT									
Total Receiving Imprisonment	771	81	263	126	66	67	10	7	151
Prison Only	718	80	236	122	58	67	10	6	139
Up to 12 Months	100	58	11	7	9	0	0	0	15
13 to 60 Months	335	21	106	74	44	9	4	4	73
61 to 120 Months	171	1	83	38	3	29	1	2	14
Over 120 Months	112	0	36	3	2	29	5	0	37
Prison and Alternatives	53	1	27	4	8	0	0	1	12
PROBATION									
Total Receiving Probation	66	3	8	1	29	0	0	0	25
Probation Only	42	1	2	1	21	0	0	0	17
Probation and Alternatives	24	2	6	0	8	0	0	0	8
FINE ONLY	1	0	0	0	0	0	0	0	1

Cases with indeterminable sentence terms are excluded from the calculation of the Mean Sentence or Median Sentence category. Sentences greater than 470 months and probation were included in the sentence average computations as 470 months and zero months, respectively. Cases in the Total Receiving Prison and Total Receiving Probation categories total 100 percent of all cases. Cases missing information required for a specific analysis were excluded from that analysis. Descriptions of variables used in this analysis are provided in Appendix A.