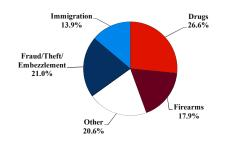
District at a Glance

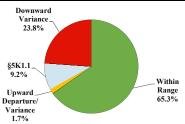
Western District of Louisiana Fiscal Year 2018



Type of Crime

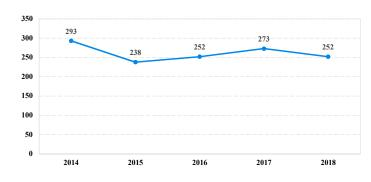


Sentence Imposed Relative to the Guideline Range

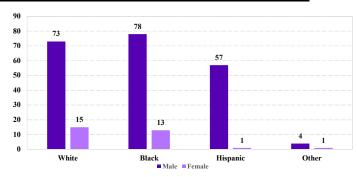


SENTENCING INFORMATION BY TYPE OF CRIME

Number of Federal Offenders Over Time



Race and Gender



Citizenship, Guilty Pleas, and Trials

0% 20% 40% 60% 80% 100% ■ U.S. Citizen ■ Non-U.S. Citizen

0%	 20%	40%	60%	80%	100%
		Plea	Trial	-	-

			Drug		Fraud/Theft	Plea Tria		Money	
	TOTAL	Immigration	Trafficking	Firearms	/Embezzle	Robbery	Child Porn	Laundering	All Other
	252	35	60	45	53	0	9	0	50
Mean Sentence (months)	53	10	108	44	27		69		52
Median Sentence (months)	30	6	115	37	10		63		18
IMPRISONMENT									
Total Receiving Imprisonment	219	34	59	45	37	0	9	0	35
Prison Only	216	34	58	45	35	0	9	0	35
Up to 12 Months	43	27	0	3	9	0	0	0	4
13 to 60 Months	103	7	16	35	20	0	4	0	21
61 to 120 Months	40	0	24	6	4	0	4	0	2
Over 120 Months	30	0	18	1	2	0	1	0	8
Prison and Alternatives	3	0	1	0	2	0	0	0	0
PROBATION									
Total Receiving Probation	29	1	1	0	15	0	0	0	12
Probation Only	28	1	1	0	14	0	0	0	12
Probation and Alternatives	1	0	0	0	1	0	0	0	0
FINE ONLY	4	0	0	0	1	0	0	0	3

Cases with indeterminable sentence terms are excluded from the calculation of the Mean Sentence or Median Sentence category. Sentences greater than 470 months and probation were included in the sentence average computations as 470 months and zero months, respectively. Cases in the Total Receiving Prison and Total Receiving Probation categories total 100 percent of all cases. Cases missing information required for a specific analysis were excluded from that analysis. Descriptions of variables used in this analysis are provided in Appendix A.

SOURCE: U.S. Sentencing Commission, 2018 Datafile, USSCFY18.