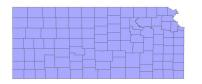
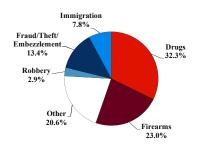
District at a Glance

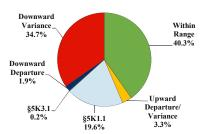
District of Kansas Fiscal Year 2018



Type of Crime

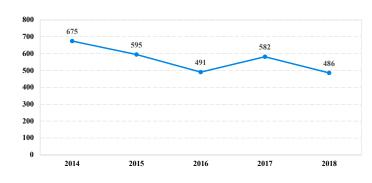


Sentence Imposed Relative to the Guideline Range

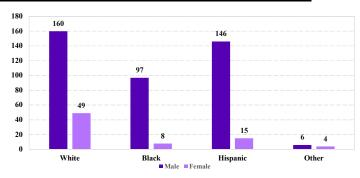


SENTENCING INFORMATION BY TYPE OF CRIME

Number of Federal Offenders Over Time



Race and Gender



Citizenship, Guilty Pleas, and Trials

0% 20% 40% 60% 80% 100% ■ U.S. Citizen ■ Non-U.S. Citizen

0%	20%	40%	60%	80%	100%
		Plea 1	rial		

	TOTAL		Drug Trafficking	Firearms	Fraud/Theft /Embezzle			Money	
		Immigration				Robbery	Child Porn	Laundering	All Other
	486	38	150	112	65	14	12	9	86
Mean Sentence (months)	46	8	76	33	16	64	92	8	43
Median Sentence (months)	24	4	60	27	9	69	100	0	7
IMPRISONMENT									
Total Receiving Imprisonment	424	38	141	108	52	14	11	4	56
Prison Only	417	38	141	105	51	13	11	4	54
Up to 12 Months	90	29	9	14	21	1	0	1	15
13 to 60 Months	214	9	64	79	28	4	1	3	26
61 to 120 Months	73	0	43	12	1	6	8	0	3
Over 120 Months	40	0	25	0	1	2	2	0	10
Prison and Alternatives	7	0	0	3	1	1	0	0	2
PROBATION									
Total Receiving Probation	54	0	8	4	11	0	1	5	25
Probation Only	49	0	8	3	9	0	1	5	23
Probation and Alternatives	5	0	0	1	2	0	0	0	2
FINE ONLY	8	0	1	0	2	0	0	0	5

Cases with indeterminable sentence terms are excluded from the calculation of the Mean Sentence or Median Sentence category. Sentences greater than 470 months and probation were included in the sentence average computations as 470 months and zero months, respectively. Cases in the Total Receiving Prison and Total Receiving Probation categories total 100 percent of all cases. Cases missing information required for a specific analysis were excluded from that analysis. Descriptions of variables used in this analysis are provided in Appendix A.

SOURCE: U.S. Sentencing Commission, 2018 Datafile, USSCFY18.