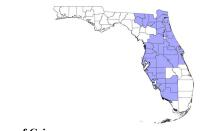
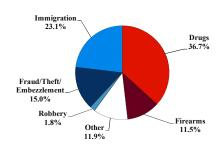
# District at a Glance

## Middle District of Florida

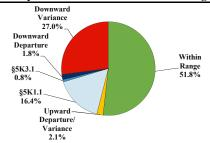
## Fiscal Year 2018



Type of Crime

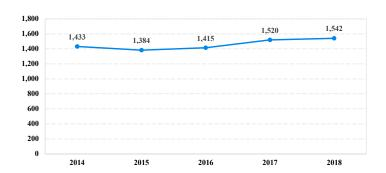


### Sentence Imposed Relative to the Guideline Range

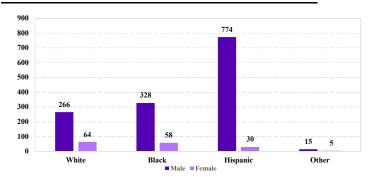


#### SENTENCING INFORMATION BY TYPE OF CRIME

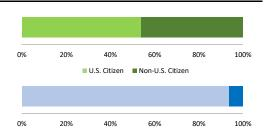
#### **Number of Federal Offenders Over Time**



#### Race and Gender



#### Citizenship, Guilty Pleas, and Trials



		or citivite	Drug	Drug	Fraud/Theft	■ Plea ■ Trial		Money	
_	TOTAL 1,542	Immigration 356		Firearms 177	/Embezzle	Robbery 28	Child Porn 40	Laundering 18	All Other
Mean Sentence (months)	68	8	106	78	29	141	116	89	91
Median Sentence (months)	42	4	108	60	15	121	84	37	24
IMPRISONMENT									
<b>Total Receiving Imprisonment</b>	1,374	320	548	171	161	28	40	15	91
Prison Only	1,347	320	544	161	153	28	39	15	87
Up to 12 Months	298	251	9	7	22	0	0	0	9
13 to 60 Months	422	68	120	73	101	4	12	8	36
61 to 120 Months	371	1	257	47	24	10	18	3	11
Over 120 Months	256	0	158	34	6	14	9	4	31
Prison and Alternatives	27	0	4	10	8	0	1	0	4
PROBATION									
<b>Total Receiving Probation</b>	166	36	17	6	70	0	0	3	34
Probation Only	119	35	5	3	55	0	0	0	21
Probation and Alternatives	47	1	12	3	15	0	0	3	13
FINE ONLY	2	0	0	0	1	0	0	0	1

Cases with indeterminable sentence terms are excluded from the calculation of the Mean Sentence or Median Sentence category. Sentences greater than 470 months and probation were included in the sentence average computations as 470 months and zero months, respectively. Cases in the Total Receiving Prison and Total Receiving Probation categories total 100 percent of all cases. Cases missing information required for a specific analysis were excluded from that analysis. Descriptions of variables used in this analysis are provided in Appendix A.