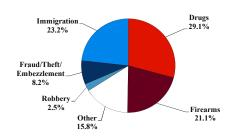
District at a Glance

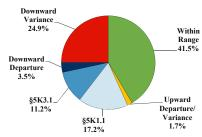
District of Colorado Fiscal Year 2018



Type of Crime

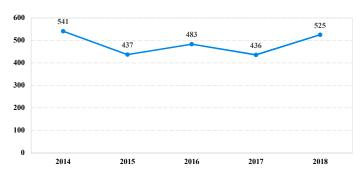


Sentence Imposed Relative to the Guideline Range

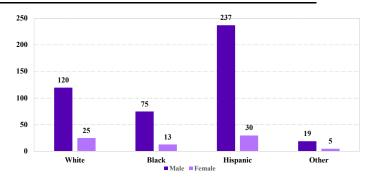


SENTENCING INFORMATION BY TYPE OF CRIME

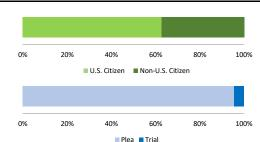
Number of Federal Offenders Over Time



Race and Gender



Citizenship, Guilty Pleas, and Trials



			Drug		Fraud/Theft			Money	
_	TOTAL	Immigration	Trafficking	Firearms	/Embezzle	Robbery	Child Porn	Laundering	All Other
	525	122	142	111	43	13	14	15	65
Mean Sentence (months)	43	13	73	36	18	96	105	61	31
Median Sentence (months)	24	8	60	30	8	77	97	60	12
IMPRISONMENT									
Total Receiving Imprisonment	480	122	138	107	27	13	14	14	45
Prison Only	461	122	130	100	24	13	14	14	44
Up to 12 Months	118	78	7	11	5	0	0	4	13
13 to 60 Months	229	44	67	74	16	3	2	3	20
61 to 120 Months	81	0	36	14	2	8	10	5	6
Over 120 Months	33	0	20	1	1	2	2	2	5
Prison and Alternatives	19	0	8	7	3	0	0	0	1
PROBATION									
Total Receiving Probation	40	0	4	4	15	0	0	0	17
Probation Only	33	0	2	3	12	0	0	0	16
Probation and Alternatives	7	0	2	1	3	0	0	0	1
FINE ONLY	5	0	0	0	1	0	0	1	3

Cases with indeterminable sentence terms are excluded from the calculation of the Mean Sentence or Median Sentence category. Sentences greater than 470 months and probation were included in the sentence average computations as 470 months and zero months, respectively. Cases in the Total Receiving Prison and Total Receiving Probation categories total 100 percent of all cases. Cases missing information required for a specific analysis were excluded from that analysis. Descriptions of variables used in this analysis are provided in Appendix A.