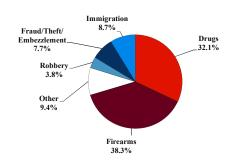
# District at a Glance

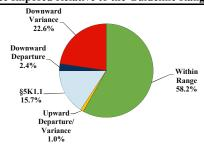
## Southern District of Alabama Fiscal Year 2018



## Type of Crime

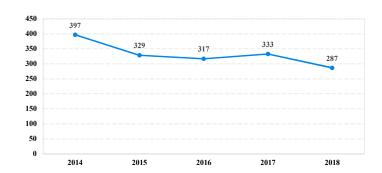


## Sentence Imposed Relative to the Guideline Range

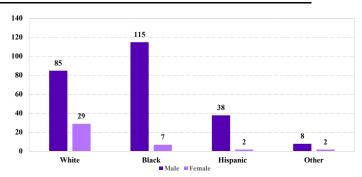


## SENTENCING INFORMATION BY TYPE OF CRIME

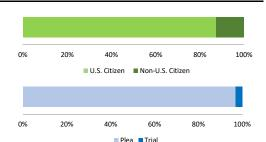
## **Number of Federal Offenders Over Time**



#### Race and Gender



## Citizenship, Guilty Pleas, and Trials



			Drug		Fraud/Theft	Plea Iriai		Money	
	TOTAL	Immigration	Trafficking	Firearms	/Embezzle	Robbery	Child Porn	Laundering	All Other
	287	25	92	110	22	11	3	4	20
Mean Sentence (months)	48	5	70	39	14	99	263	22	36
Median Sentence (months)	33	3	60	33	7	120	235	17	13
IMPRISONMENT									
<b>Total Receiving Imprisonment</b>	267	25	90	106	14	10	3	4	15
Prison Only	257	25	85	103	13	10	3	4	14
Up to 12 Months	49	23	4	12	4	0	0	2	4
13 to 60 Months	141	2	42	76	9	3	0	2	7
61 to 120 Months	45	0	28	13	0	2	1	0	1
Over 120 Months	22	0	11	2	0	5	2	0	2
Prison and Alternatives	10	0	5	3	1	0	0	0	1
PROBATION									
<b>Total Receiving Probation</b>	20	0	2	4	8	1	0	0	5
Probation Only	13	0	1	2	6	0	0	0	4
Probation and Alternatives	7	0	1	2	2	1	0	0	1
FINE ONLY	0	0	0	0	0	0	0	0	0

Cases with indeterminable sentence terms are excluded from the calculation of the Mean Sentence or Median Sentence category. Sentences greater than 470 months and probation were included in the sentence average computations as 470 months and zero months, respectively. Cases in the Total Receiving Prison and Total Receiving Probation categories total 100 percent of all cases. Cases missing information required for a specific analysis were excluded from that analysis. Descriptions of variables used in this analysis are provided in Appendix A.