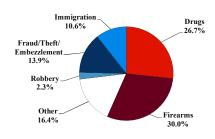
District at a Glance

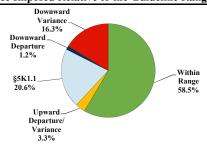
Northern District of Alabama Fiscal Year 2018



Type of Crime

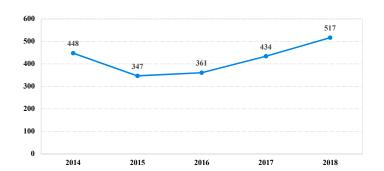


Sentence Imposed Relative to the Guideline Range

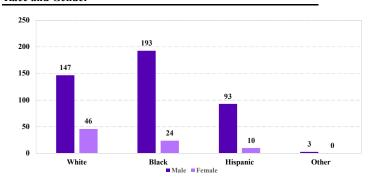


SENTENCING INFORMATION BY TYPE OF CRIME

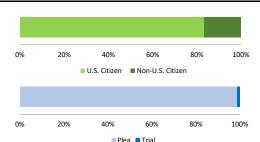
Number of Federal Offenders Over Time



Race and Gender



Citizenship, Guilty Pleas, and Trials



			Drug Trafficking	Firearms	Fraud/Theft /Embezzle 72	Fied Willai		Money	
_	TOTAL 517	Immigration 55				Robbery 12	Child Porn 18	Laundering 3	All Other 66
Mean Sentence (months)	56	7	96	55	15	144	111	24	35
Median Sentence (months)	36	6	77	46	7	87	109	27	1
IMPRISONMENT									
Total Receiving Imprisonment	431	55	128	142	42	12	18	2	32
Prison Only	411	55	122	138	33	12	18	2	31
Up to 12 Months	63	47	2	3	8	0	0	0	3
13 to 60 Months	190	8	42	87	24	3	4	2	20
61 to 120 Months	93	0	42	36	1	5	6	0	3
Over 120 Months	65	0	36	12	0	4	8	0	5
Prison and Alternatives	20	0	6	4	9	0	0	0	1
PROBATION									
Total Receiving Probation	76	0	8	13	28	0	0	1	26
Probation Only	57	0	7	6	20	0	0	0	24
Probation and Alternatives	19	0	1	7	8	0	0	1	2
FINE ONLY	10	0	0	0	2	0	0	0	8

Cases with indeterminable sentence terms are excluded from the calculation of the Mean Sentence or Median Sentence category. Sentences greater than 470 months and probation were included in the sentence average computations as 470 months and zero months, respectively. Cases in the Total Receiving Prison and Total Receiving Probation categories total 100 percent of all cases. Cases missing information required for a specific analysis were excluded from that analysis. Descriptions of variables used in this analysis are provided in Appendix A.