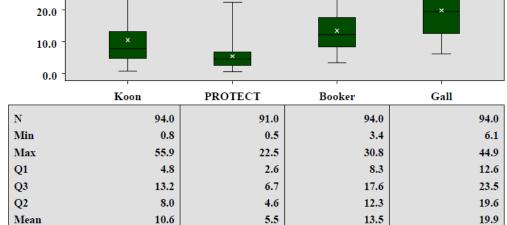
SENTENC

United States Sentencing Commission

Inter-District Differences in Federal Sentencing Practices (January 2020)

For the full report, visit https://www.ussc.gov/research/research-reports/inter-district-differences-federal-sentencing-practices

All Offenses Koon Period through Gall Period 100.0 90.0 80.0 70.0 60.0 Percent 50.0 40.0 30.0 20.0 ×



Spread of Rates of Non-Government Sponsored Below Range Sentences

SOURCE: U.S. Sentencing Commission, 2011 Booker Report Datafiles.



Inter-District Differences in Federal Sentencing Practices (January 2020)

For the full report, visit <u>https://www.ussc.gov/research/research-reports/inter-district-differences-federal-sentencing-practices</u>

Time Periods Studied

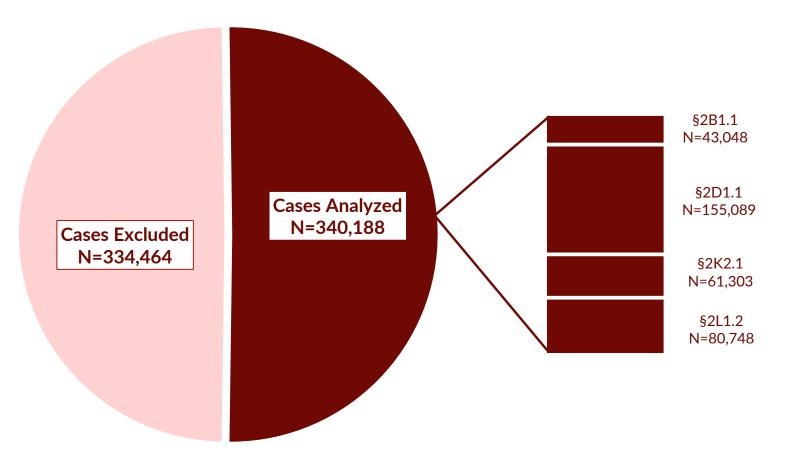




Inter-District Differences in Federal Sentencing Practices (January 2020)

For the full report, visit <u>https://www.ussc.gov/research/research-reports/inter-district-differences-federal-sentencing-practices</u>

Offenders Sentenced Under the Four Primary Sentencing Guidelines FY 2005-FY 2017 N=674,652





Inter-District Differences in Federal Sentencing Practices (January 2020)

For the full report, visit <u>https://www.ussc.gov/research/research-reports/inter-district-differences-federal-sentencing-practices</u>

Measuring Judicial Discretion Using "Average Percent Difference"

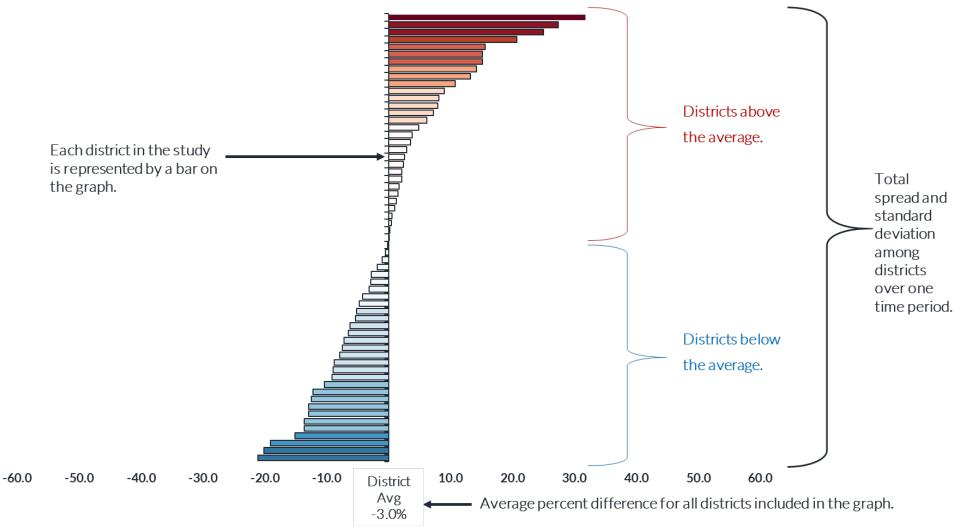




Inter-District Differences in Federal Sentencing Practices (January 2020)

For the full report, visit <u>https://www.ussc.gov/research/research-reports/inter-district-differences-federal-sentencing-practices</u>

Graphical Presentation of the Results





Inter-District Differences in Federal Sentencing Practices (January 2020)

For the full report, visit <u>https://www.ussc.gov/research/research-reports/inter-district-differences-federal-sentencing-practices</u>

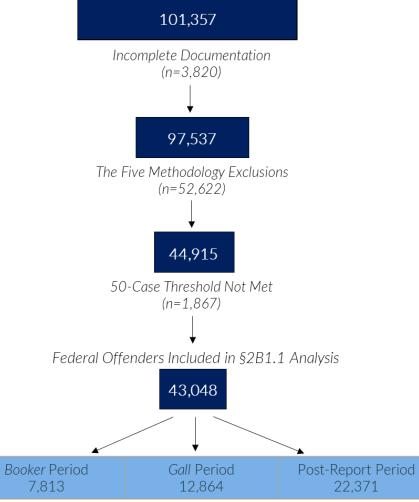
| Comparing Periods for All Offense Types | | | | | | |
|---|--------|-----------------|------|--|--|--|
| | Booker | oker Gall Post- | | | | |
| Total Spread | 36.0 | 49.1 | 48.9 | | | |
| Standard Deviation | 7.6 | 9.1 | 10.4 | | | |



Inter-District Differences in Federal Sentencing Practices (January 2020)

For the full report, visit <u>https://www.ussc.gov/research/research-reports/inter-district-differences-federal-sentencing-practices</u>

Federal Offenders Sentenced Under §2B1.1 FY05 - FY17

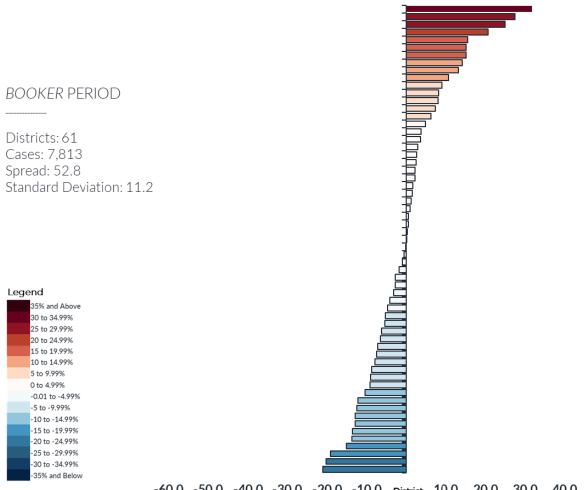




Inter-District Differences in Federal Sentencing Practices (January 2020)

For the full report, visit https://www.ussc.gov/research/research-reports/inter-district-differences-federal-sentencing-practices

USSG §2B1.1 – Fraud Offenses



Cases: 7,813 Spread: 52.8

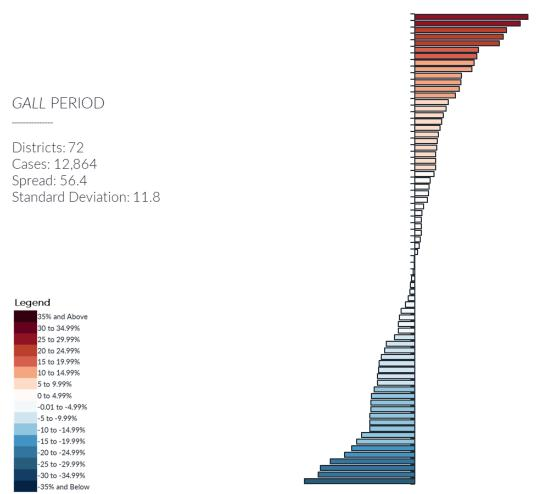
> -60.0 -50.0 -40.0 -30.0 -20.0 -10.0 District 10.0 20.0 30.0 40.0 50.0 60.0



Inter-District Differences in Federal Sentencing Practices (January 2020)

For the full report, visit <u>https://www.ussc.gov/research/research-reports/inter-district-differences-federal-sentencing-practices</u>

USSG §2B1.1 – Fraud Offenses



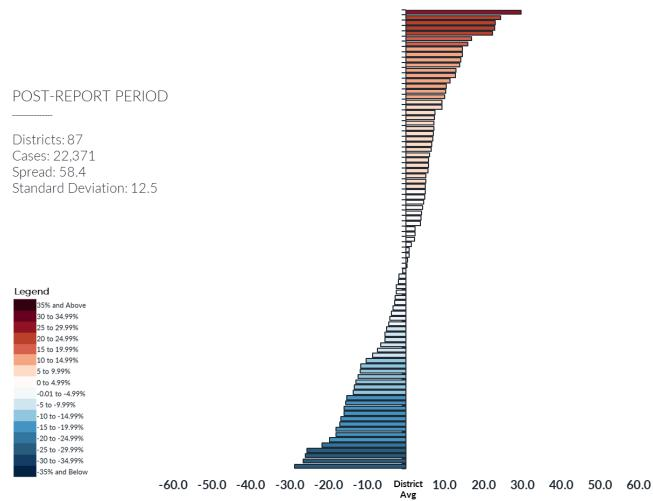
-60.0 -50.0 -40.0 -30.0 -20.0 -10.0 District 10.0 20.0 30.0 40.0 50.0 60.0



Inter-District Differences in Federal Sentencing Practices (January 2020)

For the full report, visit <u>https://www.ussc.gov/research/research-reports/inter-district-differences-federal-sentencing-practices</u>

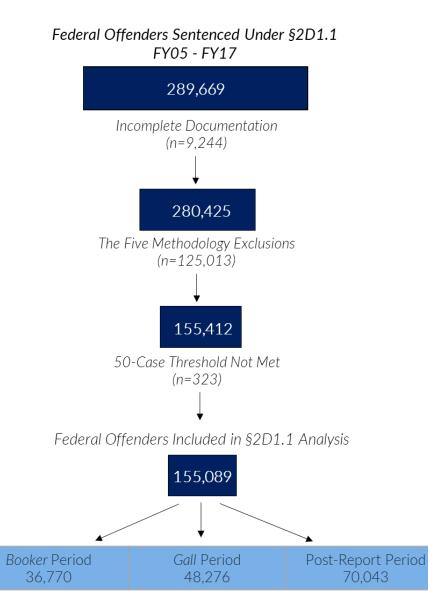
USSG §2B1.1 – Fraud Offenses



United States Sentencing Commission

Inter-District Differences in Federal Sentencing Practices (January 2020)

For the full report, visit <u>https://www.ussc.gov/research/research-reports/inter-district-differences-federal-sentencing-practices</u>

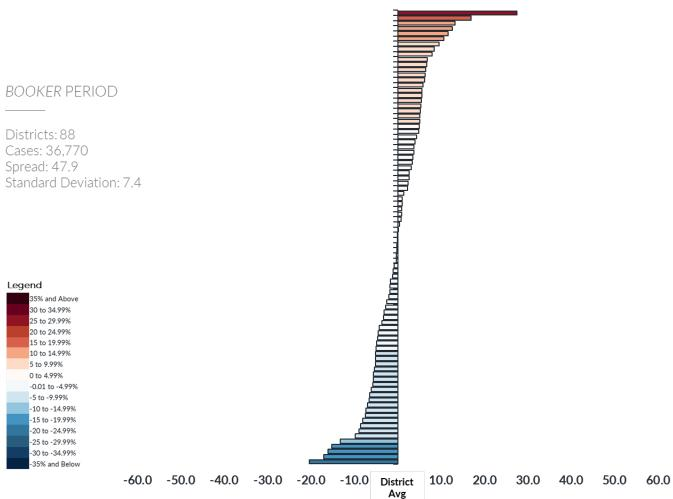




Inter-District Differences in Federal Sentencing Practices (January 2020)

For the full report, visit <u>https://www.ussc.gov/research/research-reports/inter-district-differences-federal-sentencing-practices</u>

USSG §2D1.1 – Drug Trafficking Offenses





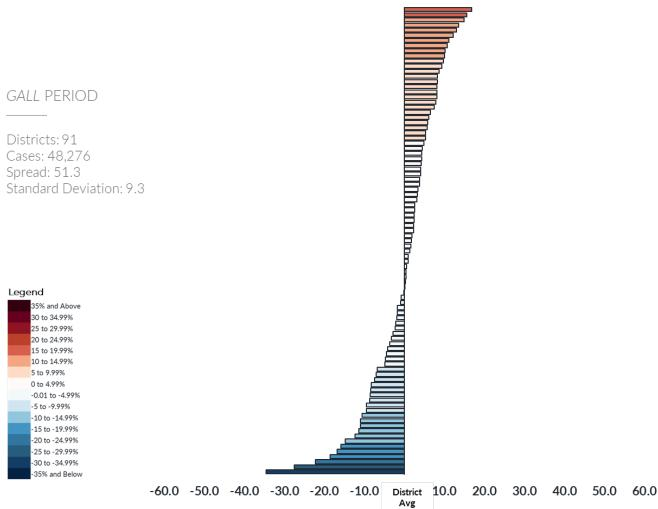
Legend

Inter-District Differences in Federal Sentencing Practices (January 2020)

For the full report, visit https://www.ussc.gov/research/research-reports/inter-district-differences-federal-sentencing-practices

USSG §2D1.1 – Drug Trafficking Offenses

-9.9

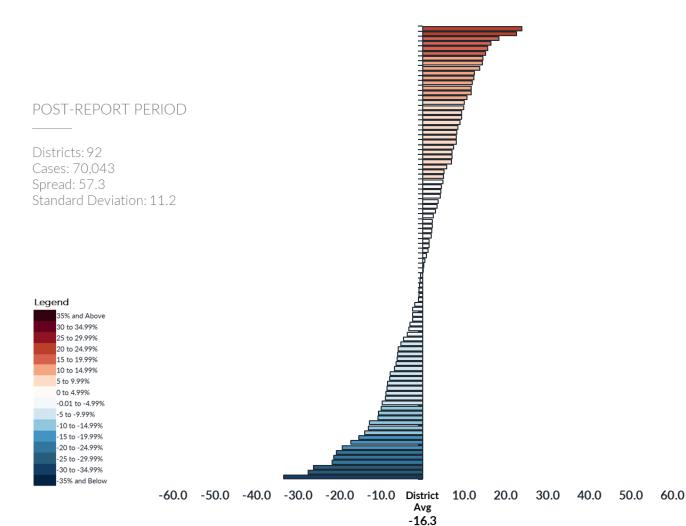




Inter-District Differences in Federal Sentencing Practices (January 2020)

For the full report, visit <u>https://www.ussc.gov/research/research-reports/inter-district-differences-federal-sentencing-practices</u>

USSG §2D1.1 – Drug Trafficking Offenses

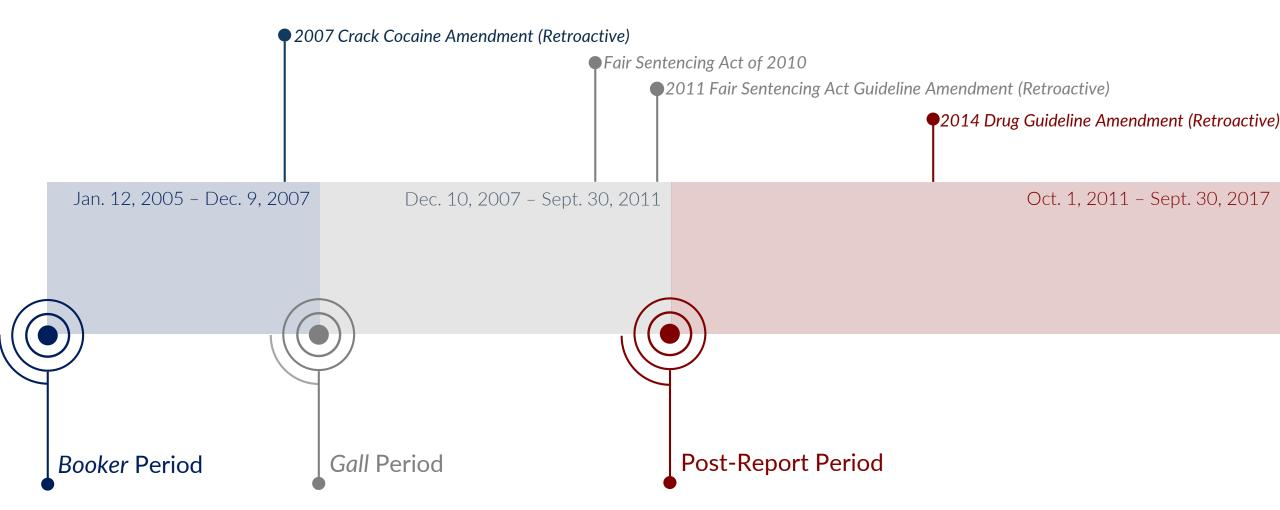




Inter-District Differences in Federal Sentencing Practices (January 2020)

For the full report, visit https://www.ussc.gov/research/research-reports/inter-district-differences-federal-sentencing-practices

USSG §2D1.1 – Drug Trafficking Timeline





Inter-District Differences in Federal Sentencing Practices (January 2020)

For the full report, visit <u>https://www.ussc.gov/research/research-reports/inter-district-differences-federal-sentencing-practices</u>

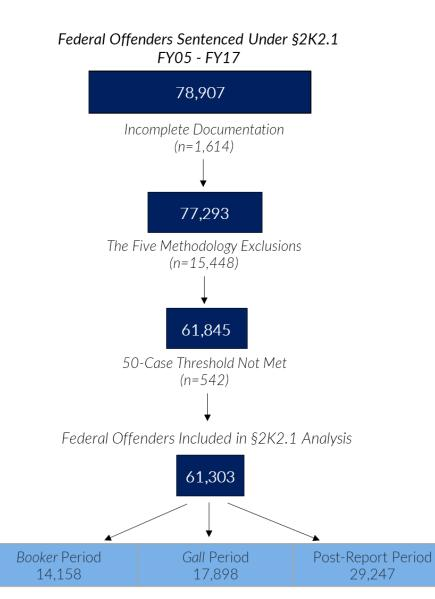
USSG §2D1.1 – Drug Trafficking Offenses

| Drug-Specific Analysis | | | | | | | | |
|------------------------|-----------------|-----------------------|-----------------|-----------------------|-----------------|-----------------------|--|--|
| | Booker | | Gall | | Post-Report | | | |
| | Total Spread | Standard Deviation | Total Spread | Standard Deviation | Total Spread | Standard Deviation | | |
| Powder Cocaine | 32.9 | 6.2 | 47.6 | 9.4 | 61.1 | 12.4 | | |
| Crack Cocaine | 34.1 | 7.6 | 37.6 | 9.9 | 55.1 | 12.9 | | |
| Heroin | 32.3 | 8.4 | 47.2 | 11.0 | 80.9 | 18.3 | | |
| Marijuana | 41.9 | 9.8 | 57.4 | 13.2 | 59.9 | 15.0 | | |
| Methamphetamine | 35.6 | 6.0 | 54.8 | 9.1 | 52.4 | 10.3 | | |
| All Other Drugs | 27.9 | 11.4 | 33.3 | 10.6 | 59.6 | 15.0 | | |



Inter-District Differences in Federal Sentencing Practices (January 2020)

For the full report, visit <u>https://www.ussc.gov/research/research-reports/inter-district-differences-federal-sentencing-practices</u>

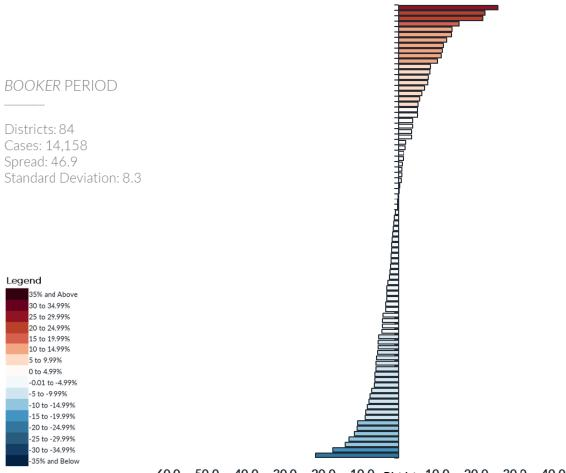




Inter-District Differences in Federal Sentencing Practices (January 2020)

For the full report, visit <u>https://www.ussc.gov/research/research-reports/inter-district-differences-federal-sentencing-practices</u>

USSG §2K2.1 – Firearms Offenses



-60.0 -50.0 -40.0 -30.0 -20.0 -10.0 District 10.0 20.0 30.0 40.0 50.0 60.0

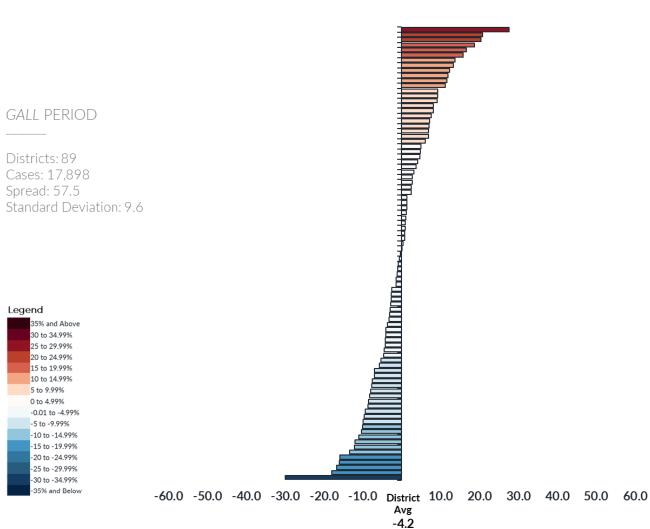
Avg 1.1



Inter-District Differences in Federal Sentencing Practices (January 2020)

For the full report, visit <u>https://www.ussc.gov/research/research-reports/inter-district-differences-federal-sentencing-practices</u>

USSG §2K2.1 – Firearms Offenses

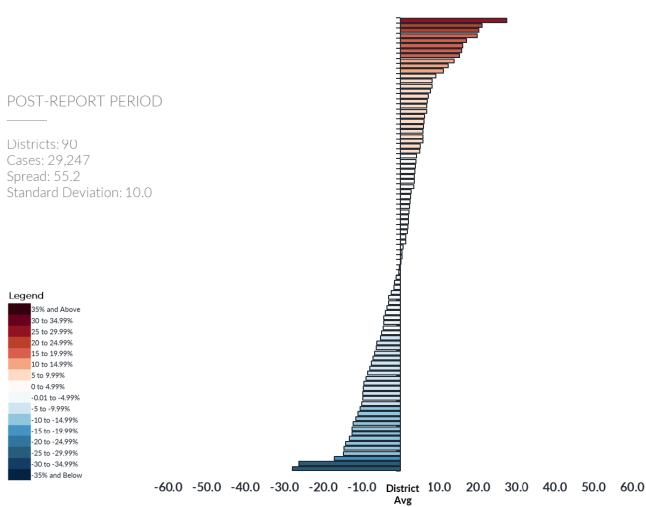




Inter-District Differences in Federal Sentencing Practices (January 2020)

For the full report, visit <u>https://www.ussc.gov/research/research-reports/inter-district-differences-federal-sentencing-practices</u>

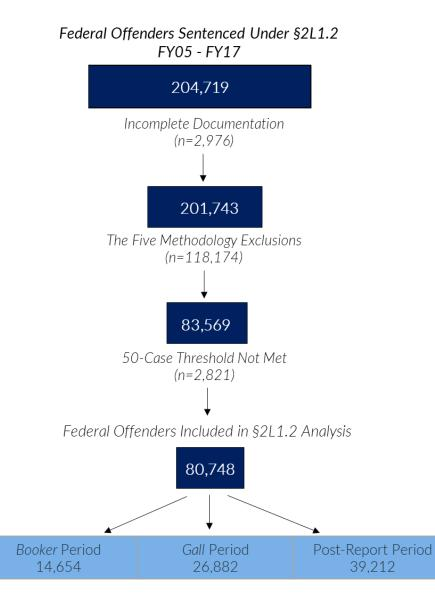
USSG §2K2.1 – Firearms Offenses





Inter-District Differences in Federal Sentencing Practices (January 2020)

For the full report, visit <u>https://www.ussc.gov/research/research-reports/inter-district-differences-federal-sentencing-practices</u>

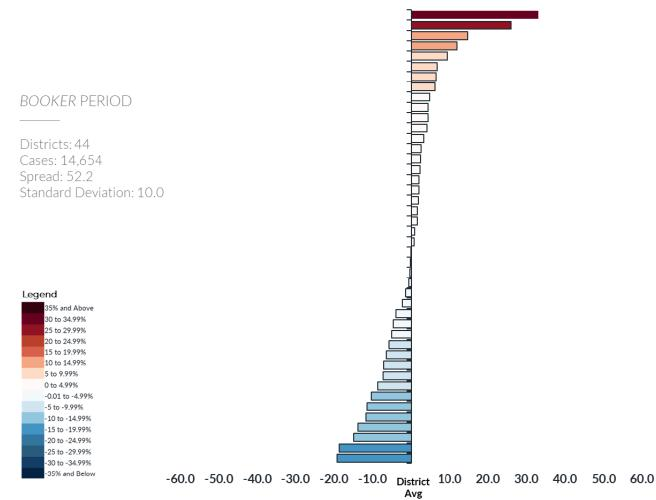




Inter-District Differences in Federal Sentencing Practices (January 2020)

For the full report, visit <u>https://www.ussc.gov/research/research-reports/inter-district-differences-federal-sentencing-practices</u>

USSG §2L1.2 – Illegal Reentry Offenses

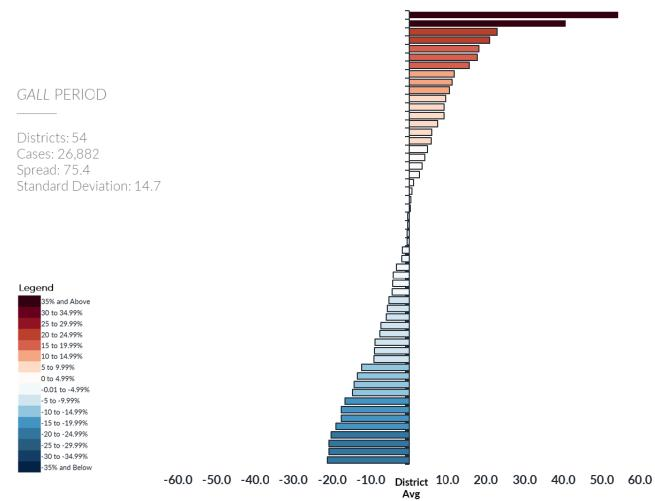




Inter-District Differences in Federal Sentencing Practices (January 2020)

For the full report, visit <u>https://www.ussc.gov/research/research-reports/inter-district-differences-federal-sentencing-practices</u>

USSG §2L1.2 – Illegal Reentry Offenses

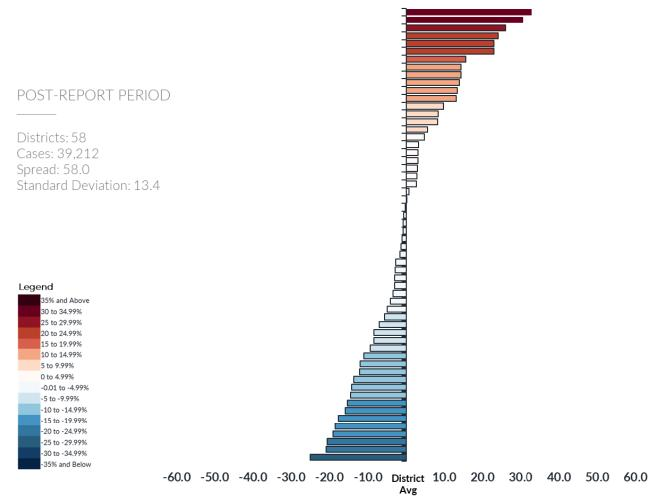




Inter-District Differences in Federal Sentencing Practices (January 2020)

For the full report, visit <u>https://www.ussc.gov/research/research-reports/inter-district-differences-federal-sentencing-practices</u>

USSG §2L1.2 – Illegal Reentry Offenses



-8.1



Inter-District Differences in Federal Sentencing Practices (January 2020)

For the full report, visit https://www.ussc.gov/research/research-reports/inter-district-differences-federal-sentencing-practices

USSG §2L1.2 – Illegal Reentry Timeline

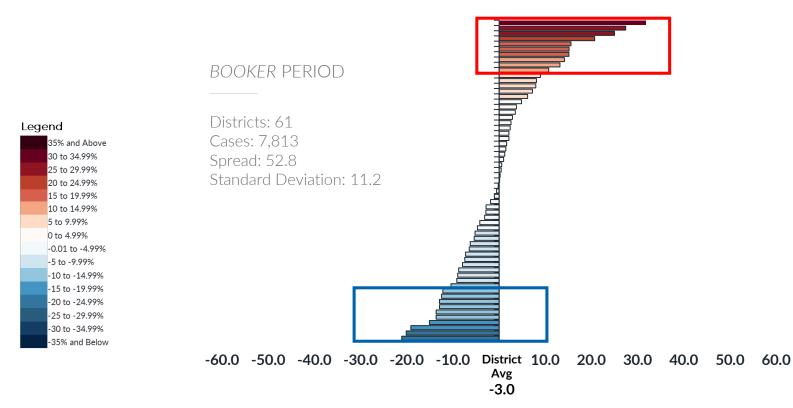




Inter-District Differences in Federal Sentencing Practices (January 2020)

For the full report, visit <u>https://www.ussc.gov/research/research-reports/inter-district-differences-federal-sentencing-practices</u>

Example of Districts Furthest Above and Below Average Percent Difference

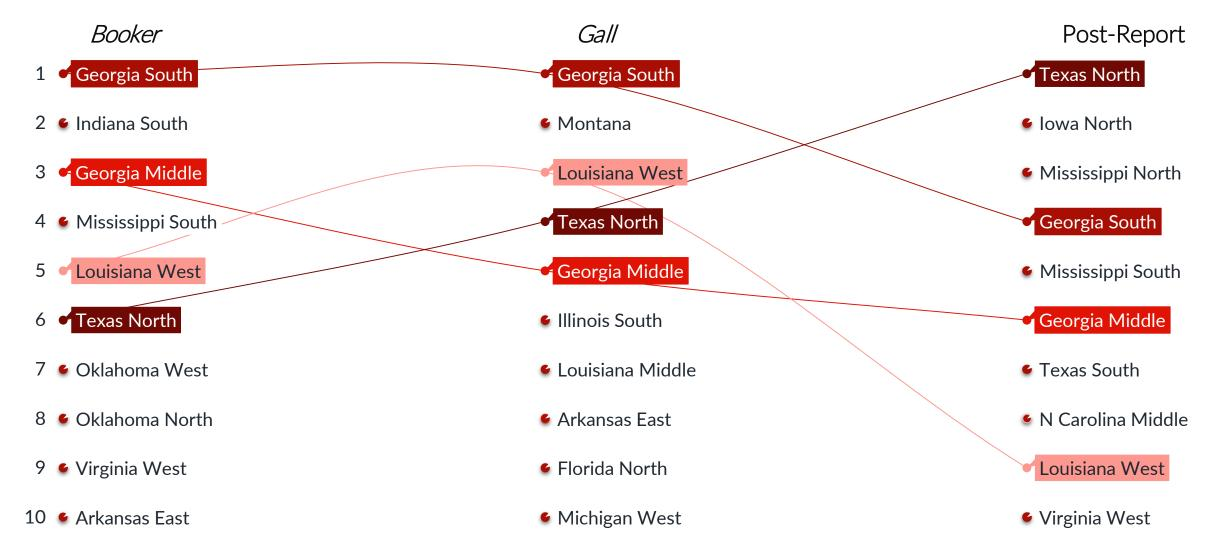




Inter-District Differences in Federal Sentencing Practices (January 2020)

For the full report, visit https://www.ussc.gov/research/research-reports/inter-district-differences-federal-sentencing-practices

USSG §2B1.1 - Furthest Above the Overall Average

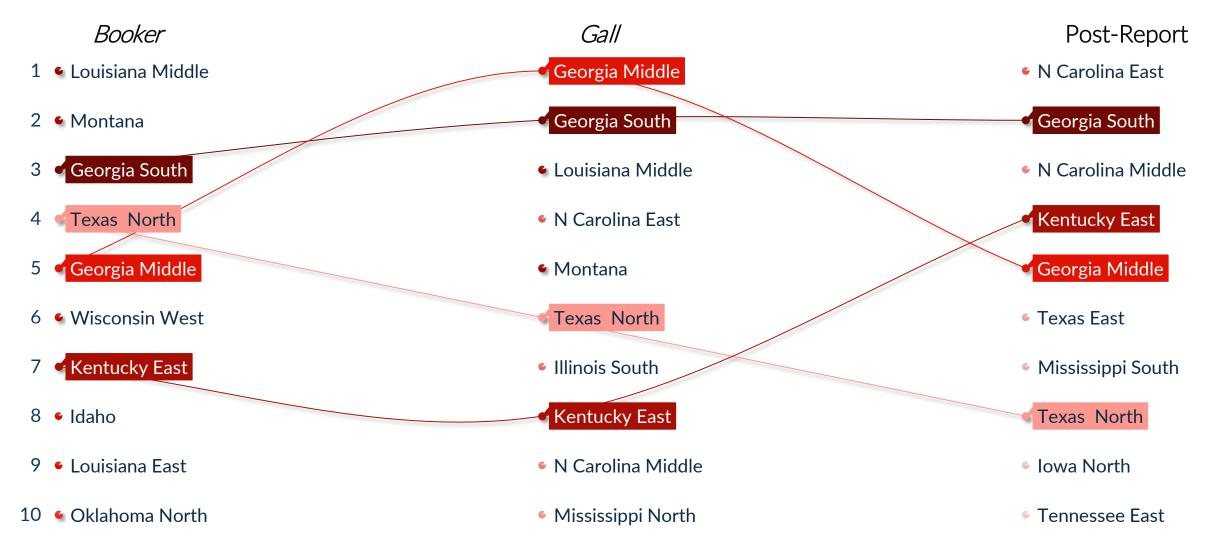




Inter-District Differences in Federal Sentencing Practices (January 2020)

For the full report, visit <u>https://www.ussc.gov/research/research-reports/inter-district-differences-federal-sentencing-practices</u>

USSG §2D1.1 - Furthest Above the Overall Average





Inter-District Differences in Federal Sentencing Practices (January 2020)

For the full report, visit https://www.ussc.gov/research/research-reports/inter-district-differences-federal-sentencing-practices

USSG §2K2.1 - Furthest Above the Overall Average

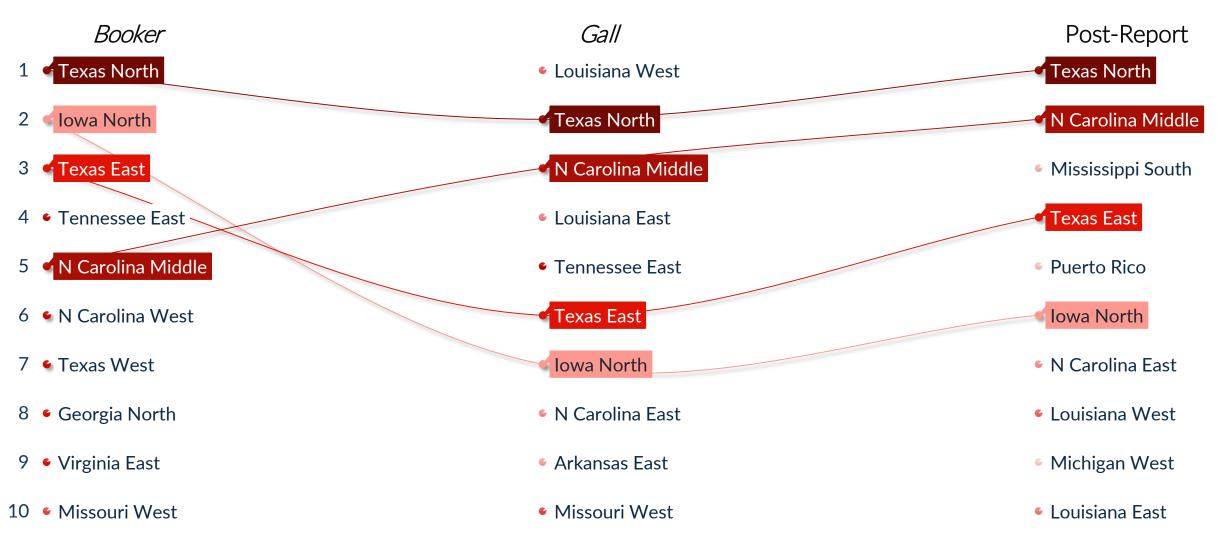




Inter-District Differences in Federal Sentencing Practices (January 2020)

For the full report, visit https://www.ussc.gov/research/research-reports/inter-district-differences-federal-sentencing-practices

USSG §2L1.2 - Furthest Above the Overall Average

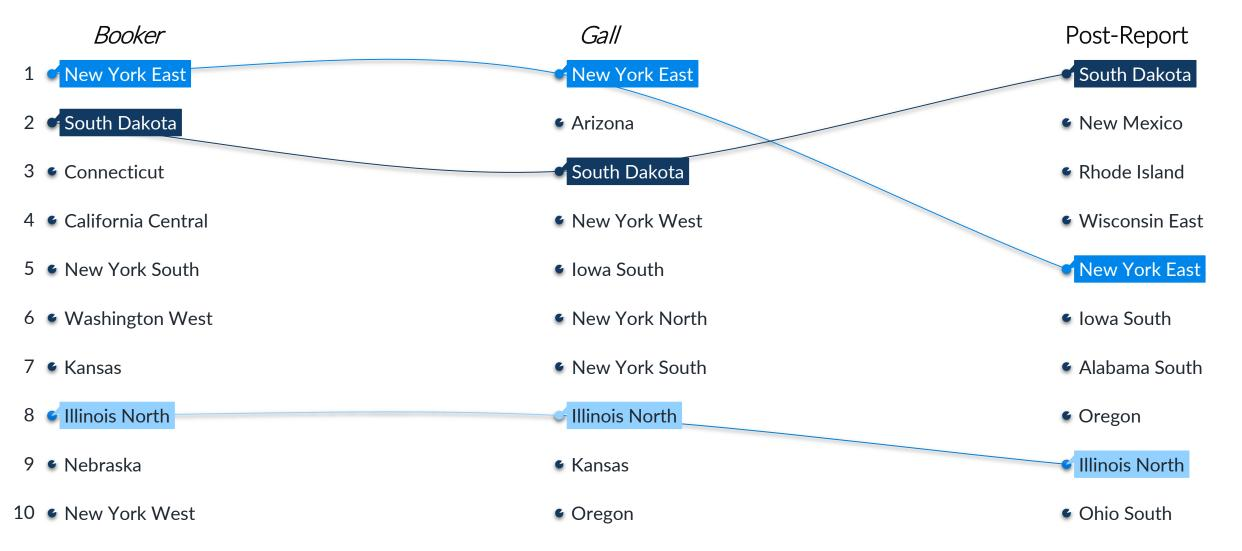




Inter-District Differences in Federal Sentencing Practices (January 2020)

For the full report, visit <u>https://www.ussc.gov/research/research-reports/inter-district-differences-federal-sentencing-practices</u>

USSG §2B1.1 - Furthest Below the Overall Average

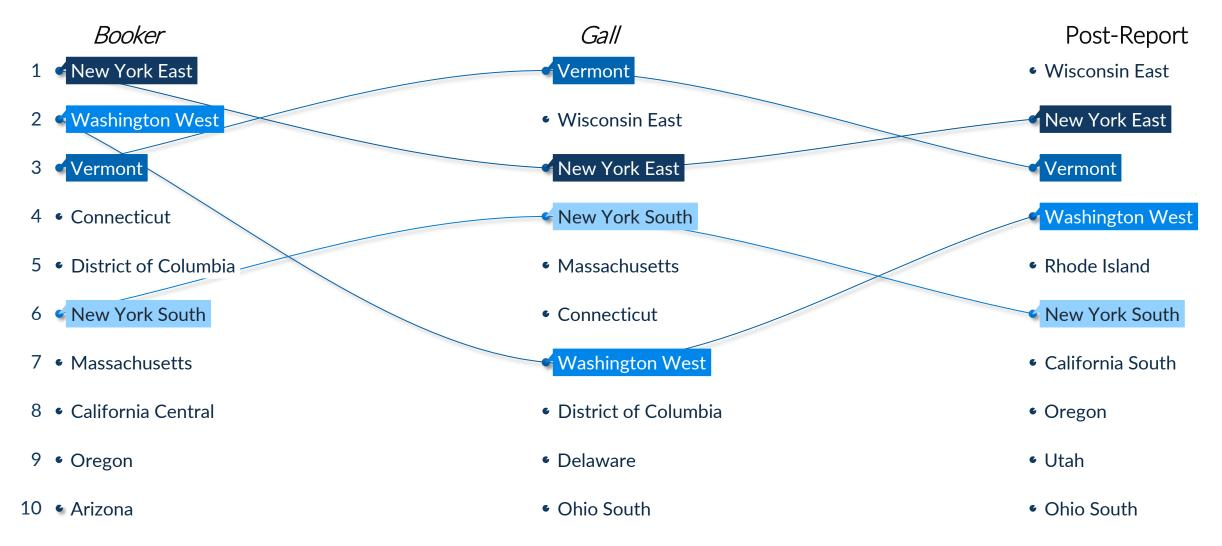




Inter-District Differences in Federal Sentencing Practices (January 2020)

For the full report, visit https://www.ussc.gov/research/research-reports/inter-district-differences-federal-sentencing-practices

USSG §2D1.1 - Furthest Below the Overall Average

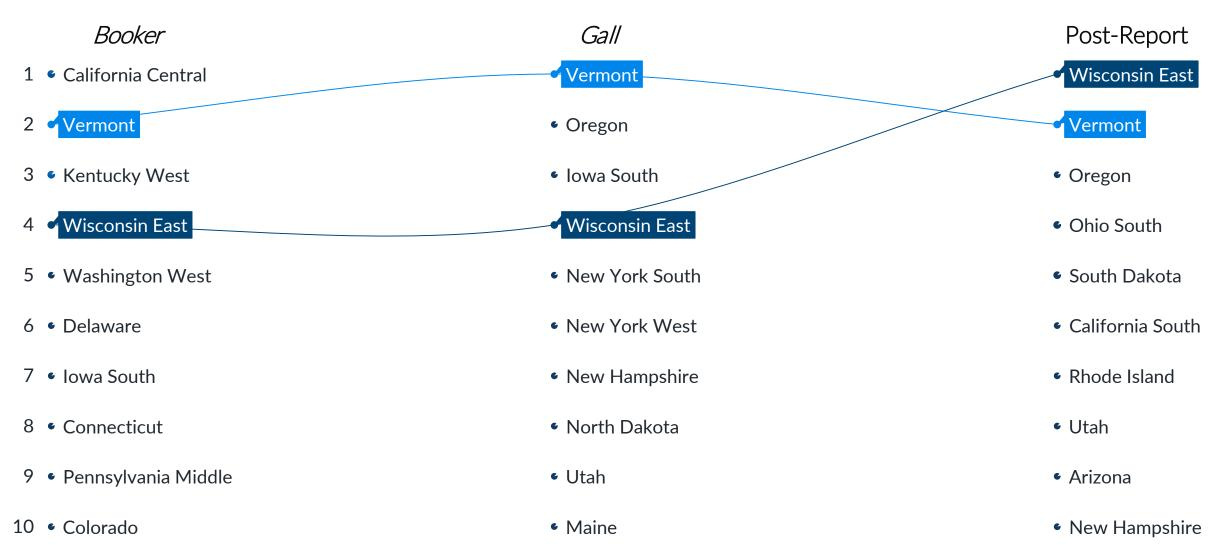




Inter-District Differences in Federal Sentencing Practices (January 2020)

For the full report, visit https://www.ussc.gov/research/research-reports/inter-district-differences-federal-sentencing-practices

USSG §2K2.1 - Furthest Below the Overall Average

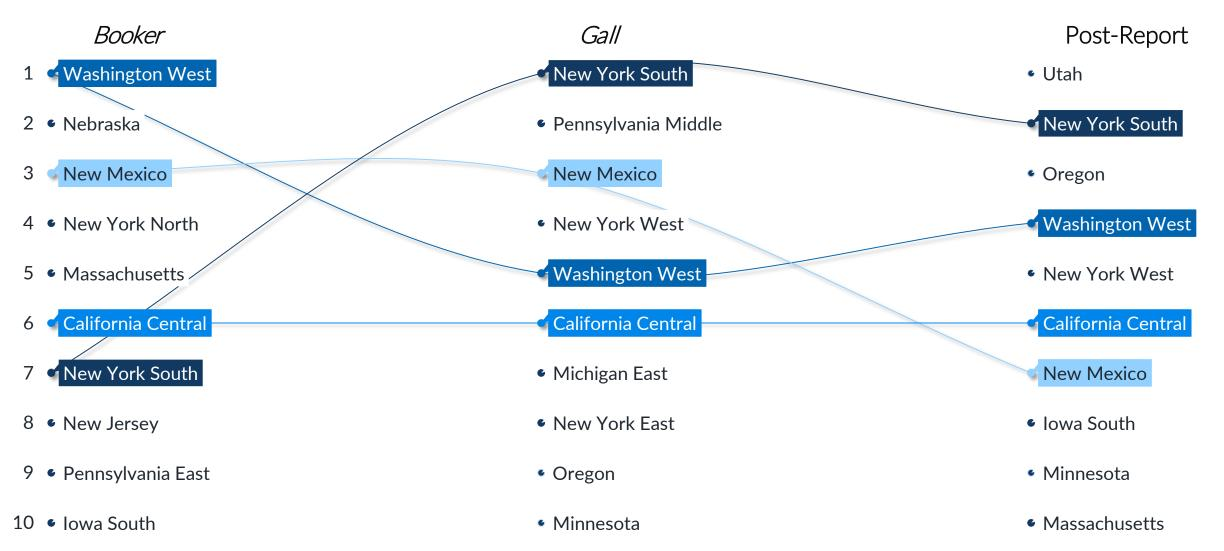




Inter-District Differences in Federal Sentencing Practices (January 2020)

For the full report, visit https://www.ussc.gov/research/research-reports/inter-district-differences-federal-sentencing-practices

USSG §2L1.2 - Furthest Below the Overall Average

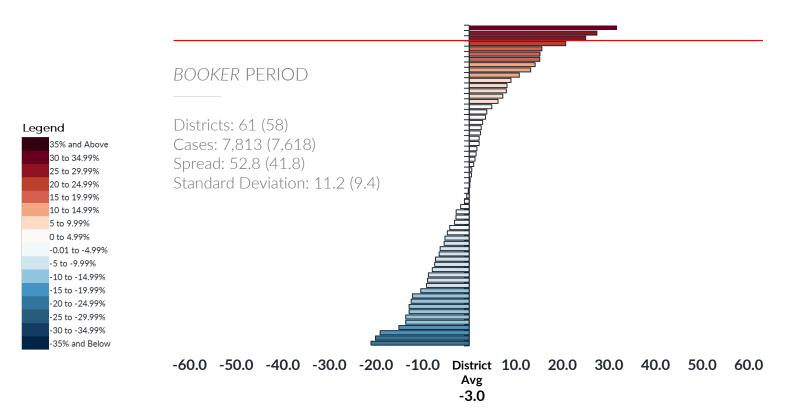




Inter-District Differences in Federal Sentencing Practices (January 2020)

For the full report, visit <u>https://www.ussc.gov/research/research-reports/inter-district-differences-federal-sentencing-practices</u>

USSG §2B1.1 – Statistical Outliers

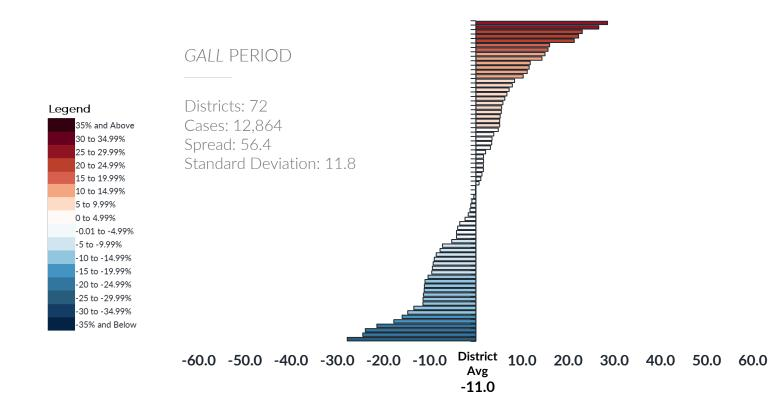




Inter-District Differences in Federal Sentencing Practices (January 2020)

For the full report, visit <u>https://www.ussc.gov/research/research-reports/inter-district-differences-federal-sentencing-practices</u>

USSG §2B1.1 – Statistical Outliers

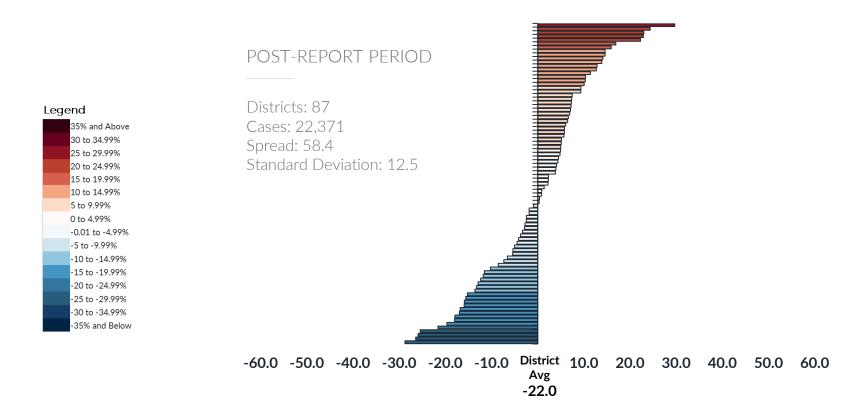




Inter-District Differences in Federal Sentencing Practices (January 2020)

For the full report, visit <u>https://www.ussc.gov/research/research-reports/inter-district-differences-federal-sentencing-practices</u>

USSG §2B1.1 – Statistical Outliers

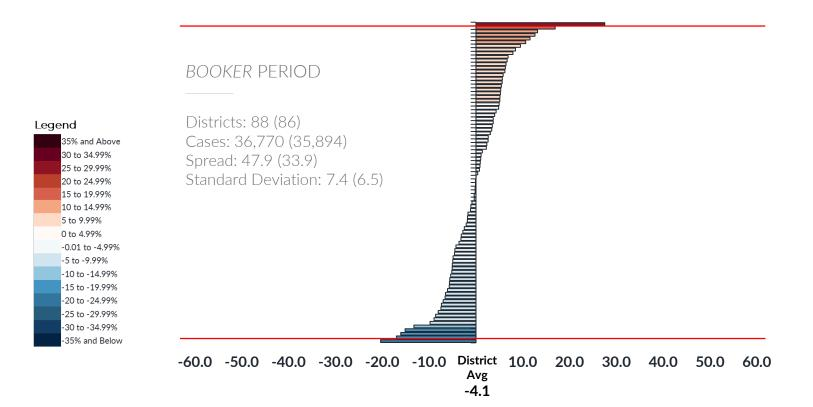




Inter-District Differences in Federal Sentencing Practices (January 2020)

For the full report, visit https://www.ussc.gov/research/research-reports/inter-district-differences-federal-sentencing-practices

USSG §2D1.1 – Statistical Outliers

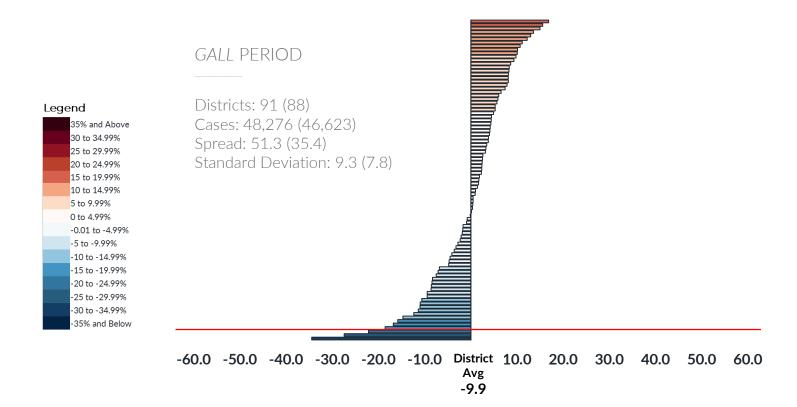




Inter-District Differences in Federal Sentencing Practices (January 2020)

For the full report, visit <u>https://www.ussc.gov/research/research-reports/inter-district-differences-federal-sentencing-practices</u>

USSG §2D1.1 – Statistical Outliers

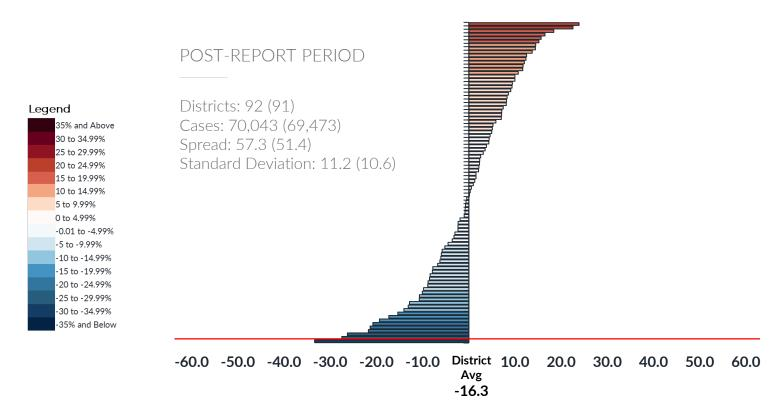




Inter-District Differences in Federal Sentencing Practices (January 2020)

For the full report, visit https://www.ussc.gov/research/research-reports/inter-district-differences-federal-sentencing-practices

USSG §2D1.1 – Statistical Outliers

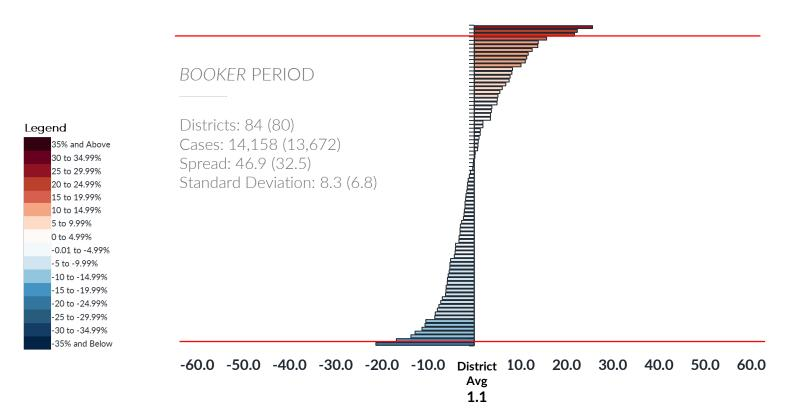




Inter-District Differences in Federal Sentencing Practices (January 2020)

For the full report, visit <u>https://www.ussc.gov/research/research-reports/inter-district-differences-federal-sentencing-practices</u>

USSG §2K2.1 – Statistical Outliers

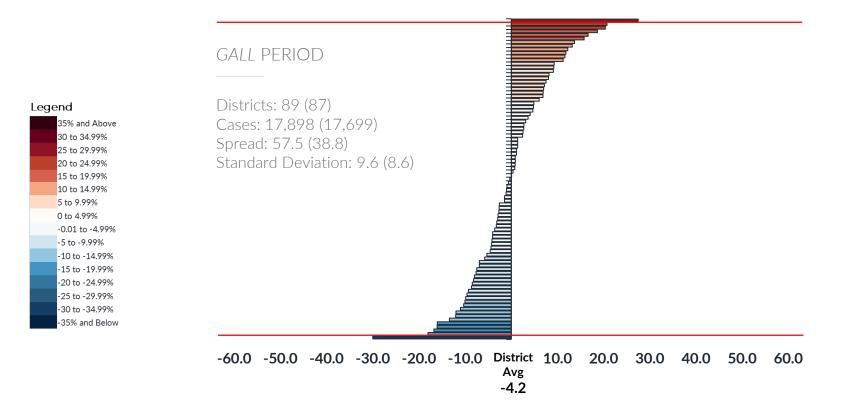




Inter-District Differences in Federal Sentencing Practices (January 2020)

For the full report, visit <u>https://www.ussc.gov/research/research-reports/inter-district-differences-federal-sentencing-practices</u>

USSG §2K2.1 – Statistical Outliers

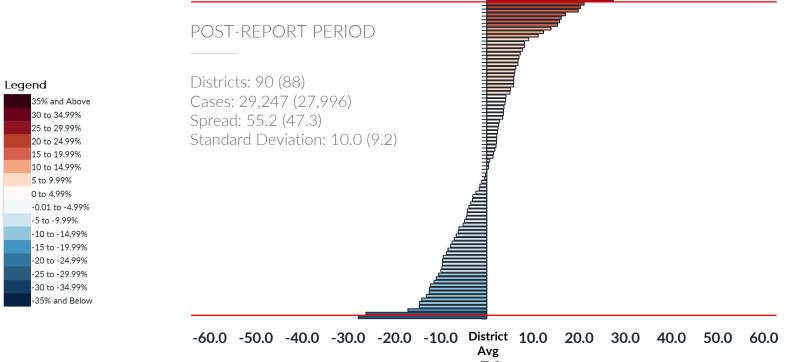




Inter-District Differences in Federal Sentencing Practices (January 2020)

For the full report, visit <u>https://www.ussc.gov/research/research-reports/inter-district-differences-federal-sentencing-practices</u>

USSG §2K2.1 – Statistical Outliers

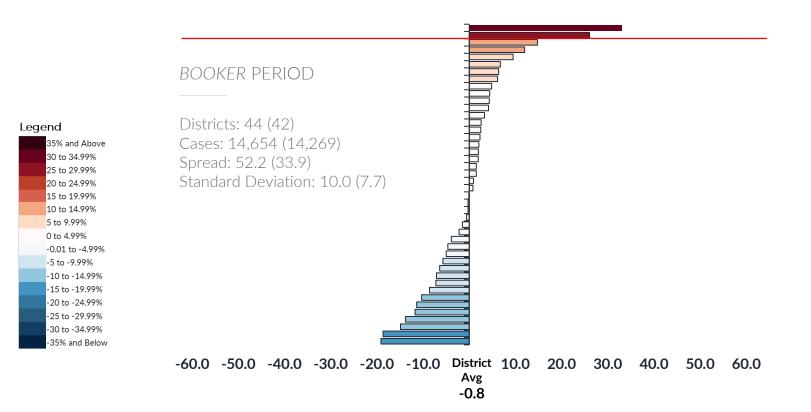




Inter-District Differences in Federal Sentencing Practices (January 2020)

For the full report, visit <u>https://www.ussc.gov/research/research-reports/inter-district-differences-federal-sentencing-practices</u>

USSG §2L1.2 – Statistical Outliers

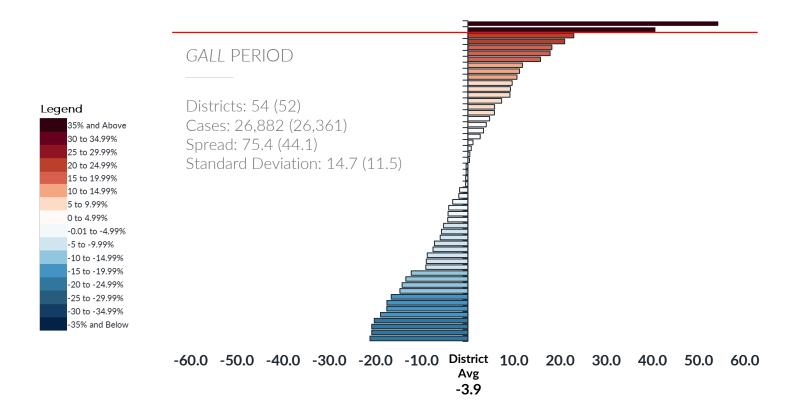




Inter-District Differences in Federal Sentencing Practices (January 2020)

For the full report, visit <u>https://www.ussc.gov/research/research-reports/inter-district-differences-federal-sentencing-practices</u>

USSG §2L1.2 – Statistical Outliers

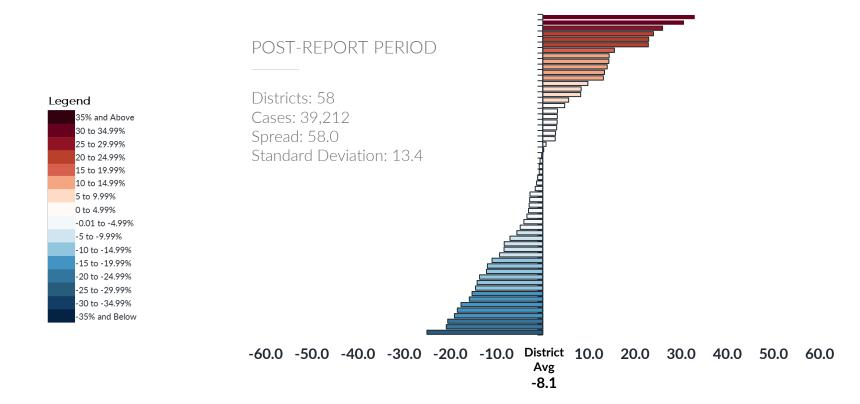




Inter-District Differences in Federal Sentencing Practices (January 2020)

For the full report, visit <u>https://www.ussc.gov/research/research-reports/inter-district-differences-federal-sentencing-practices</u>

USSG §2L1.2 – Statistical Outliers

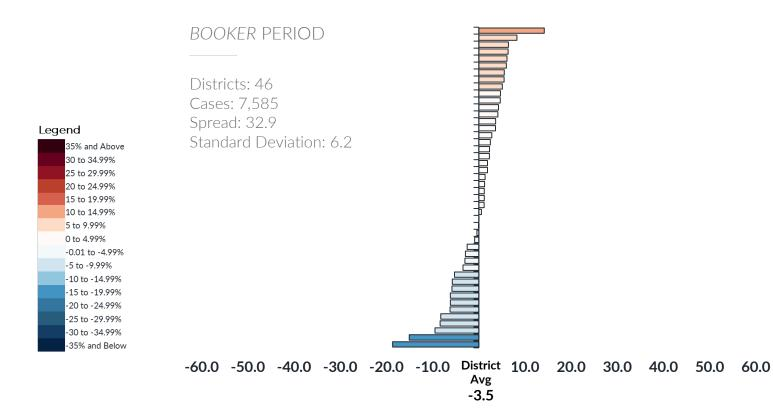




Inter-District Differences in Federal Sentencing Practices (January 2020)

For the full report, visit <u>https://www.ussc.gov/research/research-reports/inter-district-differences-federal-sentencing-practices</u>

USSG §2D1.1 – Powder Cocaine Analysis



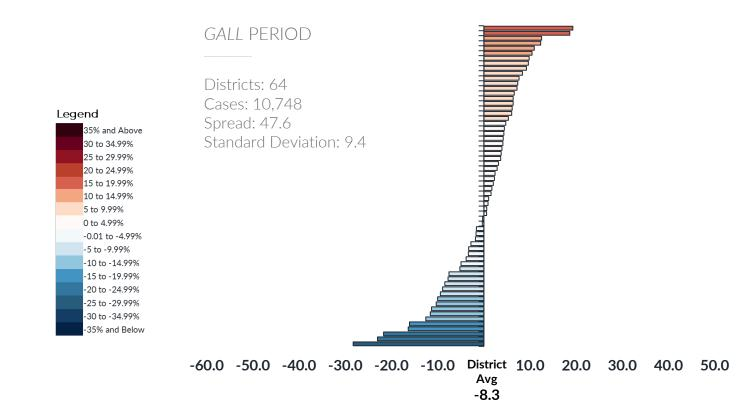


Inter-District Differences in Federal Sentencing Practices (January 2020)

For the full report, visit <u>https://www.ussc.gov/research/research-reports/inter-district-differences-federal-sentencing-practices</u>

USSG §2D1.1 – Powder Cocaine Analysis

60.0

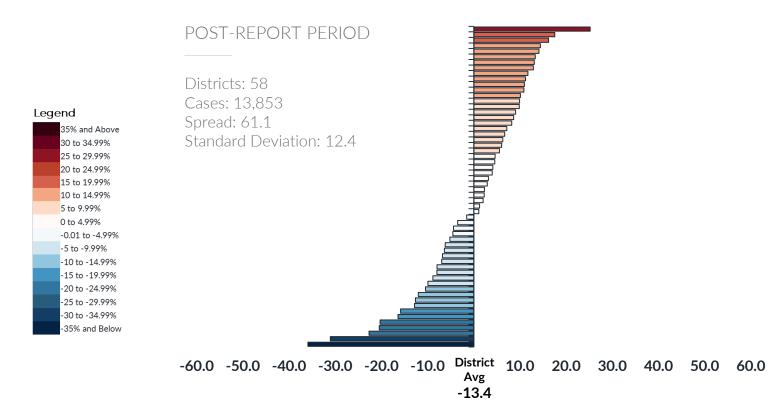




Inter-District Differences in Federal Sentencing Practices (January 2020)

For the full report, visit <u>https://www.ussc.gov/research/research-reports/inter-district-differences-federal-sentencing-practices</u>

USSG §2D1.1 – Powder Cocaine Analysis

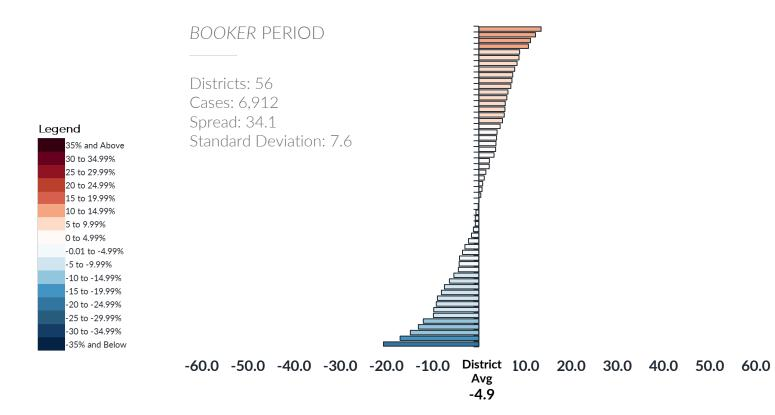




Inter-District Differences in Federal Sentencing Practices (January 2020)

For the full report, visit <u>https://www.ussc.gov/research/research-reports/inter-district-differences-federal-sentencing-practices</u>

USSG §2D1.1 – Crack Cocaine Analysis



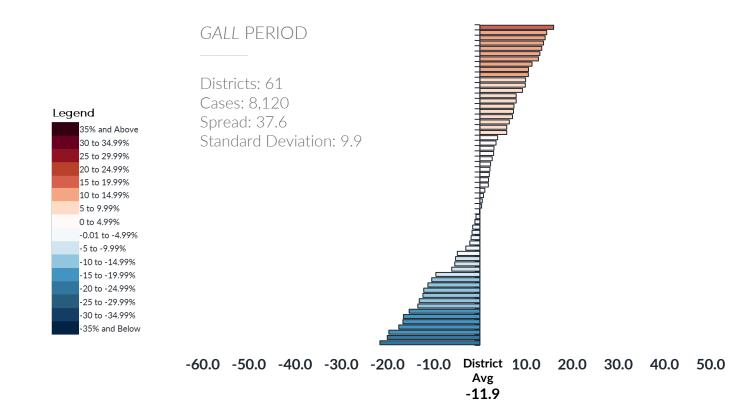


Inter-District Differences in Federal Sentencing Practices (January 2020)

For the full report, visit <u>https://www.ussc.gov/research/research-reports/inter-district-differences-federal-sentencing-practices</u>

USSG §2D1.1 – Crack Cocaine Analysis

60.0

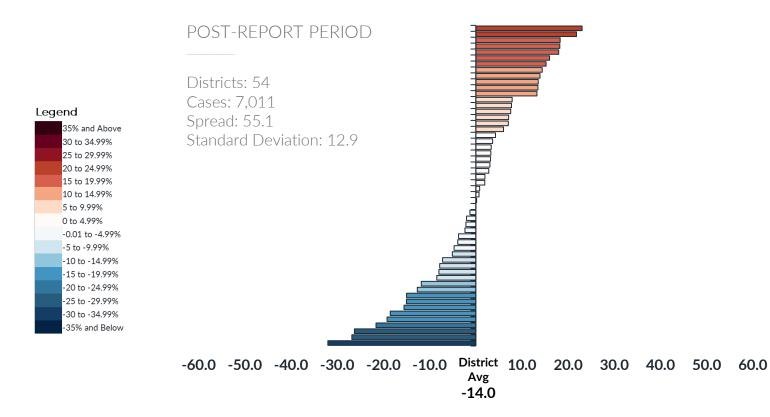




Inter-District Differences in Federal Sentencing Practices (January 2020)

For the full report, visit https://www.ussc.gov/research/research-reports/inter-district-differences-federal-sentencing-practices

USSG §2D1.1 – Crack Cocaine Analysis

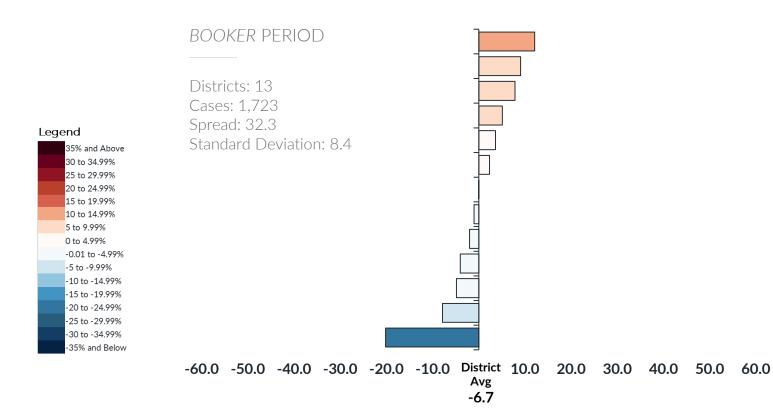




Inter-District Differences in Federal Sentencing Practices (January 2020)

For the full report, visit <u>https://www.ussc.gov/research/research-reports/inter-district-differences-federal-sentencing-practices</u>

USSG §2D1.1 – Heroin Analysis

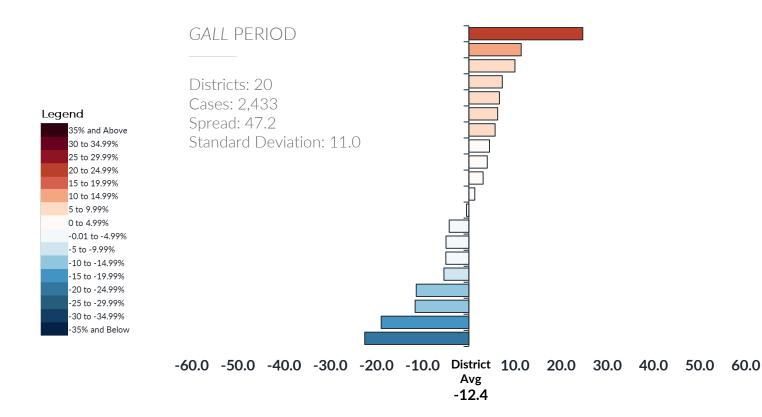




Inter-District Differences in Federal Sentencing Practices (January 2020)

For the full report, visit <u>https://www.ussc.gov/research/research-reports/inter-district-differences-federal-sentencing-practices</u>

USSG §2D1.1 – Heroin Analysis

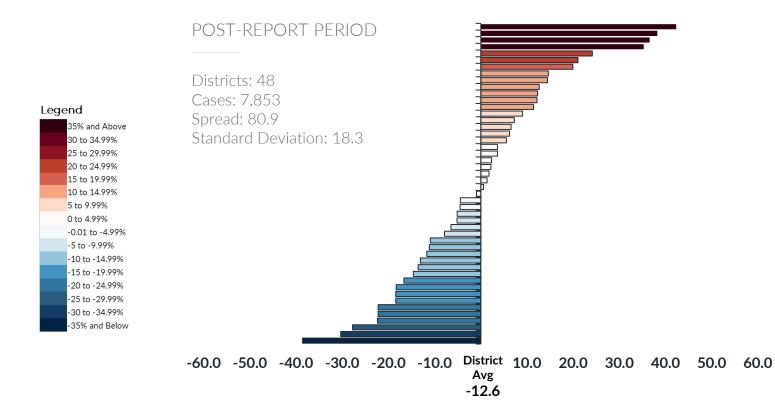




Inter-District Differences in Federal Sentencing Practices (January 2020)

For the full report, visit <u>https://www.ussc.gov/research/research-reports/inter-district-differences-federal-sentencing-practices</u>

USSG §2D1.1 – Heroin Analysis

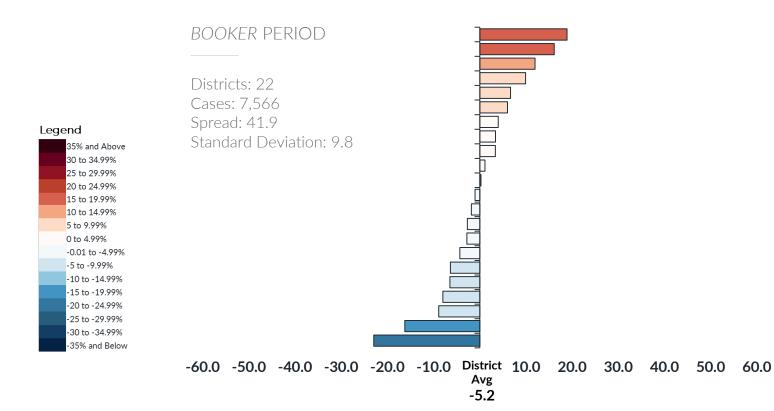




Inter-District Differences in Federal Sentencing Practices (January 2020)

For the full report, visit <u>https://www.ussc.gov/research/research-reports/inter-district-differences-federal-sentencing-practices</u>

USSG §2D1.1 – Marijuana Analysis

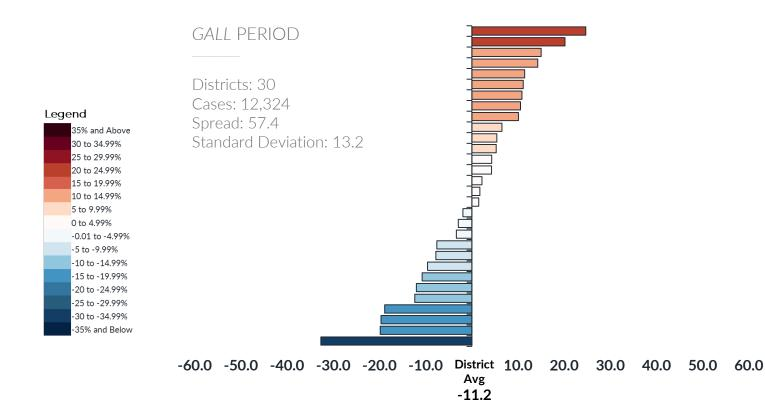




Inter-District Differences in Federal Sentencing Practices (January 2020)

For the full report, visit <u>https://www.ussc.gov/research/research-reports/inter-district-differences-federal-sentencing-practices</u>

USSG §2D1.1 – Marijuana Analysis

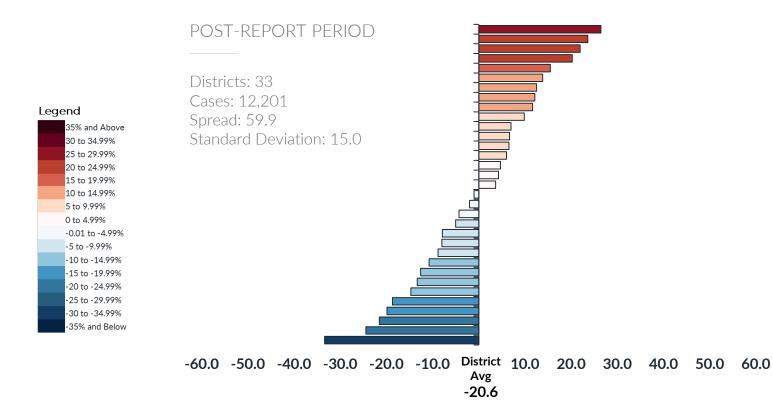




Inter-District Differences in Federal Sentencing Practices (January 2020)

For the full report, visit <u>https://www.ussc.gov/research/research-reports/inter-district-differences-federal-sentencing-practices</u>

USSG §2D1.1 – Marijuana Analysis

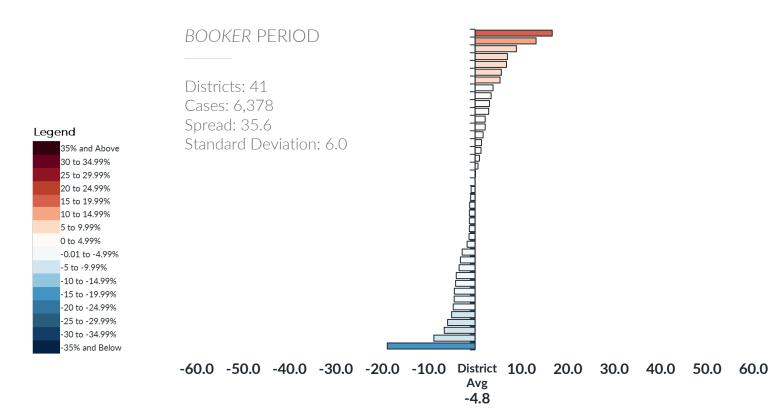




Inter-District Differences in Federal Sentencing Practices (January 2020)

For the full report, visit <u>https://www.ussc.gov/research/research-reports/inter-district-differences-federal-sentencing-practices</u>

USSG §2D1.1 – Methamphetamine Analysis

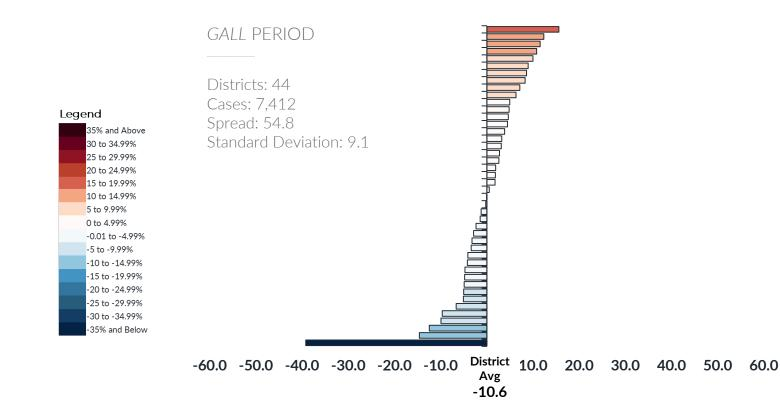




Inter-District Differences in Federal Sentencing Practices (January 2020)

For the full report, visit <u>https://www.ussc.gov/research/research-reports/inter-district-differences-federal-sentencing-practices</u>

USSG §2D1.1 – Methamphetamine Analysis

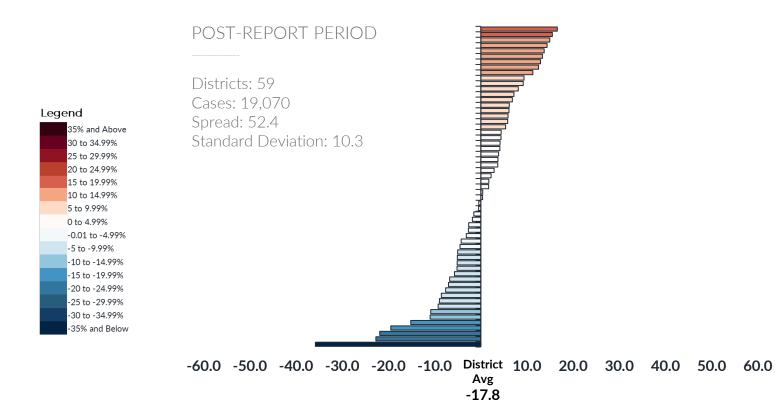




Inter-District Differences in Federal Sentencing Practices (January 2020)

For the full report, visit <u>https://www.ussc.gov/research/research-reports/inter-district-differences-federal-sentencing-practices</u>

USSG §2D1.1 – Methamphetamine Analysis

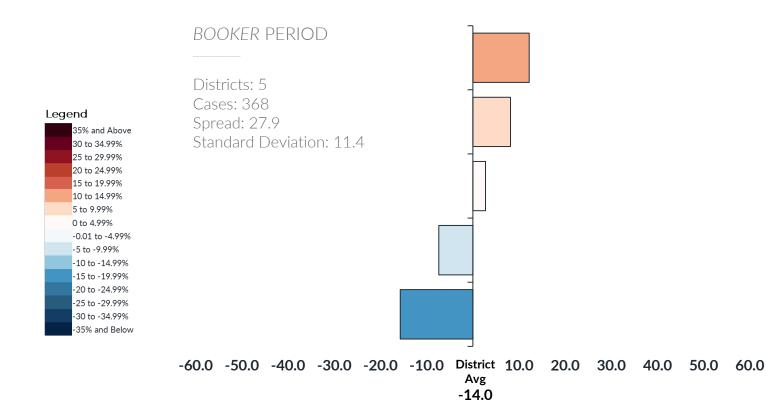




Inter-District Differences in Federal Sentencing Practices (January 2020)

For the full report, visit https://www.ussc.gov/research/research-reports/inter-district-differences-federal-sentencing-practices

USSG §2D1.1 – Other Drug Analysis

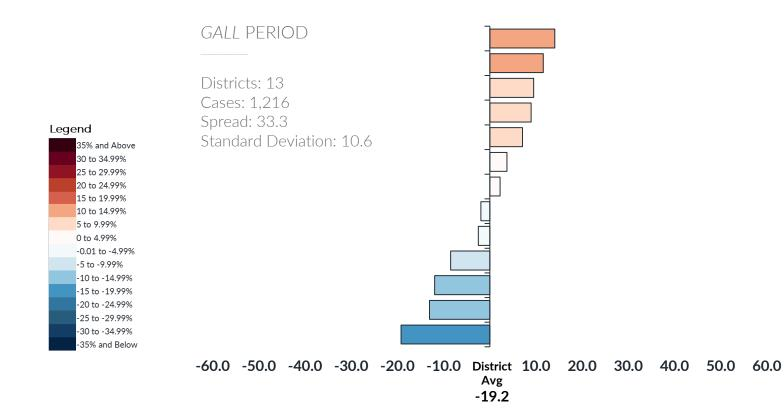




Inter-District Differences in Federal Sentencing Practices (January 2020)

For the full report, visit https://www.ussc.gov/research/research-reports/inter-district-differences-federal-sentencing-practices

USSG §2D1.1 – Other Drug Analysis

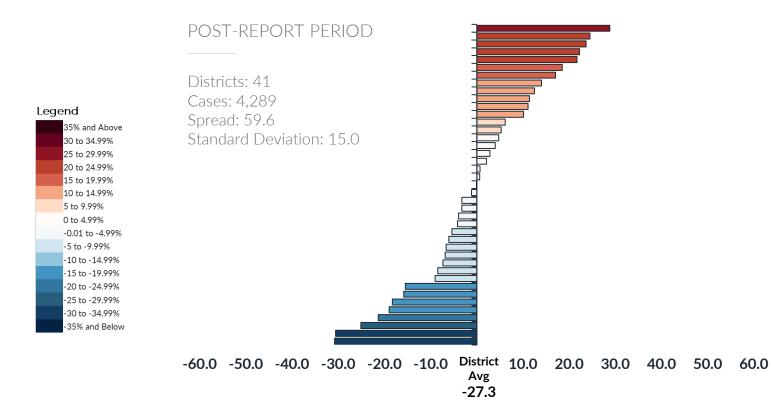




Inter-District Differences in Federal Sentencing Practices (January 2020)

For the full report, visit https://www.ussc.gov/research/research-reports/inter-district-differences-federal-sentencing-practices

USSG §2D1.1 – Other Drug Analysis





Inter-District Differences in Federal Sentencing Practices (January 2020)

| USS | USSG §2K2.1 Matched Analysis Booker Period | | | | | |
|-----|---|--------------|----------|--|--|--|
| CHC | FOL | N. Districts | N. Cases | | | |
| I | 12 | 15 | 393 | | | |
| III | 17 | 11 | 239 | | | |
| IV | 17 | 10 | 227 | | | |



Inter-District Differences in Federal Sentencing Practices (January 2020)

| US | USSG §2K2.1 Matched Analysis Gall Period | | | | | |
|-----|---|--------------|----------|--|--|--|
| СНС | FOL | N. Districts | N. Cases | | | |
| I | 12 | 22 | 552 | | | |
| III | 17 | 20 | 455 | | | |
| IV | 17 | 15 | 319 | | | |
| IV | 21 | 10 | 208 | | | |
| VI | 21 | 14 | 345 | | | |



Inter-District Differences in Federal Sentencing Practices (January 2020)

| | | JSSG §2K2.1 Matched Analysis Booker Period | | | | | USSG §2 | K2.1 Matched Gall Period | Analysis | |
|-----|-----|---|---------------|-------|--|-----|---------|-----------------------------|---------------|-------|
| СНС | FOL | N. Districts | N. Cases | SD | | CHC | FOL | N. Districts | N. Cases | SD |
| I | 12 | 15 | 393 | +13.8 | | I | 12 | 22 | 552 | +19.4 |
| III | 17 | 11 | 239 | +7.3 | | III | 17 | 20 | 455 | +10.7 |
| IV | 17 | 10 | 227 | +7.3 | | IV | 17 | 15 | 319 | +9.6 |
| | | Mean Standar | d Deviation = | +9.5 | | | | Mean Standard | d Deviation = | +13.2 |



Inter-District Differences in Federal Sentencing Practices (January 2020)

For the full report, visit https://www.ussc.gov/research/research-reports/inter-district-differences-federal-sentencing-practices

| Comparison of Primary and Matched Analyses | | | | | | | |
|--|------------------|----------------|---------------------|--|--|--|--|
| Guideline | Methodology | Change in Sta | andard Deviation | | | | |
| | | Booker to Gall | Gall to Post-Report | | | | |
| | Primary Analysis | + 1.3 | | | | | |
| USSG §2K2.1 | Matched Analysis | + 3.7 | | | | | |



Inter-District Differences in Federal Sentencing Practices (January 2020)

| USSG §2B1.1 Matched Analysis Booker Period | | | | | | USSG §2 | B1.1 Matched Gall Period | Analysis | |
|---|-----|--------------|---------------|-------|-----|---------|-----------------------------|---------------|-------|
| CHC | FOL | N. Districts | N. Cases | SD | CHC | FOL | N. Districts | N. Cases | SD |
| Ι | 12 | 20 | 503 | +13.6 | I | 12 | 32 | 747 | +19.1 |
| I | 13 | 18 | 404 | +11.7 | I | 13 | 31 | 785 | +16.0 |
| | | Mean Standar | d Deviation = | +12.7 | | | Mean Standar | d Deviation = | +17.6 |



Inter-District Differences in Federal Sentencing Practices (January 2020)

For the full report, visit <u>https://www.ussc.gov/research/research-reports/inter-district-differences-federal-sentencing-practices</u>

| | | Gall Period | | |
|-----|-----|---------------|---------------|-------|
| CHC | FOL | N. Districts | N. Cases | SD |
| I | 12 | 32 | 747 | +19.1 |
| I. | 13 | 31 | 785 | +16.0 |
| I | 15 | 10 | 233 | +17.7 |
| I | 16 | 8 | 189 | +12.8 |
| I | 18 | 7 | 160 | +9.2 |
| | | Mean Standard | d Deviation = | +15.0 |

USSG §2B1.1 Matched Analysis

USSG §2B1.1 Matched Analysis Post-Report Period

| CHC | FOL | N. Districts | N. Cases | SD |
|-----|-----|--------------|---------------|-------|
| I | 12 | 45 | 1,293 | +16.2 |
| I | 13 | 47 | 1,594 | +17.3 |
| I | 15 | 22 | 577 | +14.9 |
| I | 16 | 16 | 391 | +13.7 |
| I | 18 | 22 | 567 | +11.2 |
| | | Mean Standar | d Deviation = | +14.7 |



Inter-District Differences in Federal Sentencing Practices (January 2020)

| Comparison of Primary and Matched Analyses | | | | | | |
|--|------------------|----------------|---------------------|--|--|--|
| Guideline | Methodology | | ndard Deviation | | | |
| | | Booker to Gall | Gall to Post-Report | | | |
| | Primary Analysis | + 0.6 | + 0.7 | | | |
| USSG §2B1.1 | Matched Analysis | + 4.9 | - 0.3 | | | |



Inter-District Differences in Federal Sentencing Practices (January 2020)

For the full report, visit <u>https://www.ussc.gov/research/research-reports/inter-district-differences-federal-sentencing-practices</u>

USSG §2D1.1 Matched Analysis Booker Period

USSG §2D1.1 Matched Analysis Gall Period

| Drug | CHC | FOL | N. Districts | N. Cases | SD | Drug | CHC | FOL | N. Districts | N. Cases | SD |
|-----------|-----|-------|---------------|-------------|-------|-----------|-----|-------|---------------|-------------|-------|
| Cocaine | I | 11-20 | 15 | 567 | +9.8 | Cocaine | Ι | 11-20 | 26 | 945 | +16.8 |
| Cocaine | I | 21-30 | 56 | 3,792 | +8.2 | Cocaine | I | 21-30 | 67 | 4,836 | +9.9 |
| Crack | I | 21-30 | 34 | 995 | +9.4 | Crack | I | 21-30 | 39 | 1,236 | +12.2 |
| Crack | IV | 21-30 | 15 | 330 | +4.6 | Crack | IV | 21-30 | 16 | 349 | +5.8 |
| Crack | VI | 31-40 | 34 | 1,155 | +11.3 | Crack | VI | 31-40 | 47 | 1,633 | +12.9 |
| Heroin | I | 21-30 | 15 | 1,066 | +8.2 | Heroin | I | 21-30 | 24 | 1,274 | +8.9 |
| Marijuana | I | 11-20 | 20 | 4,004 | +9.3 | Marijuana | Ι | 11-20 | 22 | 6,333 | +21.4 |
| Marijuana | I. | 21-30 | 29 | 1,666 | +8.5 | Marijuana | I | 21-30 | 34 | 2,392 | +12.7 |
| Meth | I | 21-30 | 29 | 968 | +8.0 | Meth | Ι | 21-30 | 30 | 966 | +11.4 |
| | | | Mean Standard | Deviation = | +8.6 | | | | Mean Standard | Deviation = | +12.4 |



Inter-District Differences in Federal Sentencing Practices (January 2020)

For the full report, visit <u>https://www.ussc.gov/research/research-reports/inter-district-differences-federal-sentencing-practices</u>

USSG §2D1.1 Matched Analysis Gall Period

USSG §2D1.1 Matched Analysis Post-Report Period

| Drug | CHC | FOL | N. Districts | N. Cases | SD | Drug | CHC | FOL | N. Districts | N. Cases | SD |
|-----------|-----|-------|---------------|-------------|-------|-----------|-----|-------|---------------|-------------|-------|
| Cocaine | Ι | 11-20 | 26 | 945 | +16.8 | Cocaine | I | 11-20 | 36 | 1,801 | +16.2 |
| Cocaine | I | 21-30 | 67 | 4,836 | +9.9 | Cocaine | I | 21-30 | 57 | 5,749 | +13.1 |
| Cocaine | I | 31-40 | 24 | 1,454 | +8.4 | Cocaine | I | 31-40 | 22 | 2,068 | +11.4 |
| Crack | I | 21-30 | 39 | 1,236 | +12.2 | Crack | I | 21-30 | 26 | 673 | +15.8 |
| Crack | VI | 21-30 | 27 | 840 | +11.5 | Crack | VI | 21-30 | 38 | 1,101 | +13.6 |
| Crack | VI | 31-40 | 47 | 1,633 | +12.9 | Crack | VI | 31-40 | 34 | 905 | +16.0 |
| Heroin | I | 21-30 | 24 | 1,274 | +8.9 | Heroin | Ι | 21-30 | 43 | 2,392 | +14.4 |
| Marijuana | I | 11-20 | 22 | 6,333 | +21.4 | Marijuana | I | 11-20 | 28 | 5,501 | +20.0 |
| Marijuana | I | 21-30 | 34 | 2,392 | +12.7 | Marijuana | I | 21-30 | 24 | 2,095 | +16.2 |
| Meth | I | 21-30 | 30 | 966 | +11.4 | Meth | I | 21-30 | 38 | 1,952 | +12.7 |
| | | | Mean Standard | Deviation = | +12.6 | | | | Mean Standard | Deviation = | +14.9 |



Inter-District Differences in Federal Sentencing Practices (January 2020)

| Comparison of Primary and Matched Analyses | | | | | | |
|--|------------------|----------------|---------------------|--|--|--|
| Guideline | Methodology | | Indard Deviation | | | |
| | | Booker to Gall | Gall to Post-Report | | | |
| | Primary Analysis | + 1.9 | + 1.9 | | | |
| USSG §2D1.1 | Matched Analysis | + 3.8 | + 2.3 | | | |



Inter-District Differences in Federal Sentencing Practices (January 2020)

For the full report, visit <u>https://www.ussc.gov/research/research-reports/inter-district-differences-federal-sentencing-practices</u>

| Booker Period | | | | | | | |
|---------------|-----|---------------|---------------|-------|--|--|--|
| CHC | FOL | N. Districts | N. Cases | SD | | | |
| I | 12 | 15 | 393 | +13.8 | | | |
| Ш | 17 | 11 | 239 | +7.3 | | | |
| IV | 17 | 10 | 227 | +7.3 | | | |
| | | Mean Standard | d Deviation = | +9.5 | | | |

USSG §2K2.1 Matched Analysis

| USSG §2K2.1 Matched Analysis Gall Period | | | | | |
|---|-----|--------------|----------|-------|--|
| CHC | FOL | N. Districts | N. Cases | SD | |
| I | 12 | 22 | 552 | +19.4 | |
| Ш | 17 | 20 | 455 | +10.7 | |
| IV | 17 | 15 | 319 | +9.6 | |
| Mean Standard Deviation = | | | +13.2 | | |



Inter-District Differences in Federal Sentencing Practices (January 2020)

For the full report, visit <u>https://www.ussc.gov/research/research-reports/inter-district-differences-federal-sentencing-practices</u>

| CHC | FOL | N. Districts | N. Cases | SD |
|-----|-------|--------------|----------|-------|
| I | 12 | 22 | 552 | +19.4 |
| Ш | 17 | 20 | 455 | +10.7 |
| IV | 17 | 15 | 319 | +9.6 |
| IV | 21 | 10 | 208 | +6.1 |
| VI | 21 | 14 | 345 | +6.7 |
| | +10.5 | | | |

USSG §2K2.1 Matched Analysis

USSG §2K2.1 Matched Analysis Post-Report Period

| СНС | FOL | N. Districts | N. Cases | SD |
|-----|-----|--------------|---------------|-------|
| I | 12 | 18 | 623 | +25.5 |
| Ш | 17 | 33 | 1,055 | +14.2 |
| IV | 17 | 32 | 799 | +10.9 |
| IV | 21 | 26 | 599 | +11.4 |
| VI | 21 | 24 | 651 | +11.6 |
| | | Mean Standar | d Deviation = | +14.7 |



Inter-District Differences in Federal Sentencing Practices (January 2020)

| Comparison of Primary and Matched Analyses | | | | |
|--|------------------|----------------|---------------------|--|
| Guideline Methodology Change in Standard Deviation | | | | |
| | | Booker to Gall | Gall to Post-Report | |
| USSG §2K2.1 | Primary Analysis | + 1.3 | + 0.4 | |
| | Matched Analysis | + 3.7 | + 4.2 | |



Inter-District Differences in Federal Sentencing Practices (January 2020)

| | USSG §2L1.2 Matched Analysis Booker Period | | | | USSG §2 | L1.2 Matched <i>Gall</i> Period | Analysis | | |
|-----|---|--------------|---------------|-------|---------|------------------------------------|--------------|---------------|-------|
| CHC | FOL | N. Districts | N. Cases | SD | CHC | FOL | N. Districts | N. Cases | SD |
| П | 21 | 15 | 969 | +8.6 | П | 21 | 24 | 1,720 | +13.9 |
| Ш | 21 | 26 | 1,767 | +9.2 | Ш | 21 | 35 | 3,043 | +9.9 |
| IV | 21 | 17 | 1,173 | +9.4 | IV | 21 | 26 | 1,985 | +12.5 |
| V | 21 | 10 | 593 | +9.4 | V | 21 | 15 | 956 | +11.1 |
| VI | 21 | 13 | 668 | +10.7 | VI | 21 | 13 | 830 | +12.0 |
| | | Mean Standar | d Deviation = | +9.5 | | | Mean Standar | d Deviation = | +11.9 |



Inter-District Differences in Federal Sentencing Practices (January 2020)

For the full report, visit <u>https://www.ussc.gov/research/research-reports/inter-district-differences-federal-sentencing-practices</u>

| | | Gall Period | · | |
|---------------------------|-----|--------------|----------|-------|
| CHC | FOL | N. Districts | N. Cases | SD |
| П | 21 | 24 | 1,720 | +13.9 |
| III | 10 | 21 | 3,908 | +22.3 |
| III | 21 | 35 | 3,043 | +9.9 |
| IV | 10 | 15 | 2,916 | +19.9 |
| IV | 21 | 26 | 1,985 | +12.5 |
| V | 10 | 10 | 1,448 | +25.8 |
| Mean Standard Deviation = | | | | +17.4 |

USSG §2L1.2 Matched Analysis

USSG §2L1.2 Matched Analysis Post-Report Period

| CHC | FOL | N. Districts | N. Cases | SD |
|-----|-----|--------------|---------------|-------|
| П | 21 | 22 | 2,796 | +12.9 |
| Ш | 10 | 36 | 6,774 | +14.7 |
| Ш | 21 | 33 | 4,148 | +11.6 |
| IV | 10 | 19 | 3,747 | +19.2 |
| IV | 21 | 20 | 2,189 | +11.9 |
| V | 10 | 12 | 2,034 | +15.1 |
| | | Mean Standar | d Deviation = | +14.2 |



Inter-District Differences in Federal Sentencing Practices (January 2020)

| Comparison of Primary and Matched Analyses | | | | |
|--|------------------|----------------|---------------------|--|
| Guideline | ndard Deviation | | | |
| | | Booker to Gall | Gall to Post-Report | |
| USSG §2L1.2 | Primary Analysis | + 4.7 | - 1.3 | |
| | Matched Analysis | + 2.4 | - 3.2 | |



Inter-District Differences in Federal Sentencing Practices (January 2020)

| Comparison of Primary and Matched Analyses | | | | | |
|--|------------------|------------------------------|---------------------|--|--|
| Guideline | Methodology | Change in Standard Deviation | | | |
| | | Booker to Gall | Gall to Post-Report | | |
| | Primary Analysis | + 0.6 | + 0.7 | | |
| USSG §2B1.1 | Matched Analysis | + 4.9 | - 0.3 | | |
| | Primary Analysis | + 1.9 | + 1.9 | | |
| USSG §2D1.1 | Matched Analysis | + 3.8 | + 2.3 | | |
| | Primary Analysis | + 1.3 | + 0.4 | | |
| USSG §2K2.1 | Matched Analysis | + 3.7 | + 4.2 | | |
| USSG §2L1.2 | Primary Analysis | + 4.7 | - 1.3 | | |
| | Matched Analysis | + 2.4 | - 3.2 | | |