Comparative Perspectives on Sentencing Severity and Sentencing Alternatives

Richard S. Frase


University of Minnesota

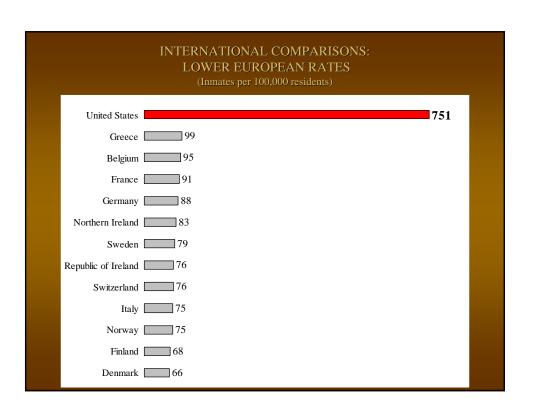
Symposium on Alternatives to Incarceration U.S. Sentencing Commission July 14-15, 2008

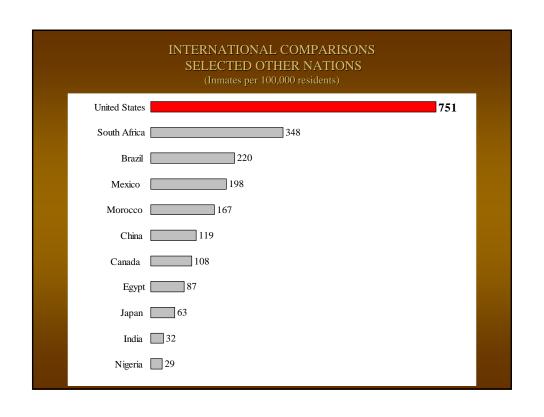
Prison Population Rates

per 100,000 national population in the U.S., Europe, and Selected Other Nations

Source: World Prison Brief, Int'l Centre for Prison Studies, King's College, London http://www.kcl.ac.uk/depsta/law/research/icps/worldbrief/ - visited on 06/12/08







Results of Early Studies Comparing German with U.S. Sentencing

Source: Richard S. Frase, "Sentencing in Germany and the U.S.: Comparing Äpfel with Apples," Max Planck Instit. for Foreign & International Criminal Law (Freiburg in Breisgau, 2001), Table 1

Lynch 1988 and 1993: Estimated Custody-sentence frequency (as a percent of persons charged), custody duration (time served, in months), and a Combined Frequency-Duration Measure

	Ge	rmany (1984)	U.S. (1982)
Homicide	Frequency	.766	.706
	Duration	57.0	60.7
	Freq x Duration	43.7	42.9
Robbery	Frequency	.215	.364
	Duration	39.6	24.5
	Freq x Duration	8.5	8.9
Burglary + theft	Frequency	.042	.118
	Duration	15.2	11.5
	Freq x Duration	.64	1.36

Feeney 1998: Custody Sentences Longer Than 1 year (plus death sentences),
As a Percent of Police Suspects/ Arrests,
and as a Percent of Persons Convicted

	base:	(West) Ge suspects	rmany (1993) convictions	U.S. (19 arrests	992-93) convictions
Willful homicide		42%	93%	32%	96%
Forcible Rape		15%	57%	15%	66%
Robbery		14%	47%	24%	70%
Aggravated Assault		1%	6%	4%	32%
Burglary		5%	13%	14%	44%
Serious theft		1%	9%	7%	39%
Drug offenses		4%	12%	9%	38%

German vs U.S. Sentences Imposed for Selected Crimes in 1996-97

Source: Frase 2001 (Sentencing in Germany & the United States), table 2

Property Crimes

Germany (excl. Eastern States) (1997)

U.S. (1996)

(most serious penalty)					
fine only % p	robation % inc	carceration	% incarceration		
23%	43%	34%	71%		
85%*	10%*	6%*	unknown		
37%	38%	26%	63%		
85%*	12%*	3%*	47%		
76%*	17%*	7%*	55%		
	fine only % p 23% 85%* 37% 85%*	fine only % probation % inc 23% 43% 85%* 10%* 37% 38% 85%* 12%*	fine only % probation % incarceration 23% 43% 34% 85%* 10%* 6%* 37% 38% 26% 85%* 12%* 3%*		

^{*} For these crimes German figures probably include many offenses which would be misdemeanors, or not criminal violations, in the United States.

Other crimes

	Germany (ı	U.S. (1996)		
<u>offense</u>	% fine only	% probation	% incarceration	% incarceration
drugs – total	51%	31%	18%	73%
possession	79%	14%	8%	70%
dealing	45%	35%	21%	74%
drunk driving**	90%**	8%**	2%**	10% -100%
all non-traffic	77%	15%	8%	unknown

^{**} German figures exclude many offenses which were charged as non-criminal (fine-only) violations.

Defendants Charged, Dismissed, or Convicted in Germany, 1997 (excluding Eastern States)

Source: Frase 2001 (Sentencing in Germany & the United States), table 3

Initial Prosecution Decisions

Estimated # of Defendants

dismissal with conditions (excl. traffic) 141,121*

dismissal without conditions 533,641*

dismissal for lack of evidence, death, etc. 1,027,472

prosecuted (incl. penal orders; excl. traffic) 755,946

Decisions by Local and **District Courts**

Estimated # of Defendants

53,973* dismissal with conditions (excl. traffic) dismissal without conditions 37,542* juvenile law dismissals (with or without conditions) 46,618* dismissal for lack of evidence, death, etc. 18,941

acquittals (excl. traffic) 21,440

convictions (excl. traffic) 530,311

Sub-total: non-evidence-based dismissals (* figures, 812,895 including prosecution decisions, previous slide)

^{*} Included in subtotal (next slide)

Police Data on Drug Crimes and Types in Germany and the U.S.

Source: Frase 2001 (Sentencing in Germany & the United States), table 4

Trafficking and Possession Charges, by Drug Type

	Germany (1996) % of matters <u>investigated</u>	U.S. (1995) % of persons <u>arrested</u>
Trafficking : heroin or cocaine	35.1% 15.3%	24.9% 14.7%
marijuana	13.7%	5.8%
other illegal drugs	6.1%	4.4%
Possession:	63.0%	75.1%
heroin or cocaine	23.7%	27.8%
marijuana	29.7%	34.1%
other illegal drugs	9.6%	13.3%
other not specified	1.9%	0

All Charges, By Drug Type

	Germany (1996) % of matters investigated	U.S. (1995) % of persons arrested
heroin or cocaine	39.0%	42.5%
marijuana	43.4%	39.9%
other illegal drugs	15.6%	17.7%
not specified	1.9%	0

Prior Records of Sentenced Offenders in Germany (excl. Eastern States) and the U.S. in 1996-97

Source: Frase 2001 (Sentencing in Germany & the United States), table 6

Offenders Sentenced for Burglary

% of defendants with at least one prior convictions one 2 3-4 5+

Germany 74 11 9 14 40

U.S. 72 12 12 17 32

Most serious prior sentence/ conviction:

Germany: % with prior custody sentence(s) of 6 months or more: 36%

U.S.: % with one or more prior violent felonies convictions: 16%

Offenders Sentenced for Theft

 % of defendants with at least one prior conviction
 % with indicated number of prior convictions one
 2 3-4 5+

 Germany all thefts 57 serious thefts
 57 15 9 10 23 serious thefts
 13 8 12 35

 U.S. (felonies)
 66 14 7 14 31

Most serious prior sentence/ conviction:

Germany: % with prior custody sentence(s) of 6 months or more:

all thefts 17% serious thefts 29%

U.S.: % with one or more prior violent felonies convictions: 13%

Offenders Sentenced for Drugs

% of defendants with at least one prior convictions one $\frac{2}{3-4}$ $\frac{3-4}{5+}$ Germany 63 14 10 13 26

U.S. 67 16 12 14 25

Most serious prior sentence/ conviction:

Germany: % with prior custody sentence(s) of 6 months or more: 24%

U.S.: % with one or more prior violent felonies convictions: 12%

German and U.S. Incarceration Rates, by Offense

Source: Frase 2001 (Sentencing in Germany & the United States), table 8

Sentenced adult inmates as a percent of adults charged by police with that crime in the previous calendar year

	(1996-1997) Adult Suspects)	U.S. (1995-1996) (Percent of Adult Arrests)	
Burglary	<u>%</u> 8.3	<u>%</u> 51.6	
theft	1.5	8.8	
drugs	6.0	22.8	
drunk driving	0.8	3.5	