

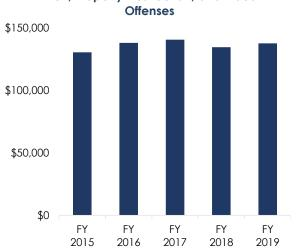
# Quick Facts 🔟 🖄

— Theft, Property Destruction, and Fraud Offenses —

### Fiscal Year 2019

- IN FY 2019, 76,538 CASES WERE REPORTED TO THE U.S. SENTENCING COMMISSION.
- 5,707 INVOLVED THEFT, PROPERTY DESTRUCTION, AND FRAUD.<sup>1,2</sup>
  - ► THEFT, PROPERTY DESTRUCTION, AND FRAUD OFFENSES HAVE DECREASED BY 27.4% SINCE FY 2015.





# Median Loss for Theft, Property Destruction, and Fraud

## Offender and Offense Characteristics

- 69.1% of theft, property destruction, and fraud offenders were men.
- 43.1% were White, 29.0% were Black, 21.3% were Hispanic, and 6.7% were Other races.
- Their average age was 43 years.
- 84.4% were United States citizens.
- 69.6% had little or no prior criminal history (Criminal History Category I).
- The median loss for these offenses was \$137,500.
  - ◆ 52.0% involved loss amounts of \$150,000 or less.<sup>3</sup>
  - 85.3% involved loss amounts of \$1.5 million or less.
- Sentences were increased for:
  - The number of victims or the extent of harm to them (32.9%);
  - Sophisticated means used to execute or conceal the offense (17.8%);<sup>4</sup>
  - Using an unauthorized means of identification (15.3%);
  - Abusing a public position of trust or using a special skill (17.8%);
  - Leadership or supervisory role in the offense (10.7%); and
  - Obstructing or impeding the administration of justice (4.5%).
- Sentences were decreased for:
  - Minor or minimal participation in the offense (4.5%).
- The top five districts for theft, property destruction, and fraud offenders were:
  - Southern District of Florida (375);
  - Southern District of New York (287);
  - Central District of California (272);
  - Middle District of Florida (197); and
  - District of South Carolina (152).

# Punishment

- The average sentence for theft, property destruction, and fraud offenders was 23 months.
- 74.6% of were sentenced to prison.
- 12.7% were convicted of an offense carrying a mandatory minimum penalty; of those offenders, 21.0% were relieved of that penalty.

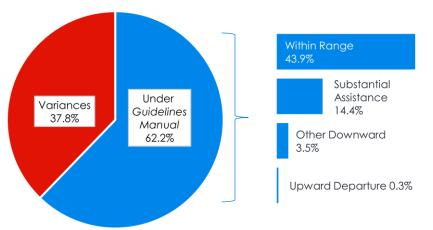


www.ussc.gov pubaffairs@ussc.gov @theusscgov

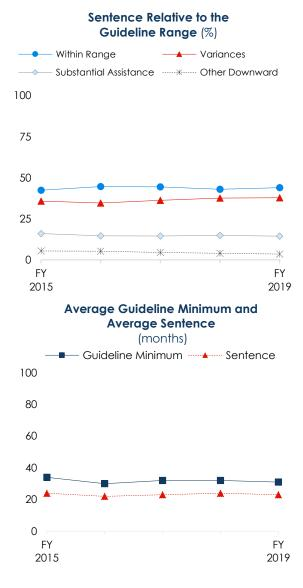
#### - Theft, Property Destruction, and Fraud Offenses -

### Sentences Relative to the Guideline Range

- Of the 62.2% of theft, property destruction, and fraud offenders sentenced under the Guidelines Manual:
  - 70.5% were sentenced within the guideline range.
  - 23.1% received a substantial assistance departure.
    Their average sentence reduction was 63.3%.
  - 5.6% received some other downward departure.
    - ♦ Their average sentence reduction was 55.5%.
- 37.8% received a variance; of those offenders:
  - 95.2% received a downward variance.
    Their average sentence reduction was 54.1%.
  - 4.8% received an upward variance.
    - ♦ Their average sentence increase was 81.2%.
- The average guideline minimum and average sentence imposed have decreased slightly over the past five years.
  - The average guideline minimum decreased from 34 months in fiscal year 2015 to 31 months in fiscal year 2019.
  - The average sentence imposed decreased from 24 months in fiscal year 2015 to 23 months in fiscal year 2019.



#### Sentence Imposed Relative to the Guideline Range FY 2019



Cases with incomplete sentencing information were excluded from the analysis.

<sup>2</sup> Theft, Property Destruction, and Fraud offenses include cases in which the offender was sentenced under §2B1.1 (Larceny, Embezzlement, and Other Forms of Theft; Offenses Involving Stolen Property; Property Damage or Destruction; Fraud and Deceit; Forgery; Offenses Involving Altered or Counterfeit Instruments Other than Counterfeit Bearer Obligations of the United States).

<sup>3</sup> The Loss Table and Victims Table were amended effective Nov 1, 2001 and November 1, 2015.

4 The Sophisticated Means adjustment was amended effective November 1, 2015.