- THERE WERE 71,003 CASES REPORTED TO THE UNITED STATES SENTENCING COMMISSION IN FISCAL YEAR 2015.
- ► OF THESE CASES, 7,724 INVOLVED THEFT, PROPERTY DESTRUCTION, OR FRAUD. 1
- THESE OFFENDERS WERE SENTENCED UNDER SECTION 2B1.1 OF THE U.S. SENTENCING COMMISSION'S GUIDELINES MANUAL.

# Quick Facts

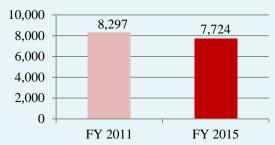
# Theft, Property Destruction, and Fraud Offenses<sup>1</sup>

In fiscal year 2015, there were 7,724 §2B1.1 offenders, who accounted for 12.2% of all offenders sentenced under the guidelines. The number of §2B1.1 offenders decreased from fiscal years 2011 to 2015.

# Offender and Offense Characteristics

- In fiscal year 2015, approximately two-thirds of offenders sentenced under §2B1.1 were male (66.6%).
- Nearly half were White (44.8%) followed by Black (32.9%), Hispanic (15.8%), and Other Races (6.5%).
- The average age of these offenders at sentencing was 43 years.
- The majority of §2B1.1 offenders were United States citizens (88.6%).
- The majority of §2B1.1 offenders had little or no prior criminal history (71.3% of these offenders were assigned to Criminal History Category I).
- The median loss for these offenses was \$130,301.
  - ♦ 79.3% of §2B1.1 offenses involved loss amounts of \$1 million or less.
  - ♦ 48.8% of §2B1.1 offenses involved loss amounts of \$120,000 or less.
- Sentences for §2B1.1 offenders were increased for:
  - 27.8% of offenders because of the number of victims:
    - ♦ 13.6% involved 10 or more victims or mass-marketing;
    - ♦ 8.5% involved 50 or more victims; and
    - ♦ 5.7% involved 250 or more victims.
  - ♦ 16.5% of offenders because the offender used sophisticated means to execute or conceal the offense.
  - 11.9% of offenders for using an unauthorized means of identification.
  - 10.8% of offenders for having a leadership or supervisory role in the offense.
  - 15.6% of offenders for abusing a public position of trust or using a special
  - 3.6% of offenders for obstructing or impeding the administration of justice.
- Sentences for §2B1.1 offenders were decreased for:
  - 6.0% of offenders because they were a minor or minimal participant in the offense.

# Number of §2B1.1 Offenders



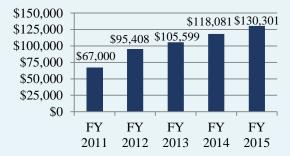
# Top Five Districts §2B1.1 Offenders FY 2015

Southern District of Florida (N=524) Middle District of Florida (N=341) Southern District of New York

(N=316)
Central District of California
(N=264)

Northern District of Illinois (N=199)

## Median Loss for §2B1.1 Offenders



- <sup>1</sup> Theft, property destruction, and fraud offenses include cases with complete guideline application information in which the offender was sentenced under §2B1.1 (Larceny, Embezzlement, and Other Forms of Theft; Offenses Involving Stolen Property; Property Damage or Destruction; Fraud and Deceit; Forgery; Offenses Involving Altered or Counterfeit Instruments Other than Counterfeit Bearer Obligations of the United States) using a *Guidelines Manual* in effect on November 1, 2001 or later.
- <sup>2</sup> Of the 71,003 offenders sentenced in fiscal year 2015, 7,543 were excluded from this analysis due to incomplete guideline application information.



# Theft, Property Destruction, and Fraud Offenses<sup>1</sup>

### **Punishment**

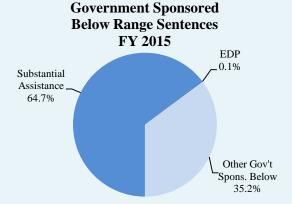
- More than two-thirds of §2B1.1 offenders were sentenced to imprisonment (69.8%).
- The average sentence length for §2B1.1 offenders was 24 months.

# **Sentences Relative to the Guideline Range**

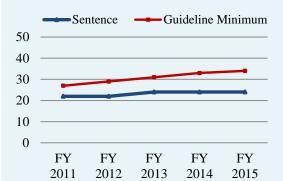
- During the past five years, the rate of within range sentences for §2B1.1 offenders has steadily decreased (from 54.4% in fiscal year 2011 to 42.4% in fiscal year 2015).
- In each of the past five years, approximately one-fifth to one-quarter of §2B1.1 offenders received a sentence below the applicable guideline range because the government sponsored the below range sentence.
  - ♦ Substantial assistance departures were granted in approximately 16 percent of §2B1.1 cases in each of the past five years.
    - ♦ These offenders received an average reduction of 61.6% in their sentence during the five year time period (which corresponds to an average reduction of 23 months).
  - Other government sponsored departures were granted in approximately five to nine percent of §2B1.1 cases in each of the past five years.
    - These offenders received an average reduction of 59.5% in their sentence during the five year time period (which corresponds to an average reduction of 18 months).
- The rate of non-government sponsored below range sentences steadily increased during the past five years (from 23.9% of §2B1.1 cases in fiscal year 2011 to 31.0% in fiscal year 2015).
  - ♦ Reductions for non-government sponsored below range sentences were smaller than in cases in which the government sponsored a below range sentence, with an average reduction of 55.1% during the five year time period (which corresponds to an average reduction of 15 months).
- Both the average sentence and the average guideline minimum for offenders sentenced under §2B1.1 have increased during the past five years.
  - ◆ The average guideline minimum increased from 27 months to 34 months during that time period;
  - ♦ The average sentence imposed increased from 22 months to 24 months during that time period.

### **Guideline Range** -Within Above Gov't Spons. Below Other Below 100.0 75.0 50.0 0.0 FY FY FY FY FY 2011 2012 2013 2014 2015

Sentence Relative to the



# Average Sentence and Average Guideline Minimum (in months)





One Columbus Circle, N.E. Suite 2-500, South Lobby Washington, DC 20002-8002 T: (202) 502-4500 F: (202) 502-4699 www.ussc.gov @theusscgov

For other Quick Facts publications, visit our website at www.ussc.gov/research/quick-facts.