

Quick Facts 止义

Robbery Offenses

Fiscal Year 2020

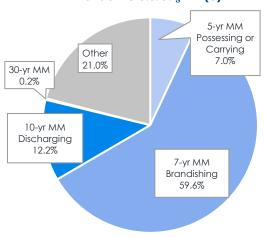
- ► IN FY 2020, 64,565 CASES WERE REPORTED TO THE U.S. SENTENCING COMMISSION.
 - ▶ 1,297 OF THESE INVOLVED ROBBERY.¹
 - ROBBERY OFFENSES HAVE DECREASED BY 18.0% SINCE FY 2016.



Median Loss for Robbery Offenses



Mandatory Minimum Penalties for Robbery Offenders Also Convicted under 18 U.S.C. § 924(c)



This document was produced and published at U.S. taxpayer expense. For more Quick Facts, visit https://www.ussc.gov/research/quick-facts.

Offenders and Offense Characteristics²

- 91.7% of robbery offenders were men.
- 58.8% were Black, 21.7% were White, 16.4% were Hispanic, and 3.1% were Other races.
- Their average age was 32 years.
- 96.7% were United States citizens.
- 26.0% had little or no prior criminal history (Criminal History Category I); 18.7% were CHC VI.
- The median loss for these offenses was \$2,245;3
 - ♦ 84.2% involved loss amounts of \$20,000 or less;
 - 0.7% involved loss amounts greater than \$500,000.
- Sentences were increased for:
 - taking the property of a financial institution or post office (40.7%);⁴
 - using or brandishing a firearm or dangerous weapon or making a threat of death (58.9%);
 - a victim sustaining a bodily injury (12.1%);
 - abducting or physically restraining a victim (22.0%);
 - ◆ carjacking (13.5%);
 - taking a firearm, destructive device, or controlled substance (8.6%);
 - a leadership or supervisory role in the offense (3.3%);
 - reckless endangerment during flight (6.9%).
- Sentences were decreased for:
 - minor or minimal participation in the offense (2.8%).
- The top six districts for robbery offenders were:
 - District of Puerto Rico (56);
 - ♦ Southern District of Texas (56);
 - Southern District of Florida (51);
 - ◆ Eastern District of Texas (40);
 - ♦ Northern District of Illinois (37);
 - Northern District of Texas (37).
- 37.7% of robbery offenders also had convictions under 18 U.S.C. § 924(c).

Punishment

- The average sentence was 106 months.
 - The average sentence was 71 months for robbery offenders without a conviction under section 924(c).
 - The average sentence was 165 months for robbery offenders with a conviction under section 924(c).
- 98.4% of robbery offenders were sentenced to prison.
- 38.6% of robbery offenders were convicted of an offense carrying a mandatory minimum penalty; of those offenders, 16.3% were relieved of that penalty.



Sentences Relative to the Guideline Range

Robbery Offenders with Section 924(c) Convictions⁵

- Among the robbery offenders with section 924(c) convictions, 57.9% were sentenced under the Guidelines Manual; of those offenders:
 - 63.7% were sentenced within the guideline range.
 - 28.1% received a substantial assistance departure.
 - ♦ Their average sentence reduction was 44.9%.
 - ♦ 7.1% received some other downward departure.
 - ♦ Their average sentence reduction was 24.8%.
- 42.1% received a variance; of those offenders:
 - ♦ 86.3% received a downward variance.
 - ♦ The average sentence reduction was 19.1%.
 - ♦ 13.7% received an upward variance.
 - ♦ The average sentence increase was 21.4%.

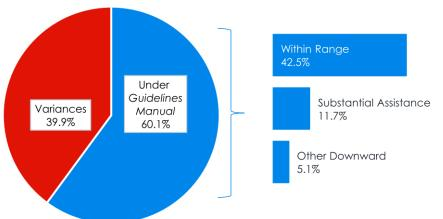
Robbery Offenders without Section 924(c) Convictions

- Among the robbery offenders without section 924(c) convictions, 61.4% were sentenced under the Guidelines Manual; of those offenders:
 - ♦ 74.8% were sentenced within the guideline range.
 - ♦ 14.6% received a substantial assistance departure.
 - ♦ Their average sentence reduction was 47.4%.
 - 9.3% received some other downward departure.
 - ♦ Their average sentence reduction was 31.0%.
- 38.6% received a variance; of those offenders:
 - 90.9% received a downward variance.
 - ♦ The average sentence reduction was 36.5%.
 - 9.1% received an upward variance.
 - ♦ The average sentence increase was 41.0%.

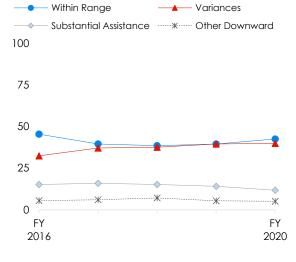
All Robbery Offenders

- The average guideline minimum remained steady and the average sentence imposed slightly decreased over the past five years.
 - ♦ The average guideline minimum decreased from 124 months in fiscal year 2016 to 121 months in fiscal year 2020.
 - ♦ The average sentence imposed decreased from 111 months in fiscal year 2016 to 106 months in fiscal year 2020.

Sentence Imposed Relative to the Guideline Range FY 2020

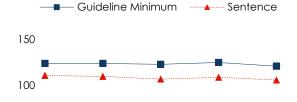


Sentence Relative to the Guideline Range (%)



Average Guideline Minimum and Average Sentence

(months)



50



- ¹ Robbery offenses include cases in which the offender was sentenced under §2B3.1 (Robbery).
- ² Cases with incomplete sentencing information were excluded from the analysis.
- ³ The Loss Table was amended effective November 1, 2015.
- ⁴ The remaining 59.3% of offenses primarily involved robberies of retail establishments or individuals engaged in interstate commerce and motor vehicles moved in interstate commerce.
- ⁵ Pursuant to 18 U.S.C. § 924(c)(1)(D)(ii), punishments under section 924(c) run consecutively to any other term of imprisonment. Consequently, the applicable guideline range for a case in which the offender was also convicted under section 924(c) is the minimum term of imprisonment required by that statute in addition to the range calculated under the guidelines for the underlying offense.