- THERE WERE 71,003 CASES REPORTED TO THE UNITED STATES SENTENCING COMMISSION IN FISCAL YEAR 2015.
- ► OF THESE CASES, 7,724 INVOLVED THEFT, PROPERTY DESTRUCTION, OR FRAUD.¹
- ▶ 6.2% OF THEFT, PROPERTY DESTRUCTION, AND FRAUD OFFENSES INVOLVED HEALTH CARE FRAUD.²



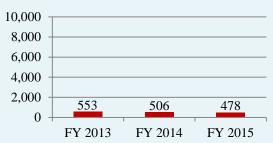
Health Care Fraud Offenses²

In fiscal year 2015, there were 478 health care fraud offenders, who accounted for 0.8%³ of all offenders sentenced under the guidelines. The number of health care fraud offenders decreased by 13.6% from fiscal years 2013 to 2015.

Offender and Offense Characteristics

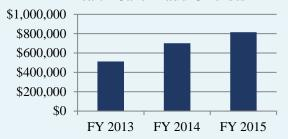
- In fiscal year 2015, more than half of health care fraud offenders were male (61.9%).
- Over one-third were White (37.7%) followed by Hispanic (29.9%), Black (20.9%), and Other Races (11.5%).
- The average age of these offenders at sentencing was 48 years.
- The majority of health care fraud offenders were United States citizens (86.0%).
- The majority of health care fraud offenders had little or no prior criminal history (89.5% of these offenders were assigned to Criminal History Category I).
- The median loss for these offenses was \$814,854.
 - 28.0% of health care fraud offenses involved loss amounts greater than \$2,500,000.⁴
 - ♦ 21.1% of health care fraud offenses involved loss amounts of \$70,000 or less.⁴
- Sentences for health care fraud offenders were increased for:
 - ♦ Conviction of a federal health care offense involving a government health care program and a loss of more than \$1 million (27.1%).
 - Use of sophisticated means to execute or conceal the offense (23.4%).
 - ♦ Leadership or supervisory role in the offense (22.0%).
 - ♦ Abusing a public position of trust or using a special skill (28.9%).
 - Obstructing or impeding the administration of justice (6.3%).
- Sentences for health care fraud offenders were decreased for:
 - ♦ Minor or minimal participation in the offense (6.3%).

Number of Health Care Fraud Offenders



Top Five Districts Health Care Fraud Offenders FY 2015 Southern District of Florida (N=87) Eastern District of Michigan (N=33) District of Puerto Rico (N=30) Central District of California (N=28) Southern District of New York (N=24)

Median Loss for Health Care Fraud Offenses



¹ Theft, property destruction, and fraud offenses include cases with complete guideline application information in which the offender was sentenced under §2B1.1 (Larceny, Embezzlement, and Other Forms of Theft; Offenses Involving Stolen Property; Property Damage or Destruction; Fraud and Deceit; Forgery; Offenses Involving Altered or Counterfeit Instruments Other than Counterfeit Bearer Obligations of the United States) using a *Guidelines Manual* in effect on November 1, 2001 or later. See www.ussc.gov/research/quick-facts for the Quick Facts on §2B1.1 offenders.

² Health care fraud includes cases where the offense conduct as described in the Presentence Report involved the defrauding of a government or private health care entity.



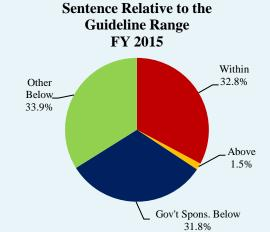
Punishment

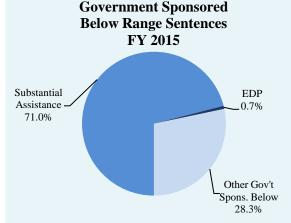
- The majority of health care fraud offenders were sentenced to imprisonment (71.1%).
- The average sentence length for health care fraud offenders was 31 months.

Sentences Relative to the Guideline Range

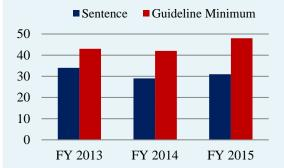
- During the past three years, the rate of within range sentences for health care fraud offenders has decreased from 43.6% in fiscal year 2013 to 32.9% in fiscal year 2015.
- In each of the past three years, approximately one-fifth to one-third of health care fraud offenders received a sentence below the applicable guideline range because the government sponsored the below range sentence.
 - Substantial assistance departures were granted in approximately 15 to 23 percent of health care fraud cases in each of the past three years.
 - ♦ These offenders received an average reduction of 62.5% in their sentence during the three year time period.
 - Other government sponsored departures were granted in approximately five to nine percent of health care fraud cases in each of the past three years.
 - ♦ These offenders received an average reduction of 65.0% in their sentence during the three year time period.
- In each of the past three years, approximately 34 percent of health care fraud offenders received a non-government sponsored below range sentence.
 - ♦ These offenders received an average reduction of 52.0% in their sentence during the three year time period.
- During the past three years, the average sentence for health care fraud offenders decreased slightly while the average guideline minimum for these offenders increased.
 - ♦ The average sentence imposed decreased from 34 months to 31 months during that time period.
 - ♦ The average guideline minimum increased from 43 months to 48 months during that time period.

Health Care Fraud Offenses











For other Quick Facts publications, visit

www.ussc.gov/research/quick-facts.

One Columbus Circle, N.E. Suite 2-500, South Lobby Washington, DC 20002-8002 T: (202) 502-4500 F: (202) 502-4699 www.ussc.gov @theusscgov

³ Of the 71,003 offenders sentenced in fiscal year 2015, 7,543 were excluded from this analysis due to incomplete guideline application information.