

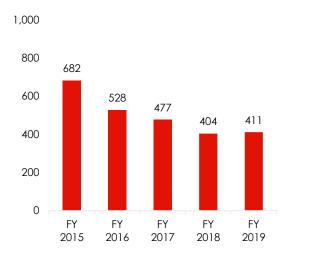
Quick Facts 🔤 🖍

— Government Benefits Fraud Offenses —

Fiscal Year 2019

- ► IN FY 2019, 76,538 CASES WERE REPORTED TO THE U.S. SENTENCING COMMISSION.
- 5,707 OF THESE INVOLVED THEFT, PROPERTY DESTRUCTION, AND FRAUD.
 - 7.3% OF THEFT, PROPERTY DESTRUCTION, AND FRAUD OFFENSES INVOLVED GOVERNMENT BENEFITS FRAUD.^{1, 2, 3}
 - GOVERNMENT BENEFITS FRAUD HAS DECREASED BY 39.7% SINCE FY 2015.

Number of Government Benefits Fraud Offenders



Median Loss for Government Benefits Fraud Offenses



For more Quick Facts, visit https://www.ussc.gov/research/quick-facts.

Offender and Offense Characteristics

- 62.8% of government benefits fraud offenders were men.
- 41.5% were White, 30.2% were Hispanic, 22.6% were Black, and 5.7% were Other races.
- Their average age was 47 years.
- 73.3% were United States citizens.
- 76.2% had little or no prior criminal history (Criminal History Category I).
- The median loss for these offenses was \$48,006.4
 - 19.3% involved loss amounts of \$0.
 - 17.5% involved loss amounts greater than \$250,000.
- Sentences were increased for:
 - the number of victims or the extent of harm to victims (5.6%);
 - using sophisticated means to execute or conceal the offense (1.9%);⁵
 - using an unauthorized means of identification (18.2%);
 - fraud or theft in connection with a major disaster or emergency (3.9%);
 - leadership or supervisory role in the offense (5.1%);
 - abusing a public position of trust or using a special skill (6.1%);
 - obstructing or impeding the administration of justice (2.4%).
- Sentences were decreased for:
 - minor or minimal participation in the offense (2.2%).
- The top five districts for government benefits fraud offenders were:
 - District of Massachusetts (32);
 - Middle District of Florida (21);
 - District of Nebraska (19);
 - Western District of Michigan (18);
 - District of South Carolina (15).

Punishment

- The average sentence length for government benefits fraud offenders was 10 months.
- 62.0% were sentenced to prison.
- 6.6% were convicted of an offense carrying a mandatory minimum penalty; of those offenders, 3.7% were relieved of that penalty.

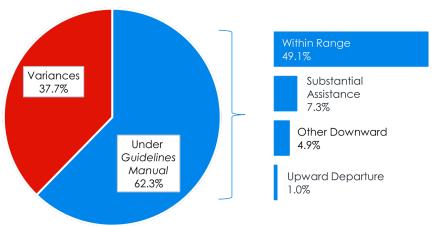


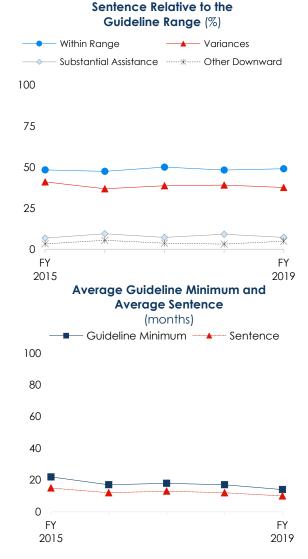
www.ussc.gov pubaffairs@ussc.gov @theusscgov

Government Benefits Fraud Offenses —

Sentences Relative to the Guideline Range

- Of the 62.3% of government benefits fraud offenders sentenced under the Guidelines Manual:
 - 78.9% were sentenced within the guideline range.
 - 11.7% received a substantial assistance departure. \diamond Their average sentence reduction was 67.3%.
 - 7.8% received some other downward departure. Their average sentence reduction was 73.8%. \Diamond
- 37.7% received a variance; of those offenders:
 - 93.5% received a downward variance. Their average sentence reduction was 69.0%. \Diamond
 - 6.5% received an upward variance.
- The average guideline minimum and average sentence imposed decreased over the past five years.
 - The average guideline minimum decreased from 22 months in fiscal ٠ year 2015 to 14 months in fiscal year 2019.
 - The average sentence imposed decreased from 15 months in fiscal year 2015 to 10 months in fiscal year 2019.





Cases with incomplete sentencing information were excluded from the analysis.

2 Theft, property destruction, and fraud offenses include cases with complete guideline application information in which the offender was sentenced under §2B1.1 (Larceny, Embezzlement, and Other Forms of Theft; Offenses Involving Stolen Property; Property Damage or Destruction; Fraud and Deceit; Forgery; Offenses Involving Altered or Counterfeit Instruments Other than Counterfeit Bearer Obligations of the United States) using a Guidelines Manual in effect on November 1. 2001 or later. See www.ussc.gov/research/quick-facts for the Quick Facts on §2B1.1 offenders.

3 Government benefits fraud includes cases where the offense conduct as described in the Presentence Report involved a false claim to the federal or state advernment involving assistance programs from federal agencies.

The Loss Table and Victims Table were amended effective November 1, 2015.

The Sophisticated Means adjustment was amended effective November 1, 2015.

Sentence Imposed Relative to the Guideline Range FY 2019