- THERE WERE 66,873 CASES REPORTED TO THE UNITED STATES SENTENCING COMMISSION IN FISCAL YEAR 2017.
- ► OF THESE CASES, 8,112 INVOLVED FEMALE OFFENDERS.
- ► FEMALE OFFENDERS ACCOUNTED FOR 13.1% OF OFFENDERS IN FISCAL YEAR 2017.

Quick Facts

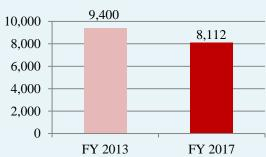
Women in the Federal Offender Population

Females make up a small percentage of federal offenders. The proportion of federal offenders who were women decreased slightly from 13.3% in fiscal year 2013 to 13.1% in fiscal year 2017.

Offender and Offense Characteristics¹

- In fiscal year 2017, nearly three quarters of all female offenders were sentenced for drug trafficking (37.2%), fraud (20.4%), or immigration (15.3%) offenses.
- In only one offense, embezzlement, were female offenders in the majority (52.7%).
- More than one-third were Hispanic (39.9%) followed by White (32.7%), Black (21.0%), and Other Races (6.5%).
 - ◆ The largest racial group of female *drug trafficking offenders* was Hispanic (43.9%) followed by White (35.5%), Black (14.8%), and Other Races (5.7%).
 - The largest racial group of female *fraud offenders* was Black (37.8%), followed by White (37.4%), Hispanic (19.6%), and Other Races (5.2%).
 - ♦ Most female *immigration offenders* were Hispanic (88.2%), followed by White (6.5%), Other Races (3.1%), and Black (2.2%).
- The average age of these offenders at sentencing was 37 years.
- The majority of female offenders were United States citizens (81.7%).
- More than two-thirds of female offenders (68.0%) had little or no prior criminal history (*i.e.*, assigned to Criminal History Category I). The proportion of female offenders in other Criminal History Categories was as follows:
 - ♦ 11.1% of these offenders were in Category II;
 - ♦ 10.5% were in Category III;
 - ♦ 4.6% were in Category IV;
 - ♦ 2.5% were in Category V; and
 - ♦ 3.3% were in Category VI.
- Districts with the highest proportion of their overall caseload comprising female offenders were:
 - District of Guam (34.5% of overall caseload);
 - ♦ District of Virgin Islands (30.3%):
 - ♦ Eastern District of Oklahoma (27.4%);
 - ♦ District of Montana (21.7%); and
 - ♦ Western District of Oklahoma (21.3%).
- Weapons were involved less frequently (6.1%) in cases involving women than in cases involving men (10.1%).

Number of Female Federal Offenders



Top Five Districts Female Federal Offenders FY 2017 Southern District of Texas

(N=739) Western District of Texas (N=731)

District of Arizona (N=507)

Southern District of California (N=433)

Southern District of Florida (N=320)

Most Common Offenses Female Federal Offenders FY 2017



In comparison, male offenders are more likely to be Hispanic (54.8%), non-citizens (43.3%), and have a more extensive criminal history (only 39.5% of male offenders were assigned to Criminal History Category D



Women in the Federal Offender Population

Punishment

- More than three-quarters (76.9%) of female offenders were sentenced to imprisonment, which is less than the rate for male offenders in fiscal year 2017 (93.8%).
 - ♦ Female *drug trafficking offenders* were often sentenced to imprisonment (88.8%), although at a lower rate than male drug trafficking offenders in fiscal year 2017 (96.9%).
 - ♦ Female *fraud offenders* were sentenced to imprisonment at a lower rate (62.3%) than were male fraud offenders (77.1%).
 - ◆ Female *immigration offenders* were sentenced to imprisonment at a lower rate (80.9%) than were male immigration offenders (96.6%).
- Female offenders were convicted of a statute carrying a mandatory minimum penalty at a lower rate (15.7%) than were male offenders (22.1%).
 - ♦ The average sentence length for females convicted of a statute carrying a mandatory minimum penalty was 75 months.
 - The average sentence length for females not convicted of a statute carrying a mandatory minimum penalty was 19 months.

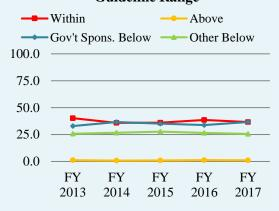
Sentences Relative to the Guideline Range

- For each of the past five years, female offenders were sentenced within the guideline range in less than half of all cases (40.2% in fiscal year 2013 and 36.6% in fiscal year 2017), compared to 49.8% and 49.2% for male offenders.
- The rate of government sponsored below range sentences increased from 32.9% in fiscal year 2013 to 36.6% in fiscal year 2017, compared to 28.7% and 27.3% for male offenders.
 - Substantial assistance departures were granted in 18.4% of cases involving female offenders in fiscal year 2017. This represents 50.2% of all government sponsored below range sentences for female offenders.
 - ◆ Early Disposition Program (EDP) departures² were granted in 8.6% of cases involving female offenders.
 - Other government sponsored below range sentences were granted in 9.7% of cases involving female offenders.
- The percentage of female offenders who received a non-government sponsored below range sentence remained relatively stable over the last five years (from 25.8% of cases in fiscal year 2013 to 25.6% in fiscal year 2017), compared to 19.2% and 20.4% for male offenders.
- The average guideline minimum for female offenders has increased over the last five years from 41 months in fiscal year 2013 to 44 months in fiscal year 2017.
- The average sentence imposed slightly increased over the last five years, from 27 months in fiscal year 2013 to 28 months in fiscal year 2017.

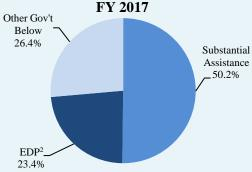
² "Early Disposition Program (or EDP) departures" are departures where the government sought a sentence below the guideline range because the defendant participated in the government's Early Disposition Program, through which cases are resolved in an expedited manner. See USSG §5K3.1.

For other Quick Facts publications, visit our website at www.ussc.gov/Quick_Facts.

Sentence Relative to the Guideline Range

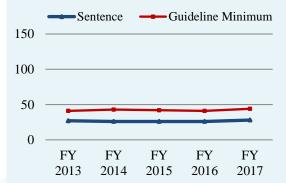


Government Sponsored Below Range Sentences



Average Sentence and Average Guideline Minimum

(in months)





One Columbus Circle, N.E. Suite 2-500, South Lobby Washington, DC 20002-8002 T: (202) 502-4500 F: (202) 502-4699 www.ussc.gov