

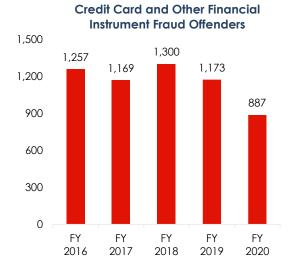
# Quick Facts 🛯 🖄

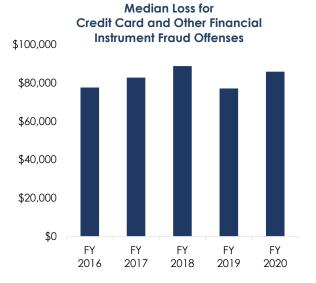
Credit Card & Other Financial Instrument Fraud Offenses —

# Fiscal Year 2020

- IN FY 2020, 64,565 CASES WERE REPORTED TO THE U.S. SENTENCING COMMISSION.
- ► 4,356 OF THESE INVOLVED THEFT, PROPERTY DESTRUCTION, AND FRAUD.
  - 20.6% OF THEFT, PROPERTY DESTRUCTION, AND FRAUD OFFENSES INVOLVED CREDIT CARD AND OTHER FINANCIAL INSTRUMENT FRAUD.<sup>1,2,3</sup>
    - CREDIT CARD AND OTHER FINANCIAL INSTRUMENT FRAUD HAS DECREASED BY 29.4% SINCE FY 2016.

Number of





This document was produced and published at U.S. taxpayer expense. For more Quick Facts, visit https://www.ussc.gov/research/quick-facts.

# **Offender and Offense Characteristics**

- 76.0% of credit card and other financial instrument offenders were men.
- 40.2% were Black, 33.1% were White, 22.3% were Hispanic, and 4.4% were Other races.
- Their average age was 37 years.
- 76.8% were United States citizens.
- 48.8% had little or no prior criminal history (Criminal History Category I).
  - The median loss for these offenses was \$85,793;4
  - 15.9% involved loss amounts of \$15,000 or less;
  - 16.2% involved loss amounts greater than \$550,000.
- Sentences were increased for:
  - the number of victims or the extent of harm to victims (50.7%);<sup>5</sup>
  - using sophisticated means to execute or conceal the offense (15.0%);
  - using an unauthorized means of identification (43.9%);
  - deriving more than \$1 million in gross receipts from or substantially jeopardizing the safety and soundness of a financial institution (2.3%);
  - a leadership or supervisory role in the offense (9.9%);
  - abusing a public position of trust or using a special skill (2.8%);
  - obstructing or impeding the administration of justice (3.0%).
- Sentences were decreased for:
  - minor or minimal participation in the offense (4.9%).
- The top five districts for credit card and other financial instrument fraud offenders were:
  - Southern District of Florida (78);
  - Central District of California (77);
  - Southern District of New York (42);
  - District of New Jersey (37);
  - Eastern District of Pennsylvania (32).

## Punishment

- The average sentence for credit card and other financial instrument fraud offenders was 26 months.
- 91.0% were sentenced to prison.
- 28.0% were convicted of an offense carrying a mandatory minimum penalty; of those offenders, 16.5% were relieved of that penalty.

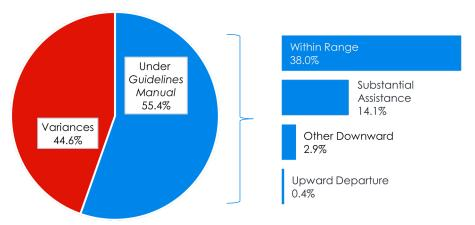


www.ussc.gov pubaffairs@ussc.gov @theusscgov

# Credit Card & Other Financial Instrument Fraud Offenses —

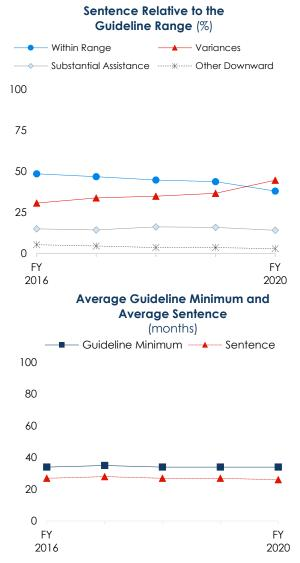
### Sentences Relative to the Guideline Range

- Of the 55.4% of credit card and other financial instrument fraud offenders sentenced under the *Guidelines Manual*:
  - 68.6% were sentenced within the guideline range.
  - 25.5% received a substantial assistance departure.
    Their average sentence reduction was 58.9%.
  - 5.3% received some other downward departure.
    Their average sentence reduction was 49.2%.
- 44.6% received a variance; of those offenders:
  - 93.9% received a downward variance.
    Their average sentence reduction was 47.8%.
  - 6.1% received an upward variance.
    Their average sentence increase was 40.8%.
- The average guideline minimum and the average sentence imposed remained steady over the past five years.
  - The average guideline minimum was 34 months in fiscal year 2016 and in fiscal year 2020.
  - The average sentence imposed decreased from 27 months in fiscal year 2016 to 26 months in fiscal year 2020.



Sentence Imposed Relative to the Guideline Range FY 2020

SOURCE: United States Sentencing Commission, FY 2016 through FY 2020 Fraud Team Datafiles, USSCFTFY16-USSCFTFY20.



<sup>1</sup> Cases with incomplete sentencing information were excluded from the analysis.

2 Theft, property destruction, and fraud offenses include cases with complete guideline application information in which the offender was sentenced under §2B1.1 (Larceny, Embezzlement, and Other Forms of Theft; Offenses Involving Stolen Property; Property Damage or Destruction; Fraud and Deceit; Forgery; Offenses Involving Altered or Counterfeit Instruments Other than Counterfeit Bearer Obligations of the United States) using a Guidelines Manual in effect on November 2001 1. or later. See www.ussc.gov/research/quick-facts for the Quick Facts on §2B1.1 offenders.

<sup>3</sup> Credit card and other financial instrument fraud includes cases where the offense conduct as described in the Presentence Report involved fraudulent activity involving credit cards, debit cards, checks, bank accounts, or nonmortgage loans. Prior to fiscal year 2020, credit card fraud was a stand-alone category. Beginning in FY2020, credit card fraud is combined with other offenses involving financial instruments, resulting in a larger category of offenses. Therefore, previous Quick Facts for credit card offenses are not comparable to the category of offenses reported in this publication.

<sup>4</sup> The Loss Table was amended effective November 1, 2001 and November 1, 2015.

<sup>5</sup> The Victims Table and Sophisticated Means adjustment were amended effective November 1, 2015.