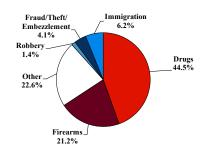
District at a Glance Western District of Wisconsin

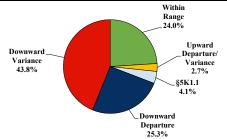
Fiscal Year 2023



Type of Crime

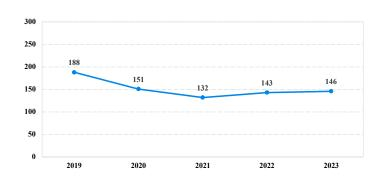


Sentence Imposed Relative to the Guideline Range

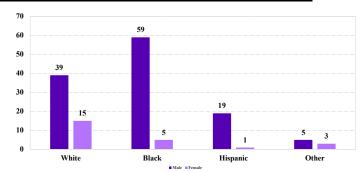


SENTENCING INFORMATION BY TYPE OF CRIME

Number of Sentenced Individuals Over Time

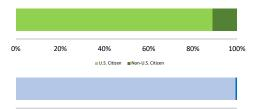


Race and Gender



Citizenship, Guilty Pleas, and Trials

09



%	20%	40%		60%	80%	100%	

			Drug Trafficking	Firearms	Fraud/Theft /Embezzle	FICS IIId		Money	
	TOTAL	Immigration				Robbery	Child Porn	Laundering	All Other
	146	9	65	31	6	2	3	5	25
Mean Sentence (months)	63	13	82	35	10		80	88	66
Median Sentence (months)	54	10	72	30	0		60	97	24
IMPRISONMENT									
Total Receiving Imprisonment	133	9	62	28	2	2	3	5	22
Prison Only	132	9	62	28	2	2	3	5	21
Up to 12 Months	12	5	1	1	0	0	0	1	4
13 to 60 Months	62	4	20	23	2	0	2	1	10
61 to 120 Months	38	0	28	4	0	1	1	2	2
Over 120 Months	20	0	13	0	0	1	0	1	5
Prison and Alternatives	1	0	0	0	0	0	0	0	1
PROBATION									
Total Receiving Probation	13	0	3	3	4	0	0	0	3
Probation Only	13	0	3	3	4	0	0	0	3
Probation and Alternatives	0	0	0	0	0	0	0	0	0
FINE ONLY	0	0	0	0	0	0	0	0	0

Cases with indeterminable sentence terms are excluded from the calculation of the Mean Sentence or Median Sentence category. Sentences greater than 470 months and probation were included in the sentence average computations as 470 months and zero months, respectively. Cases in the Total Receiving Imprisonment, Total Receiving Probation, and Fine Only categories total 100 percent of all cases. Cases missing information required for a specific analysis were excluded from that analysis. Descriptions of variables used in this analysis are provided in Appendix A.

SOURCE: U.S. Sentencing Commission, 2019 - 2023 Datafiles, USSCFY19 - USSCFY23.