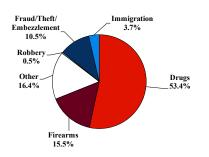
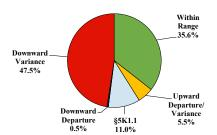
District at a Glance Western District of Arkansas Fiscal Year 2022

Type of Crime

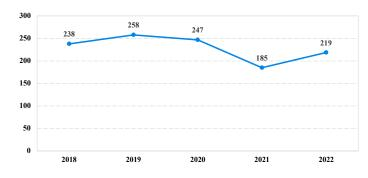


Sentence Imposed Relative to the Guideline Range

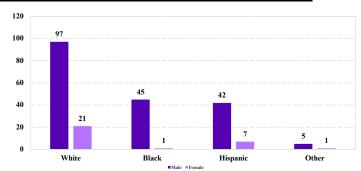


SENTENCING INFORMATION BY TYPE OF CRIME

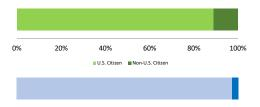
Number of Federal Offenders Over Time



Race and Gender



Citizenship, Guilty Pleas, and Trials



0%	20% 40%		60%	80%	100%				
Dia Trial									

	TOTAL	Immigration	Drug Trafficking	Firearms	Fraud/Theft /Embezzle	Piea Triai		Money	
						Robbery	Child Porn	Laundering	All Other
	219	8	117	34	23	1	7	6	23
Mean Sentence (months)	97	30	120	68	15		108	120	112
Median Sentence (months)	74	30	100	62	12		97	88	33
IMPRISONMENT									
Total Receiving Imprisonment	206	8	117	34	15	1	7	5	19
Prison Only	203	8	116	34	13	1	7	5	19
Up to 12 Months	6	2	0	2	2	0	0	0	0
13 to 60 Months	70	6	24	15	11	0	1	0	13
61 to 120 Months	71	0	50	15	0	0	3	3	0
Over 120 Months	56	0	42	2	0	1	3	2	6
Prison and Alternatives	3	0	1	0	2	0	0	0	0
PROBATION									
Total Receiving Probation	13	0	0	0	8	0	0	1	4
Probation Only	7	0	0	0	5	0	0	0	2
Probation and Alternatives	6	0	0	0	3	0	0	1	2
FINE ONLY	0	0	0	0	0	0	0	0	0

Cases with indeterminable sentence terms are excluded from the calculation of the Mean Sentence or Median Sentence category. Sentences greater than 470 months and probation were included in the sentence average computations as 470 months and zero months, respectively. Cases in the Total Receiving Imprisonment, Total Receiving Probation, and Fine Only categories total 100 percent of all cases. Cases missing information required for a specific analysis were excluded from that analysis. Descriptions of variables used in this analysis are provided in Appendix A.

SOURCE: U.S. Sentencing Commission, 2018 - 2022 Datafiles, USSCFY18 - USSCFY22.