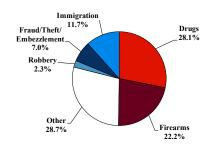
# **District at a Glance** District of Wyoming

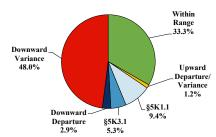
## Fiscal Year 2021



#### **Type of Crime**

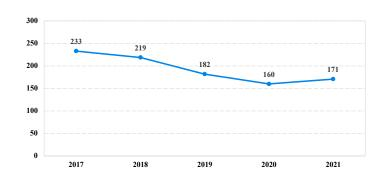


#### Sentence Imposed Relative to the Guideline Range

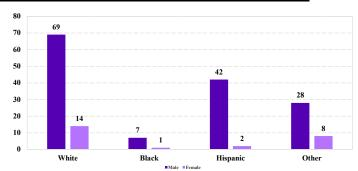


#### SENTENCING INFORMATION BY TYPE OF CRIME

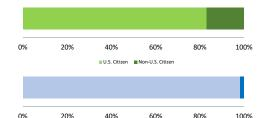
### Number of Federal Offenders Over Time



#### **Race and Gender**



#### Citizenship, Guilty Pleas, and Trials



			Drug		Fraud/Theft	Plea Trial		Money	
	TOTAL	Immigration	Trafficking	Firearms	/Embezzle	Robbery	Child Porn	Laundering	All Other
	171	20	48	38	12	4	5	2	42
Mean Sentence (months)	76	5	102	42	15	101	120		123
Median Sentence (months)	38	3	95	36	13	96	120		38
IMPRISONMENT									
<b>Total Receiving Imprisonment</b>	168	20	48	37	11	4	5	2	41
Prison Only	165	20	46	37	10	4	5	2	41
Up to 12 Months	25	18	2	0	4	0	0	0	1
13 to 60 Months	74	2	11	29	6	1	0	2	23
61 to 120 Months	31	0	16	8	0	2	4	0	1
Over 120 Months	35	0	17	0	0	1	1	0	16
Prison and Alternatives	3	0	2	0	1	0	0	0	0
PROBATION									
<b>Total Receiving Probation</b>	3	0	0	1	1	0	0	0	1
Probation Only	3	0	0	1	1	0	0	0	1
Probation and Alternatives	0	0	0	0	0	0	0	0	0
FINE ONLY	0	0	0	0	0	0	0	0	0

Cases with indeterminable sentence terms are excluded from the calculation of the Mean Sentence or Median Sentence category. Sentences greater than 470 months and probation were included in the sentence average computations as 470 months and zero months, respectively. Cases in the Total Receiving Imprisonment, Total Receiving Probation, and Fine Only categories total 100 percent of all cases. Cases missing information required for a specific analysis were excluded from that analysis. Descriptions of variables used in this analysis are provided in Appendix A.

SOURCE: U.S. Sentencing Commission, 2017 - 2021 Datafiles, USSCFY17 - USSCFY21.