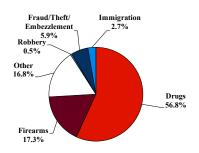
District at a Glance

Southern District of West Virginia

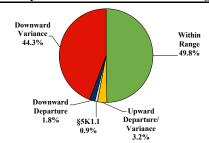
Fiscal Year 2021



Type of Crime

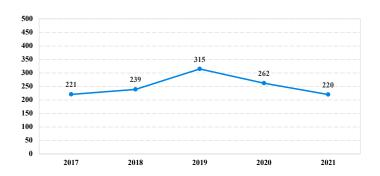


Sentence Imposed Relative to the Guideline Range

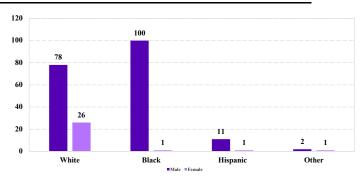


SENTENCING INFORMATION BY TYPE OF CRIME

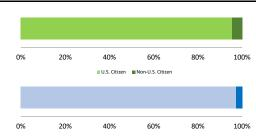
Number of Federal Offenders Over Time



Race and Gender



Citizenship, Guilty Pleas, and Trials



			Drug		Fraud/Theft	Plea Inai		Money	
_	TOTAL	Immigration	Trafficking	Firearms	/Embezzle	Robbery	Child Porn	Laundering	All Other
	220	6	123	38	13	1	7	1	31
Mean Sentence (months)	65	3	73	52	21		132		59
Median Sentence (months)	46	2	60	37	12		90		12
IMPRISONMENT									
Total Receiving Imprisonment	204	6	115	37	9	1	7	1	28
Prison Only	200	6	113	37	8	1	7	1	27
Up to 12 Months	22	6	3	0	1	0	0	0	12
13 to 60 Months	94	0	53	28	6	0	1	0	6
61 to 120 Months	51	0	37	7	1	0	3	0	3
Over 120 Months	33	0	20	2	0	1	3	1	6
Prison and Alternatives	4	0	2	0	1	0	0	0	1
PROBATION									
Total Receiving Probation	16	0	8	1	4	0	0	0	3
Probation Only	10	0	5	1	1	0	0	0	3
Probation and Alternatives	6	0	3	0	3	0	0	0	0
FINE ONLY	0	0	0	0	0	0	0	0	0

Cases with indeterminable sentence terms are excluded from the calculation of the Mean Sentence or Median Sentence category. Sentences greater than 470 months and probation were included in the sentence average computations as 470 months and zero months, respectively. Cases in the Total Receiving Imprisonment, Total Receiving Probation, and Fine Only categories total 100 percent of all cases. Cases missing information required for a specific analysis were excluded from that analysis. Descriptions of variables used in this analysis are provided in Appendix A.