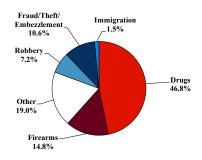
# District at a Glance

## **Eastern District of Wisconsin**

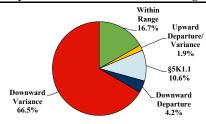
### Fiscal Year 2021



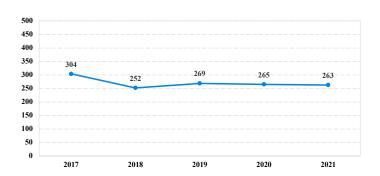
Type of Crime



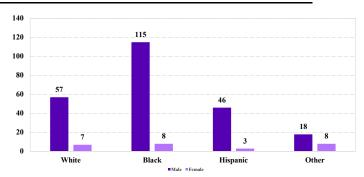
#### Sentence Imposed Relative to the Guideline Range



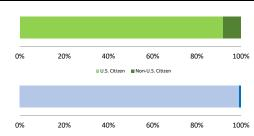
#### **Number of Federal Offenders Over Time**



#### Race and Gender



#### Citizenship, Guilty Pleas, and Trials



#### SENTENCING INFORMATION BY TYPE OF CRIME

	.,	. 01 0141.12	Drug		Fraud/Theft	■Plea ■ Trial		Money	
_	TOTAL 263	Immigration 4		Firearms 39	/Embezzle 28	Robbery 19	Child Porn 12	Laundering 3	All Other
Mean Sentence (months)	49	3	53	26	13	93	69	5	69
Median Sentence (months)	24	2	50	12	6	90	60	0	24
IMPRISONMENT									
<b>Total Receiving Imprisonment</b>	228	4	111	29	17	19	12	2	34
Prison Only	218	4	106	27	15	18	12	2	34
Up to 12 Months	55	4	25	8	5	0	0	1	12
13 to 60 Months	83	0	32	16	9	5	10	1	10
61 to 120 Months	57	0	43	1	1	8	1	0	3
Over 120 Months	23	0	6	2	0	5	1	0	9
Prison and Alternatives	10	0	5	2	2	1	0	0	0
PROBATION									
<b>Total Receiving Probation</b>	35	0	8	10	11	0	0	1	5
Probation Only	27	0	4	8	9	0	0	1	5
Probation and Alternatives	8	0	4	2	2	0	0	0	0
FINE ONLY	0	0	0	0	0	0	0	0	0

Cases with indeterminable sentence terms are excluded from the calculation of the Mean Sentence or Median Sentence category. Sentences greater than 470 months and probation were included in the sentence average computations as 470 months and zero months, respectively. Cases in the Total Receiving Imprisonment, Total Receiving Probation, and Fine Only categories total 100 percent of all cases. Cases missing information required for a specific analysis were excluded from that analysis. Descriptions of variables used in this analysis are provided in Appendix A.