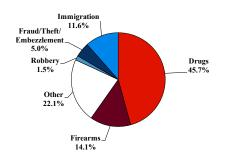
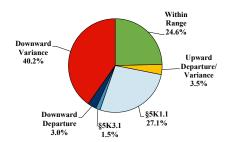
# **District at a Glance** Eastern District of Washington Fiscal Year 2021



## **Type of Crime**



## Sentence Imposed Relative to the Guideline Range

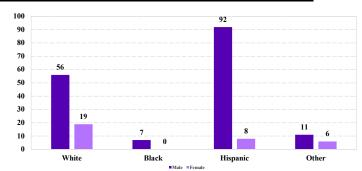


### SENTENCING INFORMATION BY TYPE OF CRIME

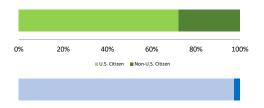
## Number of Federal Offenders Over Time



#### **Race and Gender**



#### Citizenship, Guilty Pleas, and Trials



0%	20% 40%		60%	80%	100%
		- Plon - T	rial		

			Drug		Fraud/Theft			Money	
	TOTAL 199	Immigration 23	Trafficking 90	Firearms 28	/Embezzle 10	Robbery 3	Child Porn 4	Laundering 1	All Other 40
Mean Sentence (months)	56	5	62	35	49	79	49		80
Median Sentence (months)	30	2	56	26	5	84	60		21
IMPRISONMENT									
<b>Total Receiving Imprisonment</b>	188	23	87	27	9	3	4	1	34
Prison Only	176	23	82	24	9	3	2	1	32
Up to 12 Months	53	21	12	7	6	0	0	0	7
13 to 60 Months	65	2	32	13	1	0	2	0	15
61 to 120 Months	37	0	28	3	1	3	0	0	2
Over 120 Months	21	0	10	1	1	0	0	1	8
Prison and Alternatives	12	0	5	3	0	0	2	0	2
PROBATION									
<b>Total Receiving Probation</b>	11	0	3	1	1	0	0	0	6
Probation Only	10	0	3	1	1	0	0	0	5
Probation and Alternatives	1	0	0	0	0	0	0	0	1
FINE ONLY	0	0	0	0	0	0	0	0	0

Cases with indeterminable sentence terms are excluded from the calculation of the Mean Sentence or Median Sentence category. Sentences greater than 470 months and probation were included in the sentence average computations as 470 months and zero months, respectively. Cases in the Total Receiving Imprisonment, Total Receiving Probation, and Fine Only categories total 100 percent of all cases. Cases missing information required for a specific analysis were excluded from that analysis. Descriptions of variables used in this analysis are provided in Appendix A.

SOURCE: U.S. Sentencing Commission, 2017 - 2021 Datafiles, USSCFY17 - USSCFY21.