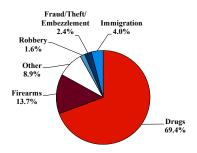
District at a Glance

District of Vermont

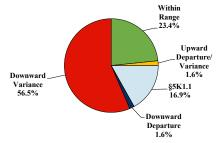
Fiscal Year 2021



Type of Crime

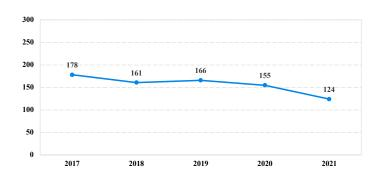


Sentence Imposed Relative to the Guideline Range

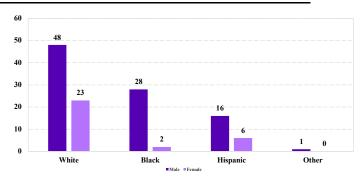


SENTENCING INFORMATION BY TYPE OF CRIME

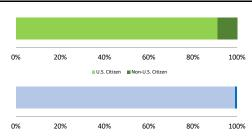
Number of Federal Offenders Over Time



Race and Gender



Citizenship, Guilty Pleas, and Trials



			Drug		Fraud/Theft	Plea Inai		Money	
	TOTAL	Immigration		Firearms	/Embezzle	Robbery	Child Porn	Laundering	All Other
	124	5	74	17	3	2	4	0	19
Mean Sentence (months)	21	10	27	5	3		50		9
Median Sentence (months)	12	0	22	0	0		47		0
IMPRISONMENT									
Total Receiving Imprisonment	113	5	70	15	2	2	4	0	15
Prison Only	111	5	69	15	2	2	4	0	14
Up to 12 Months	50	4	23	9	2	0	0	0	12
13 to 60 Months	50	1	39	6	0	1	2	0	1
61 to 120 Months	10	0	7	0	0	1	2	0	0
Over 120 Months	1	0	0	0	0	0	0	0	1
Prison and Alternatives	2	0	1	0	0	0	0	0	1
PROBATION									
Total Receiving Probation	11	0	4	2	1	0	0	0	4
Probation Only	11	0	4	2	1	0	0	0	4
Probation and Alternatives	0	0	0	0	0	0	0	0	0
FINE ONLY	0	0	0	0	0	0	0	0	0

Cases with indeterminable sentence terms are excluded from the calculation of the Mean Sentence or Median Sentence category. Sentences greater than 470 months and probation were included in the sentence average computations as 470 months and zero months, respectively. Cases in the Total Receiving Imprisonment, Total Receiving Probation, and Fine Only categories total 100 percent of all cases. Cases missing information required for a specific analysis were excluded from that analysis. Descriptions of variables used in this analysis are provided in Appendix A.