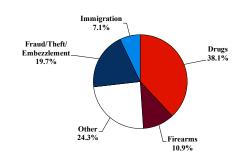
District at a Glance

Western District of Virginia

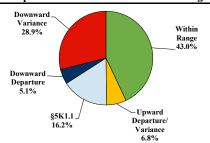
Fiscal Year 2021



Type of Crime

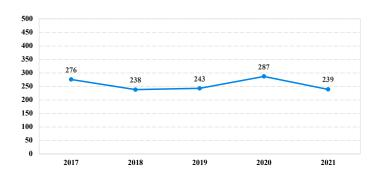


Sentence Imposed Relative to the Guideline Range

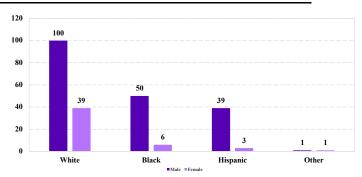


SENTENCING INFORMATION BY TYPE OF CRIME

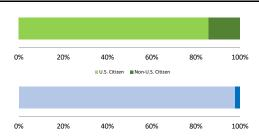
Number of Federal Offenders Over Time



Race and Gender



Citizenship, Guilty Pleas, and Trials



			Drug Trafficking	Firearms	Fraud/Theft /Embezzle	Plea Inai		Money	
_	TOTAL	Immigration				Robbery	Child Porn	Laundering	All Other
	239	17	89	26	47	0	6	1	53
Mean Sentence (months)	60	6	96	39	20		67		61
Median Sentence (months)	36	1	90	30	12		69		30
IMPRISONMENT									
Total Receiving Imprisonment	212	16	86	23	34	0	6	1	46
Prison Only	208	16	85	23	32	0	6	1	45
Up to 12 Months	33	13	3	4	6	0	0	0	7
13 to 60 Months	85	3	20	14	23	0	2	0	23
61 to 120 Months	56	0	38	4	3	0	4	1	6
Over 120 Months	34	0	24	1	0	0	0	0	9
Prison and Alternatives	4	0	1	0	2	0	0	0	1
PROBATION									
Total Receiving Probation	26	1	3	3	13	0	0	0	6
Probation Only	12	0	2	3	5	0	0	0	2
Probation and Alternatives	14	1	1	0	8	0	0	0	4
FINE ONLY	1	0	0	0	0	0	0	0	1

Cases with indeterminable sentence terms are excluded from the calculation of the Mean Sentence or Median Sentence category. Sentences greater than 470 months and probation were included in the sentence average computations as 470 months and zero months, respectively. Cases in the Total Receiving Imprisonment, Total Receiving Probation, and Fine Only categories total 100 percent of all cases. Cases missing information required for a specific analysis were excluded from that analysis. Descriptions of variables used in this analysis are provided in Appendix A.