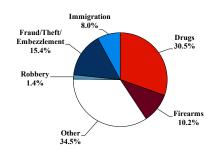
## District at a Glance

# **Eastern District of Virginia**

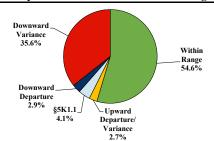
### Fiscal Year 2021



#### Type of Crime

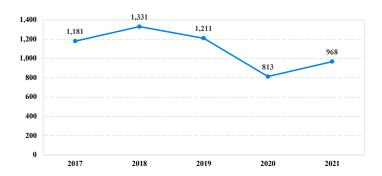


#### Sentence Imposed Relative to the Guideline Range

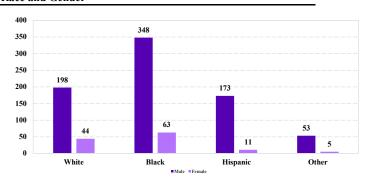


#### SENTENCING INFORMATION BY TYPE OF CRIME

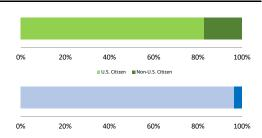
#### **Number of Federal Offenders Over Time**



#### Race and Gender



#### Citizenship, Guilty Pleas, and Trials



			Drug		Fraud/Theft	∥Plea ■ Iriai		Money	
	TOTAL	Immigration	Trafficking	Firearms	/Embezzle	Robbery	Child Porn	Laundering	All Other
	968	77	263	99	149	14	40	19	307
Mean Sentence (months)	55	6	90	54	31	191	95	99	37
Median Sentence (months)	24	2	72	41	12	158	72	60	0
IMPRISONMENT									
<b>Total Receiving Imprisonment</b>	702	75	260	90	100	14	40	15	108
Prison Only	687	75	256	87	95	14	40	15	105
Up to 12 Months	140	61	8	11	22	0	1	1	36
13 to 60 Months	260	14	98	42	53	1	16	6	30
61 to 120 Months	152	0	83	29	14	3	15	4	4
Over 120 Months	135	0	67	5	6	10	8	4	35
Prison and Alternatives	15	0	4	3	5	0	0	0	3
PROBATION									
<b>Total Receiving Probation</b>	185	2	3	8	45	0	0	4	123
Probation Only	144	0	0	3	32	0	0	2	107
Probation and Alternatives	41	2	3	5	13	0	0	2	16
FINE ONLY	81	0	0	1	4	0	0	0	76

Cases with indeterminable sentence terms are excluded from the calculation of the Mean Sentence or Median Sentence category. Sentences greater than 470 months and probation were included in the sentence average computations as 470 months and zero months, respectively. Cases in the Total Receiving Imprisonment, Total Receiving Probation, and Fine Only categories total 100 percent of all cases. Cases missing information required for a specific analysis were excluded from that analysis. Descriptions of variables used in this analysis are provided in Appendix A.