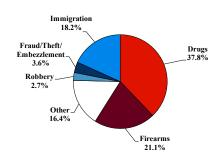
District at a Glance

District of Utah

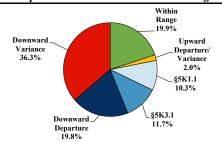
Fiscal Year 2021



Type of Crime

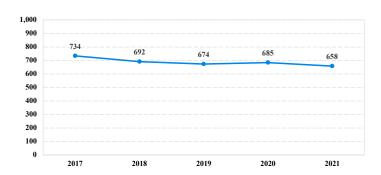


Sentence Imposed Relative to the Guideline Range

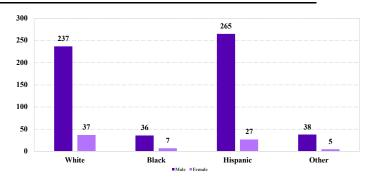


SENTENCING INFORMATION BY TYPE OF CRIME

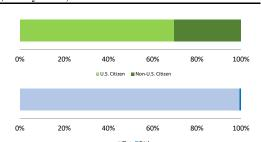
Number of Federal Offenders Over Time



Race and Gender



Citizenship, Guilty Pleas, and Trials



			Drug	Drug	Fraud/Theft	Ties and		Money	
_	TOTAL	Immigration	Trafficking	Firearms	/Embezzle	Robbery	Child Porn	Laundering	All Other
	658	120	244	139	24	18	20	27	66
Mean Sentence (months)	36	10	53	24	22	40	67	57	36
Median Sentence (months)	24	6	48	20	21	46	60	36	11
IMPRISONMENT									
Total Receiving Imprisonment	582	103	236	120	16	15	19	21	52
Prison Only	577	103	232	119	16	15	19	21	52
Up to 12 Months	124	59	21	21	1	0	1	2	19
13 to 60 Months	333	44	131	92	14	12	8	13	19
61 to 120 Months	106	0	74	6	1	3	8	5	9
Over 120 Months	14	0	6	0	0	0	2	1	5
Prison and Alternatives	5	0	4	1	0	0	0	0	0
PROBATION									
Total Receiving Probation	73	17	8	19	8	3	1	6	11
Probation Only	72	17	8	19	7	3	1	6	11
Probation and Alternatives	1	0	0	0	1	0	0	0	0
FINE ONLY	3	0	0	0	0	0	0	0	3

Cases with indeterminable sentence terms are excluded from the calculation of the Mean Sentence or Median Sentence category. Sentences greater than 470 months and probation were included in the sentence average computations as 470 months and zero months, respectively. Cases in the Total Receiving Imprisonment, Total Receiving Probation, and Fine Only categories total 100 percent of all cases. Cases missing information required for a specific analysis were excluded from that analysis. Descriptions of variables used in this analysis are provided in Appendix A.