District at a Glance

Western District of Texas

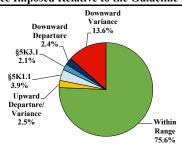
Fiscal Year 2021



Type of Crime

Drugs 19.8% Firearms 5.4% Other 5.5% Robbery 0.2% Fraud/Theft/ Embezzlement 3.3%

Sentence Imposed Relative to the Guideline Range

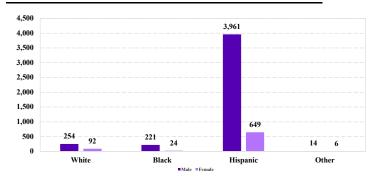


SENTENCING INFORMATION BY TYPE OF CRIME

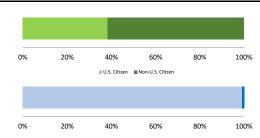
Number of Federal Offenders Over Time



Race and Gender



Citizenship, Guilty Pleas, and Trials



			Drug		Fraud/Theft	■Plea ■Trial		Money	
_	TOTAL	Immigration	Trafficking	Firearms	/Embezzle	Robbery	Child Porn	Laundering	All Other
	5,243	3,454	1,026	283	171	13	32	28	236
Mean Sentence (months)	31	15	78	42	12	128	95	35	36
Median Sentence (months)	15	12	60	33	4	108	65	14	7
IMPRISONMENT									
Total Receiving Imprisonment	4,868	3,226	984	265	134	11	30	21	197
Prison Only	4,723	3,173	909	263	131	11	28	17	191
Up to 12 Months	1,751	1,485	47	16	99	1	1	5	97
13 to 60 Months	2,365	1,636	422	193	26	0	12	8	68
61 to 120 Months	388	50	262	51	1	4	7	2	11
Over 120 Months	219	2	178	3	5	6	8	2	15
Prison and Alternatives	145	53	75	2	3	0	2	4	6
PROBATION									
Total Receiving Probation	370	227	42	18	35	2	2	7	37
Probation Only	287	176	21	16	30	2	1	5	36
Probation and Alternatives	83	51	21	2	5	0	1	2	1
FINE ONLY	5	1	0	0	2	0	0	0	2

Cases with indeterminable sentence terms are excluded from the calculation of the Mean Sentence or Median Sentence category. Sentences greater than 470 months and probation were included in the sentence average computations as 470 months and zero months, respectively. Cases in the Total Receiving Imprisonment, Total Receiving Probation, and Fine Only categories total 100 percent of all cases. Cases missing information required for a specific analysis were excluded from that analysis. Descriptions of variables used in this analysis are provided in Appendix A.