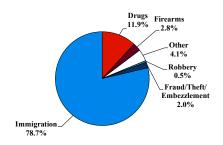
# District at a Glance

# **Southern District of Texas**

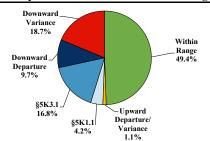
# Fiscal Year 2021



Type of Crime

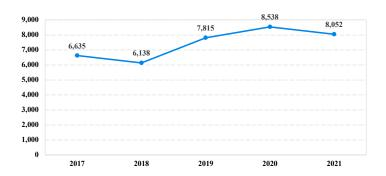


## Sentence Imposed Relative to the Guideline Range

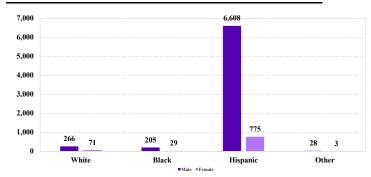


#### SENTENCING INFORMATION BY TYPE OF CRIME

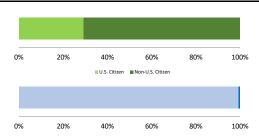
## **Number of Federal Offenders Over Time**



#### Race and Gender



## Citizenship, Guilty Pleas, and Trials



	TOTAL 8,052		Drug Trafficking 953	Firearms 224	Fraud/Theft /Embezzle	■Plea ■Trial		Money	
		Immigration 6,337				Robbery 43	Child Porn 40	Laundering 83	All Other 207
Mean Sentence (months)	23	14	68	35	21	133	129	38	52
Median Sentence (months)	12	9	60	27	5	117	114	13	18
IMPRISONMENT									
<b>Total Receiving Imprisonment</b>	7,705	6,084	942	202	133	43	40	73	188
Prison Only	7,543	5,958	928	199	131	43	40	67	177
Up to 12 Months	3,466	3,278	40	18	67	0	0	19	44
13 to 60 Months	3,463	2,610	498	149	52	12	8	36	98
61 to 120 Months	427	66	283	30	6	10	13	5	14
Over 120 Months	187	4	107	2	6	21	19	7	21
Prison and Alternatives	162	126	14	3	2	0	0	6	11
PROBATION									
<b>Total Receiving Probation</b>	347	253	11	22	32	0	0	10	19
Probation Only	213	142	7	14	28	0	0	7	15
Probation and Alternatives	134	111	4	8	4	0	0	3	4
FINE ONLY	0	0	0	0	0	0	0	0	0

Cases with indeterminable sentence terms are excluded from the calculation of the Mean Sentence or Median Sentence category. Sentences greater than 470 months and probation were included in the sentence average computations as 470 months and zero months, respectively. Cases in the Total Receiving Imprisonment, Total Receiving Probation, and Fine Only categories total 100 percent of all cases. Cases missing information required for a specific analysis were excluded from that analysis. Descriptions of variables used in this analysis are provided in Appendix A.